Local Government Elections May 2000

Report



The address for all correspondence is

State Electoral Office 134 Fullarton Rd, ROSE PARK SA 5067 or GPO BOX 646, ADELAIDE SA 5001 AUSTRALIA

> Phone: 61 8 8401 4300 Fax: 61 8 8401 4333 Internet: www.seo.sa.gov.au

Local Government Elections May 2000

Report

To: The Honourable

The Minister for Local Government

The main purpose of this report is to provide a context for the conduct of the May 2000 local government elections (Part 1) and a consolidated record of results (Part 2). The report was written with the understanding that you have announced a formal review of the elections which will heavily involve the Local Government Association and myself. Given that, I have only slightly touched on recommendations for legislative change and believe that your review is the most appropriate forum to consider the issues raised.

A driving factor in conducting the elections was my commitment to provide a local Deputy Returning Officer for all councils and localised facilities for:

- lodgement of nominations
- reissue of ballot material
- in-person deposit of completed ballot material
- as a minimum, conducting preliminary scrutiny and count to first preference

It is also important for me to place on record my sincere appreciation for the support of your Office, the Local Government Association, councils and all electoral officials. Their commitment to fairness was of the highest order.

The commitment of Australia Post, the Council Purchasing Co-operative and the mailing houses to meeting the required timeframes also deserves special acknowledgment as does the efforts of the Crown Solicitor's Office which always responded with timely quality legal advice.

S.H. Tully

ELECTORAL COMMISSIONER

July 2000

Contents

LOCAL GOVERNMENT ELECTIONS TIMETABLE	1
Periodic Elections May 2000	1
Legislative Provisions	2
EXECUTIVE SUMMARY	3
PART 1 ELECTION CONDUCT	7
Introduction Electoral Commissioner responsibilities under the City of Adelaide Act 1998 Schedule 1 Electoral Commissioner responsibilities under the Local Government Act 1999 Electoral Commissioner responsibilities under the Local Government (Elections) Act 1999 Council responsibility Chief Executive Officer responsibility Role of the Returning Officer	9 9 9 10 10
Administrative Arrangements Integration of operations Project management Partnerships Electoral official appointments Manuals, training and circulars Staffing Systems support Innovations Contractual arrangements with major players Public Information Insurance Risk management	13 13 13 14 14 15 16 16 16 17 18
The Election Process Roll Closure Equipment and materials Candidate information Nominations Ballot-paper printing and production Profiles Mail out Reissues Return mail processing Scrutiny and count Results Close count management, recounts Complaints Supplementary elections Financial arrangements, costs and expenses City of Adelaide	19 19 20 21 21 22 23 23 24 25 25 26 26 27 27
Glossary of Electoral Terms	29
Sample Ballot Materials Ballot-papers Ballot-paper declaration envelope design	31 31 32
Council Maps Country Metropolitan	33 33 34

PART 2 SUMMARY DATA AND RESULTS	35
Table 1 - State summaries, comparisons with 1997	37
Table 2 - Location, area and Deputy Returning Officer for each council	38
Table 3 - Country elector representation	40
Table 4 - Metropolitan elector representation	41
Table 5 - Electors on roll, returned ballot packs	42
Council election listing:	44
Candidate alphabetical listing	48
Informality	56
Proportional Representation quota guide	56
Candidate summary result statistics	57
Elected candidates	57
Excluded candidates	57
Unsuccessful candidates remaining at the conclusion of the count	57
Results by position in council order	58
Mayoral	58
Area Councillor	62
Councillor at large	63
Ward Councillor	68

Local Government Elections Timetable

Periodic Elections May 2000

Several public notice dates are listed on days less than the full statutory period permitted as the Government Gazette is published on a Thursday

CLOSE OF ROLL

Thursday 10 February 2000

(3 February City of Adelaide)

Public notice inviting nominations

No later than Thursday 2 March 2000

NOMINATIONS OPEN

Thursday 9 March 2000

NOMINATIONS CLOSE

12 noon, Thursday 30 March 2000

Draw for position of names of candidates on ballot-papers

Immediately after 12 noon, Thursday 30 March 2000

Public notice of nominations received and notice in writing to candidates

No later than Thursday 13 April 2000

Mail out of ballot packs to electors

Wednesday 26 April to Tuesday 2 May 2000

Public notice of place for counting of votes

No later than Thursday 4 May 2000

POLLING DAY - CLOSE OF VOTING

12 noon, Tuesday 16 May 2000

Provisional declaration

Manual Counts - immediately after the completion of each election count Computer Counts - immediately after the count has been completed

Written advice to candidates notifying the election results

Immediately after the conclusion of the election

Public notice of election results

No later than Thursday 15 June 2000

Local Government Elections Timetable

Legislative Provisions

	Local Government (Elections) Act 1999
CLOSE OF ROLL Second Thursday in February [1st Thursday in February for City of Adelaide - City of Adelaide Act 1998 Schedule 1 s6(2)(a)]	[S 15 (7)]
Public notice inviting nominations No later than the first Thursday in March	[S 18 (a)]
NOMINATIONS OPEN No earlier than 21 days before the day nominations close	[S 19 (4)]
NOMINATIONS CLOSE 12 noon, the last Thursday in March	[S 23 (a)]
Draw for position of names of candidates on ballot-papers Immediately after close of nominations	[S 29 (2)(3)]
Public notice of nominations received and notice in writing to candidates Within 14 days of close of nominations	[S 26 (1)(2)]
Mail out of ballot packs to electors As soon as practicable after 21 days and not later than 14 days before polling day	[S 39 (1)]
Public notice of place for counting of votes No later than 7 days before polling day	[S 30 (2)]
POLLING DAY – CLOSE OF VOTING 12 noon, the first business day after the second Saturday in May	[S 5]
Provisional declaration Immediately after the count is completed	[S 48(1) (c)]
Written advice to candidates notifying election results Immediately after the conclusion of the election	[S 50 (3)(a)]
Public notice of election results Within one month of the conclusion of the election	[S 50 (3)(b)]

Date of close of polling for the next periodic elections

Monday 12 May 2003

EXECUTIVE SUMMARY

A formal assessment of the elections will be provided by a Steering Committee set up under the auspices of the Office of Local Government and the Local Government Association to which this office will provide input. While anxious not to pre-empt the terms of reference or conclusions of the Committee, this report seeks to independently record a specifically electoral perspective.

1. Administrative arrangements

The project management approach taken towards the conduct of the elections allowed a speedy response to election appraisal. Within three weeks of the polls closing a preliminary assessment was completed.

The closer working relationship between electoral administrators and councils required new understandings between the organisations at all staff levels as tight timeframes and cooperative agendas were pursued.

Councils responded positively to guidelines for election conduct determined by the Returning Officer and their feedback on service provision will be incorporated in future planning.

Contractual arrangements that provide quality services at optimum costs will continue to be negotiated.

2. Information and training

Feedback was obtained from all information and training forums organised by the Returning Officer. Satisfaction with content and presentation was high, with **all** respondents signifying satisfaction with the value of the sessions. Favourable feedback on training was also obtained from casual staff employed at the central computer processing and count centres. Areas where further resources can be allocated to the training of electoral officials have been identified and additional information on voting and uncontested elections will be added to ballot pack material. Candidate handbook information on profiles and photos will be enhanced.

3. The voters roll

The certified voters rolls supplied by councils incorporate a number of important codes and during the election period a number of adjustments were made to correct roll imperfections due to miscoding:

- · ballot packs had to be reissued for the correct entitlement;
- one instance occurred where a part of one street was incorrectly assigned to a council with a small number of electors affected;
- inappropriate duplicate entitlements were withheld from further scrutiny, the latter becoming apparent following the despatch of ballot packs.

Problems encountered during the election period were quickly identified and remedied and any consequent reissues were effected within the statutory period therefore protecting the integrity of the elections. However the office will be urging councils to address entitlement and coding anomalies and adopt uniform procedures for voters roll management.

4. Equipment and materials

The design of forms, envelopes and the content of instructional materials will be revisited to incorporate feedback.

5. Processes and procedures

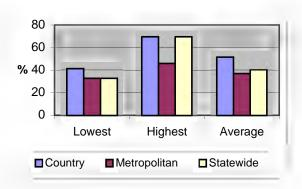
Reliance on IT support continues to grow and attention will be given to enhancing the functionality of the software to increase process efficiency. The office will be examining proofing procedures to eliminate the need to revisit materials once prepared or to reissue amended ballot-paper or profile material.

Legislative amendments could provide more ideal print times for nomination information. Despatch procedures will be tightened to allow for practicable and timely starts to the scrutiny and weight will be given to data input for all complex counts. Wherever possible, community involvement in the election process will be assured.

6. Turnout or return of ballot packs issued in contested elections

Turnout	Country	Metropolitan	Statewide
Lowest	41.08	32.71	32.71
Highest	69.44	45.83	69.44
Average	51.18	36.95	40.11

May 2000 Periodic Elections Turnout - contested elections



7. Informality

	Ballot-papers					
Position		Formal	Informal	Informality %		
Mayoral	331174 2001 0.0					
Councillor	Area	19108	507	2.58		
	At large	50966	2434	4.56		
	Ward	312305	11967	3.69		
Statewide		713553	16909	2.31		

Informality was generally higher in the councillor at large elections (4.56%) and is attributable to the larger number of vacancies and candidates contesting. These contests ranged from:

Informality	Country Metropolitan		Statewide
	%	%	%
Lowest	0.16	0.26	0.16
Highest	6.87	8.26	8.26
Average informality	2.12	2.37	2.31

The lowest country informality (0.16%) occurred in the Port Augusta Copley ward election of 1 councillor from 2 candidates while the highest (6.87%) occurred in the Barossa councillor at large election of 13 councillors from 18 candidates.

The lowest metropolitan informality (0.26%) occurred in the City of Adelaide Lord Mayoral election with 5 candidates while the highest (8.26%) occurred in the Onkaparinga Hunt ward councillor election of 2 councillors from 3 candidates.

8. Women candidates/elected members

		Female candidates elected					
		Total	Female				% of total
		positions	Candidates	Uncontested	Contested	Total	elected
Mayoral		47	22	4	9	13	28
Councillor	Area	13	2	0	1	1	8
	At large	179	65	7	41	48	27
	Ward	527	200	44	102	146	28
Total		766	289	55	153	208	27

Female candidates comprised **25% of total candidates** (289 out of 1162) resulting in **27% of the elected representatives** (208 out of 761 – 5 positions to be filled at supplementary elections). However, as a percentage elected of those standing within each gender category, female candidates achieved a 72% success rate while male candidates achieved the lower rate of 63%.

9. The proportional representation (PR) vote counting system

The new legislation provided for a universal system of voting and vote counting for all council elections. Five complaints related to the PR system of voting which, while assessed as a fair system for counting votes to fill multiple vacancies, is more complex than other counting systems and may take longer to finalise.

The office took several measures to explain the system, ensure competency in its application and minimise count times:

- hand-out sheets were prepared giving a brief overview of the system;
- the LGA website contained a short explanation of the system extracted from SEO material;
- the PR guide and the candidates manual provided both a brief overview and example(s);
- the DRO's manual provided several examples of count situations and all DROs were asked to complete
 at least one PR exercise under supervision;
- the office used approved software to data enter ballot-paper information for more complex counts, including the councillor at large positions for the City of Adelaide. In general, counts involving more than five candidates for three positions were data entered and councils conducting elections under delegated authority were invited to submit their ballot-papers in complex counts for data entry, an offer accepted in five instances. All data was verified.

The office is designing an interactive package for the Internet, which will contribute to the understanding of the different vote counting processes, including PR.

10. Matters for consideration by the Ministerial Review

There are a number of legislative issues that need to be fully assessed by the Ministerial Review. They include:

- considering the merits of a common roll closure date for all council elections;
- considering the merits of a 5.00pm close for polling;
- reducing the possibility of an election failing because of the death of a candidate after polling day;
- assessing all matters concerning the council voters roll and issues arising out of the automatic mail out to bodies corporate and groups;
- reconsidering the election timetable and in particular the merits of reducing the nomination period and increasing the period for the preparation and return of ballot material;
- reconsidering the nomination process which currently provides for the public display of nominations and encourages late nominations;
- prescribing a fixed time later in the day for the draw for position on the ballot-paper;
- considering the current requirements for candidate profiles particularly the adjudication of content and further relaxing requirements for candidate photographs;
- considering the practicality of devising one nomination form suitable for both individual candidates and those nominated on behalf of bodies corporate or groups:
- considering the practicality of developing one form of words for a single declaration for both individual electors and appointed representatives of bodies corporate and groups;
- reviewing the detail required on prescribed forms;
- providing the capacity for the Electoral Commissioner to remove unauthorised material for use as
 evidence and to have the capacity to formally caution offenders when it is not in the public interest to
 prosecute.

Part 1

Election Conduct

Introduction

The South Australian Constitution Act 1934 s64(a) guarantees the continuance of a system of local government in the State with the State Parliament determining the powers of the governing bodies. The City of Adelaide Act (CAA) 1998 Schedule 1, the Local Government Act (LGA) 1999, the Local Government (Elections) Act (LGEA) 1999 and the accompanying Regulations (Reg) increased the statutory responsibilities of the State Electoral Commissioner (the Chief Executive Officer of the State Electoral Office) vis à vis electoral services to the third level of government. Chief amongst these was the requirement to act as returning officer for all council elections.

In addition the 1998 and 1999 legislation provided for:

- postal voting, except outside the metropolitan area where allowed by the returning officer;
- the vote counting system to be proportional representation (PR);
- bodies corporate/groups of persons no longer having to nominate before roll closure a person to exercise their vote;
- the removal of the 'alderman' position (to become 'area' councillors);
- disclosure provisions for candidate campaign donations;
- removal of the provision for mayoral candidates to have previously held office as a member of council.

Electoral Commissioner responsibilities under the City of Adelaide Act 1998 Schedule 1

The Electoral Commissioner is prescribed as the returning officer for the capital city elections under the provisions of Schedule 1. Where that Act is silent, electoral arrangements under the *Local Government* (*Elections*) *Act 1999* prevail. In practice the singularity of the City of Adelaide elections lies in a voting entitlement which restricts an elector from voting in more than one capacity.

Electoral Commissioner responsibilities under the Local Government Act 1999

The Electoral Commissioner must determine the adequacy of a council's review of its composition or ward structure which all local government authorities are required to undertake at least once in every six year period [LGA ss12, 26, 33].

The Electoral Commissioner certifies the:

- provision of adequate notice and timeframe for the review;
- consideration given to the population and topography of each area or ward, representations from interested persons, resource and service use;
- reflection of community interest in proposed areas or wards;
- feasibility of communication between electors and their elected representatives;
- nature of substantial demographic changes that may occur in the foreseeable future;
- total size and composition of the council in relation to the total number of electors.

Councils choosing to retain or introduce wards are also required to ensure that each elected member represents the same number of electors, subject to the prescribed tolerances.

Electoral Commissioner responsibilities under the Local Government (Elections) Act 1999

The Electoral Commissioner:

- a) is appointed as returning officer for all council elections and council initiated polls in South Australia [LGEA ss9, 10];
- b) may appoint deputy returning officers and provide those officers with appropriate training and support [LGEA s10];

c) provides the council chief executive officer (CEO), within seven days of a roll closure date, a list of persons in the council area who are enrolled for the State House of Assembly (HA) including ward information where applicable.

The lists or rolls must be provided whenever an election or poll is to be held:

- periodic elections the 2nd Thursday in February in the election year;
- supplementary elections on a day fixed for the close of roll by the returning officer [LGEA s15].

In practice the Electoral Commissioner will supply councils with additions, deletions and changes to the HA roll on a monthly basis so that the council voters roll may be maintained as prescribed.

The Electoral Commissioner may:

- investigate any matter concerning the operation or administration of the Act, including a matter that may
 involve a breach of the Act; or
- bring proceedings for an offence against the Act [LGEA s92].

If the Electoral Commissioner decides to take action as a result of an investigation, including bringing proceedings for an offence, and it appears that a council has a material interest in the matter, the Electoral Commissioner must provide council with a written report on the matter.

Council responsibility

Council is responsible for:

- providing information, education and publicity to promote public participation in the electoral processes;
- informing potential voters about candidates standing for election;
- advising the local community about the outcome of elections and polls [LGEA s12(b)].

Chief Executive Officer responsibility

A council chief executive officer (CEO) is responsible for:

- the maintenance and certification of the voters roll which is a combination of House of Assembly electors and persons, bodies corporate or groups meeting the qualifications for enrolment;
- providing a copy of the certified roll to the deputy returning officer and to candidates who apply to the council for a copy;
- administering Part 14 of the Local Government (Elections) Act 1999, relating to candidates' campaign
 donations returns (City of Adelaide: Part 8 of the City of Adelaide Act 1998 campaign donations and
 expenditure).

The voters roll must be maintained in a form that allows updating and merging with House of Assembly enrolment information **within four weeks** of a relevant roll closure date. The CEO must certify and supply the returning officer with sufficient copies of that roll for use in the election or poll. [LGEA ss14, 15; CAA Schedule 1 cc5, 6]

The voters roll is a combined roll comprising:

- House of Assembly (State roll) electors and
- other persons, bodies corporate and groups of persons enrolled with the council for a residence or rateable property. The council supplementary roll must set out:
 - the full name of each person, body corporate or group enrolled;
 - in the case of a person the address of the person's place of residence;
 - the address of the place of residence or rateable property for which the person, body corporate or group is entitled to be enrolled;
 - any prescribed particulars (i.e. details of wards in which the elector is entitled to vote).
 - any additional address nominated by the person, body corporate or group for the service of postal voting papers.

Any person believing that their name has been omitted from the roll in error is issued a vote immediately and if an error has occurred that vote is admitted to the count.

Role of the Returning Officer

The returning officer:

- is not subject to the directives of the chief executive officer, council or council members in regard to the
 administration of an election or poll, or matters pertaining to the election or poll; is impartial and
 accountable to council (and ultimately answerable to a Court of Disputed Returns) for any errors,
 oversight, or breaches of the election provisions:
- is responsible for the management of local government elections and polls;
- may appoint electoral officers to assist in election conduct, some of whom may be council staff who are directly responsible to the returning officer;
- may delegate certain electoral responsibilities to deputy returning officers or electoral officers;
- provides information on election procedures and general matters including:
 - the method of voting and vote counting;
 - the organisation and conduct of the election;
 - the election requirements;
 - the preparation of candidate profiles which must be forwarded to electors with ballot-papers.

The returning officer will not.

- provide any advice to candidates that could be regarded as legally binding. Candidates must seek their own formal legal advice on any matters of contention.
- view, check or comment on electioneering material. It is the candidate's responsibility to ensure that
 material complies with the *Local Government (Elections) Act 1999* and any other relevant legislation and is,
 as a consequence, capable of sustaining any legal challenge.

Issue of voting material - Postal voting [LGEA s37-44]

The returning officer must, as soon as practicable after the 21st day before and no later than 14 days before polling day, issue to every elector whose name appears on the voters roll:

- a ballot-paper/s;
- a copy of each candidate's profile;
- an instruction sheet;
- a reply paid envelope;
- an opaque envelope bearing a tear off flap for a declaration by the voter to the effect that:
 - the voter is of or above the age of majority (18);
 - the ballot-paper/s contained in the envelope contains his or her vote;
 - he or she has not already voted at the election or poll in the same capacity and
 - he or she is eligible to vote if voting on behalf of a body corporate or group.

Voting records must be maintained and voting material reissued upon request if lost, spoilt or not received.

Recounts [LGEA s49)]

The returning officer may initiate a recount within 48 hours after the provisional declaration at his own instigation or at the request of an unelected candidate.

Conclusion of election process [LGEA ss50, 51]

The returning officer concludes the election process by:

- making a final declaration;
- forwarding a return to the council CEO certifying the election of candidates to vacancies;
- notifying all candidates, in writing, of the result of the election;
- giving public notice of the result of the election;
- preparing and certifying a return of ballot-paper and ballot envelope usage.

Administrative Arrangements

Integration of operations

The passage of the legislation, effective 1 January 2000, allowed practical arrangements to be put in place for the conduct of the elections:

- · the special needs of all councils had to be accommodated;
- there had to be negotiations of deputy returning officer (DRO) arrangements;
- new partnership understandings were developed.

An additional factor in the lead up to the elections was the certification by the Electoral Commissioner of 30 representation reviews by councils. This necessitated considerable adjustment to the local government identifiers on the House of Assembly electoral roll prior to the February roll close (see Part 2, Tables 3 and 4 for details of the ratio of electors to elected representatives at roll close).

Project management

In mid 1999 the potential for an increased contribution to local government service delivery became apparent and a preliminary task list was drawn up and responsibilities assigned for the key areas of training, instruction manuals, materials, candidate profiles and centralised processes. Following the passage of the legislation, a more substantial list of projects was drawn up and responsibilities were allocated on an intraagency basis. Staff of the State Electoral Office (SEO) assisted the returning officer provide training, support and advice to DROs for all 67 councils.

A driving factor in conducting the elections was the commitment to provide a local Deputy Returning Officer for all councils and localised facilities for:

- lodgement of nominations;
- reissue of ballot material;
- in-person deposit of completed ballot material;
- as a minimum, conducting preliminary scrutiny and count to first preference.

Partnerships

The Office of Local Government (OLG)

The OLG maintained close contact with the SEO during discussions and preliminary drafting of the new legislation. An officer of the OLG travelled with members of the SEO on regional visits promoting the changed voters roll provisions and outlining the complexities of roll merge and mail requirements in the runup to the elections.

The Local Government Association (LGA)

The LGA co-operated closely with the SEO and advised of its electoral campaign timing and content so that the enquiry service conducted by the SEO could identify at what point in the election cycle callers were likely to make contact. The LGA was consulted over the text for instructions and the information it had released for elections up to that date so that continuity of material was guaranteed. Election advertising and commentary was provided by the LGA including website coverage following the electronic transmission of candidate nomination data and subsequent election results.

Australian Electoral Commission and council nominated DROs

Arrangements were brokered which would permit councils wishing to avail themselves of professional electoral service providers to have DROs nominated by the Electoral Commissioner. Alternatively, councils were able to nominate their own DRO for appointment by the Commissioner to undertake the administration of their elections locally. All council nominees were approved and appointed by the Electoral Commissioner.

Given the geographical location, the size of the task and following risk management assessment, the Electoral Commissioner sought to appoint staff of the AEC to act as DROs, subject to council's view. All such requests were supported.

Guidelines and protocols for election conduct were determined by the returning officer and adopted in full by DROs. Regardless of appointment arrangement, DROs were monitored for compliance to statutory notice placement, candidate profile format and ballot-paper production. All DROs were required to supply the returning officer with nomination and candidate information.

Electoral official appointments

Deputy returning officers (DROs)

A DRO was appointed to each council to manage all aspects of the election program in accordance with best electoral practice. The Electoral Commissioner nominated and appointed 38 DROs from amongst SEO and AEC staff to administer those elections under a centralised model and approved the appointment of 29 council nominated DROs for councils confident in administering their elections on a decentralised or local basis.

DRO responsibilities included:

- · managing a specific council's election program;
- · production of public notices;
- · receiving nominations and checking entitlements;
- · receiving, checking and arranging production of profiles and photographs;
- · arranging mail out of ballot materials;
- arranging staff requirements;
- preparing for the conduct of the scrutiny and count;
- · conducting recounts where necessary;
- · conducting supplementary elections as required.

Both the SEO and AEC centralised a number of the tasks listed above, thereby realising gains through volume discounts and productivity while reducing workloads on individual DROs.

Model	DRO Agency	Country	Metro	Total
Centralised	SEO	10	9	19
	AEC	9	10	19
Local	Council	28	1	29
Total		47	20	67

Council liaison officers and electoral officers

In consultation with the councils, a member of council staff was appointed to facilitate liaison and communication between electoral and council authorities and ensure timely response to election requests and demands.

Council staff were also appointed as electoral officers to provide local community support for ballot material reissues, issue of material for omissions in error and receipt of ballot material in council offices.

Manuals, training and circulars

Manuals

Four publications were produced:

Publications Produced	No. produced
Deputy Returning Officer Manuals (2 types)	160
Guidelines for Electoral Officers	200
Guidelines for Prospective Candidates' Briefing	100
Scrutiny and Count Procedures	800

The manuals contained detailed processes and procedures to be followed during the elections. Wherever possible pro-formas for notices and letters were included to ensure a uniformity of approach to election conduct.

Approximately six months was spent on this project with considerable input from all staff to craft the finished products, including a workshop session on the DRO manuals. The office will make available a manual covering attendance voting procedures in case this option is approved for use in supplementary elections.

Training

Training was provided in three segments:

Segment	Date
Roll issues	November and December 1999
Election conduct	Early February 2000
Scrutiny and count	Late April, early May 2000

Training was tailored for the audience. The initial sessions concentrated on roll matters arising from the new legislation, roll merging and the mail out of ballot materials. The second series concentrated on the various processes required during the election period as determined by the election calendar, for example enrolment and voting entitlements, complaints and media handling, the nominations period through to post polling day procedures.

Prior to the sessions conducted during April/May, DROs were asked to complete a PR count exercise; scrutiny and count requirements were reviewed at the final training sessions with further emphasis on the conduct of a PR count.

The AEC, using the Deputy Returning Officer Manual as a guide, developed an accredited training program, involving the returning officer, and an approved model of election conduct that included the centralisation of certain functions such as the placement of statutory notices and the mail out.

Circulars

Close contact was maintained with all DROs during the election period. Eleven written circulars provided timely prompts and addressed emerging issues. It is likely that some of the material can now be incorporated in the manuals.

Staffing

Casuals who were familiar with or had demonstrated aptitude for electoral work and employed on a merit basis to contribute to the local government elections supplemented the normal SEO staff during the election period. Additional casual staffing requirements were met through a nominated service provider contracted by the SEO to recruit temporary staff.

DROs nominated by councils and appointed by the Electoral Commissioner appointed their own and/or locally sourced personnel to assist in electoral tasks.

DROs were issued with staffing guidelines for the scrutiny and count and were encouraged to appoint one electoral officer for every 700 accepted ballot-paper envelopes returned by electors.

Equal employment opportunity (EEO)

A criterion in staff selection is to ensure as far as possible equality of employment, principles, which were conveyed, to service providers.

Occupational health & safety (OH &S)

The SEO was cognisant of its duty of care to employees and to ensure that electoral facilities met the appropriate standards. One minor incident at a counting centre was reported which required post-election resolution.

Systems support

Nine systems were developed to capture and process information with development time varying from one to 38 weeks. The integrated software modules benefited from the experience derived in the 1997 government elections when inter-related functionality was first explored.

The software was developed within a common platform and additional functionality has been identified for future events.

System	Purpose
Election build	Build council election information database
Roll build	Used to build combined council voters rolls and create indexes for all fields
Enquiry	Elector search, council, candidate, election dates
Candidate data capture	Record candidate and profile information
Roll extract for mail centre	Extract elector data for each council election grouped according to
	individuals, sole owners/occupiers and group owners/occupiers.
Returns	Record return of ballot material
Reissue	Reissuing of ballot material
Data entry process	Control sheets, reports and label printing for data entry
Results	Record and report election results

The software was used to automate ballot-paper and profile production, generate nomination letters to candidates and CEOs, extract data for addressing and mail out processing, assist in the reissue of ballot packs, record and report on ballot material returns, produce control reports and stationery for data entry count centres and capture election results for reporting and dissemination.

Innovations

The elections created the opportunity to introduce a number of innovations:

- a comprehensive local government management software system was built to cater for increased services to the sector;
- software generated customised forms and letters to reduce clerical processing and broader use of barcode identifiers and scanning equipment in the issue and return of ballot material;
- 28 electric letter opening machines were purchased to assist in processing envelopes prior to scrutiny;
- 26 ballot-paper counting machines were purchased to assist in count checking;
- one large central and 18 smaller locally sited data entry centres were established using the Easycount software to input data and calculate the result for more complex counts.

All were well received and acknowledged for their assistance.

Contractual arrangements with major players

Australia Post

Arrangements were made with Australia Post to despatch ballot materials staggered over 3 days commencing Wednesday 26 April. Return mail was delivered and processed between Thursday 27 April and Tuesday 16 May.

Ballot material volumes processed by Australia Post:

	SEO	AEC	Other councils	Total
Outgoing	540k +	460k +	130k +	1,130k +
Return	200k +	180k +	70k +	450k +
Total	740k +	640k +	200k +	1,580k +

Continual liaison took place, under the stewardship of the returning officer, between SEO, AEC and Australia Post officials concerning the centralised despatch and delivery processes. Specifications were developed for the centralised despatch and pre-sorted return by council and/or ward election. The latter assisting greatly in the processing of the returned materials.

Council Purchasing Co-operative (CPC)

The CPC provides competitive tendering, contract and project administration services to member councils. The SEO provided artwork, design specifications and volumes for envelopes and forms required by all councils for the elections to the CPC who contracted the work to appropriate providers. DROs managing elections under the delegated authority ordered their supplies through the CPC. In addition, the CPC with the support and knowledge of the Electoral Commissioner assisted council nominated DROs with mailing house arrangements.

Mailing houses

Two mailing houses were selected under the SEO/AEC centralised model to prepare ballot packs ready for mail out on the basis of their proven credentials, ability to bar code envelopes, produce ward codes underneath the declaration flap and insert up to eight items all in a specified and challenging timeframe. An additional mailing house was chosen by the CPC to assist council nominated DROs with the preparation for the mail out of their ballot packs.

Public Information

Public notices

The legislation requires that roll closure, nominations, draw for position on ballot-paper, ballot pack, scrutiny, count and result details are advertised both in the *Government Gazette* and a locally available newspaper. All notices were published in a timely manner although due to the reduced publication frequency for local press wide time margins must be allowed to meet print deadlines. All notice placement was monitored and all statutory provisions relating to notices were met.

Enquiry Service

The SEO established an in-house telephone call centre featuring pre-recorded messages and call forward facilities to cater for elector enquiries. A national (cost of local call only) 1300 number was advertised on the voting instruction sheet sent out in all ballot packs and in LGA material advertising the elections. Call centre staff with access to computer based information responded to queries.

	Number
Calls received	10k +
Reissue forms despatched	369
Information on proportional representation	8
Translated material	0

Key issue areas during the mail out and return period were:

		Week		Polling Day
	1	2	3	16 May
Compulsory voting	51%	41%	47%	38%
Enrolment/ roll close	28%			
Voting entitlement		40%	39%	
Delivery of voting materials to council				58%

Uniformity of materials, processes and procedures amongst all councils will enable elector queries to be answered with greater assurance. The call centre provides an early alert of issues predominant in the community as the election period proceeds. Public domain information will be reviewed to encompass some of the major areas of enquiry.

Handouts

The office prepared a number of information sheets to supplement candidate handbooks, act as hand-out materials at councils and provide a brief explanation of the PR vote counting system:

- · local government timetables;
- · enrolment and voting entitlements;
- · candidature requirements and checklist, profiles and photos;
- ballot-paper formality;
- electoral terminology;
- a quick guide to PR;
- · scrutineers guide.

A Guide to Proportional Representation containing five examples of PR counts was also made available to every candidate attending a candidate briefing session.

Election image

Photographs of a long established council building and a crowd scene were used in various pantone colours and formats, vinyl and paper output, for training materials, handbooks and handouts. The images both integrated and distinguished the body of documentation prepared for the election. Website imagery will be developed in consultation with the LGA.

Insurance

The electoral program was disclosed to SAICORP (the South Australian Government Captive Insurance Corporation) and an appropriate premium was struck.

Risk management

Processes and procedures, which could be vulnerable, were identified and steps taken to minimise exposure to risk. Security was provided at the centralised count centre with the computerised processing centre located in a secured complex while other counts were undertaken at approved premises. Safeguards were also put in place at ballot-paper and profile production locations. Advice was given on response to media pressure, storage of ballot materials, close count management, operational back-up and problem resolution. Checking and proofing of materials for reproduction was integral to all operations. The budget was structured to enable cost recovery within parameters which included direct office costs and project management time.

The Election Process

Roll Closure

The voters roll for local government elections comprises the State House of Assembly roll and the supplementary roll of council specific entitlements. The rolls closed on 10 February (City of Adelaide 3 February) and all House of Assembly elector details were supplied to council CEOs within 7 days of roll close via e-mail or diskette. Council CEOs were required to finalise their review and provide written certification of their roll ready for public inspection and/or purchase by Thursday 9 March to coincide with the opening of nominations.

Seven information sessions were organised for metropolitan and country councils throughout November and December 1999 to discuss the new legislation on eligibility and the requirements for file layout and content for the provision of roll data. Updated postal addresses from country councils were supplied to the electoral registrars to update the rolls and considerable liaison took place with computer software consultants on behalf of councils.

However, the importance of the file layout requirements and the new automatic entitlements for bodies corporate and groups were not always fully understood. Only one third of the supplementary rolls submitted for roll building and the mail out were received by the due date. A further third were one week late and the remainder were delayed by more than a week.

	Electors on roll for May 2000 elections		
	Country	Metropolitan	Statewide
Lowest	985	5841	985
Highest	18667	111754	111754
Average	6351	45911	18160
Total	298496	918229	1216725

It became apparent that there were a number of issues relating to voting entitlements on the council certified voters roll:

- most commonly, some entitlements were granted for which none existed;
- electors forgetting a property or business interest which entitled them to a vote;
- electors on the House of Assembly roll and also the supplementary roll but with a slight difference in the spelling of the name, sometimes the same spelling ie duplicate records;
- difficulties in differentiating between Crown entities and Corporate Utilities;
- inconsistent adjudication in respect of the inclusion of entitlements for properties administered as deceased estates:
- bodies corporate and, to a lesser extent, groups experiencing difficulty in determining who could exercise
 the vote.

All council CEOs were asked 2 May 2000 to revisit their roll and to advise the returning officer of any ineligible entitlements on their roll in order to maintain the integrity of the elections by holding out of the count any returned ineligible ballot-paper envelopes.

The SEO will work with councils, rate administrators and software providers to ensure:

- improved comprehension and compliance with procedures;
- attendees for information sessions are those who would most benefit including administration staff who compile the roll;
- a reduction in major problems with duplication on the voters roll and electors who are not eligible (eg persons under 18);
- more timely data for notification of envelope printing requirements.

Whilst there are a number of roll matters that need to be considered by the Ministerial review, the Electoral Commissioner is satisfied that all issues of roll imperfections were identified early and quickly remedied. Continuous roll update may eradicate some duplication. Standardised criteria for roll compilation could also reduce difficulties for telephone staff when searching for electors on the database.

Equipment and materials

Envelopes

Declaration envelopes were delivered progressively from 13 March 2000 to the mailing houses to allow the addressing of elector details to commence. Outer reply paid and windowface envelopes were printed in Adelaide and delivered between 16 March and 6 April 2000 for the insertion of ballot materials.

For larger centrally managed elections a separate reply paid box number was allocated to each election with another return to sender box number allocated to each council. All artwork and quantities were provided by the SEO. Due to the volumes to be produced in the short timeframe, all envelopes were pre-printed with reply paid envelopes bearing a clear distinguishing mark for easy identification.

Envelopes printed	Quantity ('000)
Standard Supplies	
Declaration envelopes (individual)	1 485
Declaration envelopes (groups)	490
Omission in error envelope	29
Reply Paid envelopes	1 800
Outer window face envelopes	1 800
City of Adelaide	
Declaration envelopes (individual)	15
Declaration envelopes (groups)	10
Omission in error envelopes	11

The colour and design of declaration envelopes will be reviewed.

Forms

Regulation forms were designed throughout November and December 1999. The Council Purchasing Cooperative was advised of the quantities required, arranged quotes and the majority of forms were printed in February 2000. The voting instruction sheets were finalised late February 2000 to enable printing and folding to be completed by late March. Translation sheets were forwarded to all councils in April 2000 prior to the commencement of the mail out.

Official forms printed	Quantity
Regulation Forms 1 and 2	200 each
Nomination Form 3	10 000
Nomination Forms 4 and 5	2000 each
Forms 6, 7, 8	200 each
Forms 9, 13	5000 each
Voting instructions	1 475 000
Voting instructions (City of Adelaide)	25 000
Translation sheets	100 sets
Scrutineer and polling official cards,	5000 each
scrutineer authority forms	
Request for reissue forms	5000

Consideration will be given to amending a number of the forms in the light of practical difficulties experienced with the current format and content.

Kits

Nomination packs were forwarded to all DROs by courier or post on 23 February, two weeks prior to the nomination opening date on 9 March 2000. The number of vacancies determined the volume of material in each kit. Packs included nomination forms, reissue forms and candidate handbooks.

Materials for kits were shrink wrapped where possible and accompanied by an inventory of all items. Scrutiny kits for SEO conducted elections, including bulky items such as letter openers and counting machines for larger councils, were provided to DROs at their last training conference or sent by courier.

Election material printing

A number of metropolitan agencies were used to print materials such as the forms specified in the Regulations, scrutineer and request for reissue forms, polling official and scrutineer cards and voting instruction sheets. Other items for the elections were produced in-house by staff members including folders, training materials including ballot-papers, candidate handbooks, manuals and procedure booklets, dividers, count cards, City of Adelaide nomination forms, profile pro-formas, labels and candidate's name cards. DROs in country areas, acting under delegated authority, used print houses within their local communities to produce non-regulated materials.

Distribution of materials

Contractors were used during the election period to despatch and collect cartons of election materials for nominations, ballot pack re-issuing and return and polling day scrutiny. Special air charter arrangements were made for two country locations with complex counts for the delivery of ballot material on polling day and return the following day for data entry processing. Polling day despatch capabilities and process problems will be resolved.

Candidate information

Candidate handbooks

6000 candidate handbooks were printed for distribution to candidates at nomination and/or the candidate briefing sessions plus 200 for Adelaide City Council candidates. Contents included information on:

- the election timetable;
- election protocols;
- · nomination requirements and procedures;
- · candidate campaigning;
- illegal practices;
- · campaign donations;
- provision of scrutineers;
- voting materials for postal ballots;
- assistance to voters;
- the PR voting and counting system.

In its revision of the handbooks, the SEO will:

- include a pro-forma for profiles;
- increase the information on photographic requirements;
- advise candidates to be aware that the profile word count is done manually, not by computer.

Candidates briefing

All DROs were required to conduct a briefing session for prospective candidates, for which written guidelines were provided. The sessions lasted approximately one hour and were mostly held the final week before nominations closed. Attendance varied and the SEO will be examining ways with councils to encourage more response to the sessions.

Nominations

The first nominations were received the day nominations opened while the last were received within minutes of nominations closing. Some 60% were received during the last four days.

After being received locally all nominations were faxed to the returning officer and recorded on the central database.

Candidate information (ALL Elections)	Contested	Uncontested	Total
Mayoral	74	19	93
Area Councillor	17	4	21
Councillor at large	210	34	244
Councillor	635	169	804
Total Received	936	226	1162
%	80.6	19.4	

Councillor at large elections held the greatest number of vacancies and drew the largest field of candidates:

largest number of vacancies was Barossa:
largest number of candidates was Victor Harbor:
23 candidates for 10 positions.

Nine councils required no elections:

1 metropolitan Walkerville

8 country Cleve*, Elliston*, Franklin Harbour, Karoonda East Murray, Kimba, Le Hunte*, Peterborough and Wakefield Regional.

Concerns to be addressed include:

- the quality of written and facsimile nominations and profiles:
- candidates changing nominations/adding content to profiles a number of times.

Ballot-paper printing and production

Final ballot-paper artwork for the centrally managed elections needed to be in the hands of the printers on the evening of nomination day to meet the demands for printing the required volumes within the specified timeframe. Ballot-papers were printed and forwarded progressively to the mailing houses commencing on the Wednesday following the close of nominations. All printing agencies were provided with instructions and a diskette containing a security pattern and RO's initials to be printed on basic white paper stock.

	Specifications
Mayoral ballot-papers	Black base
Area councillors	Yellow base
Councillor ballot-papers	Green base
Ballot-paper stock	70gsm offset paper or glopaque
Ballot-paper recommended	210mm x 99mm produced 3 up A4 landscape. Larger size ballot-papers were
size	required in some elections – Varying sizes in length x 148mm in width.
Printing houses	Six (due to volumes and the tight production timeframes)

Ballot-papers for most elections were printed from photo ready copy taken from the database. Matters that were monitored included:

- the depth of colour of the security pattern;
- differing thickness ballot-paper stock which caused some delays with inserting machine detection devices at the mailing house;
- folding sizes some sizes have to run at slower speeds.

The possibilities of producing ward ballot-papers in different colours and reducing the number of printers will be investigated.

Profiles

In addition to the formal nomination form, the legislation required all candidates to submit a profile with an optional photograph. A number of candidates were contacted and asked to modify their text in line with legislative requirements.

^{*} These councils along with Alexandrina and Clare and Gilbert Valleys each required a single vacancy supplementary election following partial failure due to insufficient nominations.

Accepted profiles were recorded and supplied to six printers engaged to print the profiles for the 38 centrally managed council elections. All copy was supplied as A4 artwork with text and photo boxes correctly placed in draw order. The number of candidates determined the size of the profiles (maximum 5 candidates per page). City of Adelaide profiles were contained in a booklet.

Profiles without photos (SEO/AEC)	125 (* 89 in contested elections, 36 not contested)
Received in the last 4 days	60%

^{* 28} were elected – 4 Metropolitan – 24 Country

A small number of profiles had to be reprinted due to:

- dark shading from poor quality photographs;
- non-removal of 'see over' instruction for single page profiles;
- omission of address/contact details.

The number of printers and their ability to scan photographs will be reviewed and an extension sought to the period between the close of nominations and the mail out to alleviate the very tight printing timeframes. Content requirements for the candidate profile will need to be considered by the Minister for Local Government's review. A vetting process involving considerable judgement, administered by electoral officials does not sit comfortably with the returning officer.

Mail out

The centrally managed component of the mail out of ballot material took place between 26 April and 2 May 2000 with two mail houses involved in the task. Other councils managed the mail out manually with seven utilising arrangements put in place by the Council Purchasing Co-operative with a third mail house located in Adelaide. The office maintained close liaison with all of the mailing houses.

Written instructions were provided to the mailing houses regarding the variety of materials to be inserted, quantities and anticipated arrival dates of material. Addressing of envelopes, individual then group, commenced prior to nominations closing (in the week commencing 20 March 2000) and continued throughout the insertion process.

All profiles and some ballot-papers were pre-folded. Envelope contents mostly comprised six insertions: instruction sheet, 2 ballot-papers, profile, reply paid envelope, declaration envelope.

Insertion of election materials commenced 5 April 2000 lasting 20 days. One to three shifts operated under the supervision of electoral staff. All materials, kept separately for each council, were checked prior to insertion and records kept of completion dates.

A small number of issues required action, namely:

- machinery breakdown;
- differing ballot-paper thicknesses and envelope quality causing minor delays;
- the quality of barcode printing ink cartridges require more frequent changing;
- duplicate printing of envelopes less than 1 in 100k.

The office will consider whether information on any uncontested election is sent with ballot material to assist with elector enquiries when either no mayoral nor ward councillor ballot material is supplied.

Reissues

The legislation allows an elector to be issued with fresh voting papers in the case of loss, non-receipt, or spoiling of ballot material. Reissues as a percentage of the total mail out were negligible, approximately 1 in every 1000.

	Number reissued
Centralised (SEO/AEC)	871
Councils	481
Total	1352

Omission in error

Voting papers must also be issued in the case of persons, bodies corporate or groups who claim to have an entitlement but whose name does not appear on the roll.

	Number issued
Centralised (SEO/AEC)	252
Councils	39
Total	291

Return mail processing

Centrally managed elections

The return mail for 19 of the 38 centrally managed elections was processed in a facility established on the 6th floor of the ABC studios at Collinswood. This centralised facility processed all returned mail, reissue of ballot packs to electors and despatch of returned ballot material to the various count centres after the close of the poll. The centre operated from the commencement of the mail out of ballot material on 26 April until material was despatched to the count centres as soon as practicable after 12.30pm on polling day.

Some delays during despatch were experienced due to logistical challenges to be addressed in future planning forums.

The return mail for the remaining 19 centrally managed elections was processed at the various divisional office locations of the AEC under the direct supervision of the relevant DRO.

Arrangements were made with Australia Post for the daily delivery and/or pick up of ballot material with special deliveries organised for the public holiday (15 May) where necessary. Ballot material was either scanned or manually sorted by council, ward and category.

Ballot boxes in councils for personal delivery of ballot material were cleared on the business day before polling day. Couriers were arranged for the delivery of the centrally returned ballot material to local scrutiny and count locations. Ballot material returns were completed and supplied to DROs.

Returned Mail	Rate
Successful	40.11 %
Return to Sender (RTS)	1.43 %
Accept	ed 96.89 %
Reject	ed 3.10 %
Reissues	
Not received, lost or spo	oilt 1352
Omission in err	or 291

A number of unidentifiable ballot-paper envelopes were received at Australia Post with no reply paid envelope and the declaration flap damaged or missing. These are included in the rejected total. Following the elections all RTS mail for House of Assembly entitlements was forwarded to the AEC to attend to enrolment follow-up.

The extraction of returned ineligible duplicate entitlements following the returning officer's request to councils to revisit their roll caused some minor delays on polling day.

Locally managed elections

Each council administering their elections under delegated authority was responsible for processing return to sender mail (RTS) and sorting returned mail into accepted and rejected categories for further scrutiny.

Scrutiny and count

Scrutiny

At the May 2000 elections, all ballot-paper envelopes accepted into the count were opened, the contents extracted and ballot-papers accepted or rejected depending on admissibility. Accepted ballot-papers were sorted into first preferences for each candidate or set aside as informal. This notional manual sort to first preferences was undertaken for all 192 contested elections followed by either a manual or data entered distribution of preferences.

	Manual	%	Computerised	%	Total
SEO/AEC	96	64	54	36	150
Councils	37	88	5	12	42
Total	133	69	59	31	192

Manual counts

Prior to polling day, it was determined that 129 counts would be manually conducted. However, following the count of first preferences, four additional ward counts were completed manually as the distribution of the primary vote reduced the complexity of the count and allowed for the early election of candidates. 83% of councils (24 out of the 29) conducting their elections under delegated authority opted for a manual count. All 28 mayoral counts were conducted manually accounting for almost 15% of the overall total of 69% for counts conducted manually.

	Councillors				
Conducted by	Mayoral	Area	At large	Ward	Total
SEO/AEC	21	2	-	73	96
Council	7	-	3	27	37
Total	28	2	3	100	133

Computer counts

Due to the potential in many elections for a large number of counts to obtain a result, an early decision was made to data enter those counts expected to be more complex. A final decision in some elections had to await the close of nominations to determine where there were a large number of candidates for available positions. Hardware and software capacity for data input centres was dispersed between one large SEO central location in the Old Methodist Meeting Hall, Adelaide equipped with 36 PCs and 18 AEC regional locations using a smaller number of data entry points.

	Councillors				
Conducted by	Mayoral	Area	At large	Ward	Total
SEO/AEC	-	-	9	45	54
Council	-	1	3	1	5
Total	0	1	12	46	59

Extra security was employed to safeguard premises and ballot materials at locations which were not subject to night security. At the next elections it is anticipated that all complex counts will be data entered, thereby reducing count time and demands on deputy returning officers.

Results

All results were transmitted to the SEO for input to the central database, mostly by fax. The first result was received by 1.42pm Tuesday 16 May with all mayoral results in by midday Wednesday 17 May. The 192 contested elections were completed by Thursday night 18 May.

78% of counts were completed within 12 working hours of the poll closing, 19% within 24 hours with the remaining 3% following shortly after. Data was supplied to the LGA for posting on their website. Final results were provided to The Advertiser for a double-page results feature on Saturday 20 May.

Close count management, recounts

Nine recounts were undertaken and completed by 4.30pm Friday 19 May, three by computer data entry and six manually. Four were requested by the Returning Officer.

Council	Election	Requested by	Time	Variance
Burnside	Mayoral	Candidate	Friday am	+2
	Rose Park/Toorak Gardens	Returning Officer + candidate	Friday am	+1
Charles Sturt	Beverley	Candidate	Friday am	+1
Onkaparinga*	McLaren	Returning Officer	Thursday am	+1
Prospect *	Fitzroy	Returning Officer	Wednesday pm	+2
Tumby Bay	At large	Returning Officer	Friday pm	+1
Unley	Goodwood	Candidate	Friday pm	+1
West Torrens	Keswick	Candidate	Thursday pm	+1
	Plympton	Candidate	Thursday pm	-1

Three recounts were undertaken by data entry: Burnside (Rose Park/Toorak Gardens), Tumby Bay (area), Unley (Goodwood). The computerised recounts were undertaken at the SEO premises at Rose Park within 3 hours using 12 operators. * Two recounts were for elections where the original result was a tie.

Complaints

A total of 112 complaints were received across 32 councils. In most cases, alleged offenders were written to the same day and in all instances a direct approach was taken to complaint handling.

Nature of Complaint	No Received
Inaccurate and misleading electoral material [LGEA s28]	39
Authorisation as required by [LGEA s27]	29
Candidate behaviour	13
System of voting (Proportional Representation)	7
Ballot-papers allegedly not received	4
Security of voting system	4
Voters roll and entitlement issues	4
Profiles	4
Fraud / intimidation	3
Eligibility to nominate as a candidate	2
Media treatment	2
Damage / defacing of electoral material	1
Total	112

At the end of the election period two serious issues were being investigated which can be dealt with in the Ministerial Steering Committee Review.

Candidates or authorisers of material were notified of complaints raised against them. All complaints were reassessed in consultation with specialist Crown Law staff and prosecution action may occur in a small number of cases.

The joint assessment of complaints concentrated on:

- what mischief, if any, had actually occurred;
- whether, regardless of any technical matter, it was clear who was taking responsibility for the material;
- the response of the authoriser following notification of the complaint;
- the public interest and costs involved in mounting a prosecution.

It would be helpful in gathering evidence if the Office of Electoral Commissioner had the authority to remove unauthorised material. In cases where prosecution action is not in the public interest it may be appropriate for the Electoral Commissioner to have the capacity to caution offenders and maintain a record of cautions for future reference and follow-up.

Supplementary elections

Five single vacancy supplementary elections were created due to the partial failure through insufficient nominations being received for the following elections:

- Alexandrina Strathalbyn Ward;
- Clare & Gilbert Valleys South Ward;
- Cleve At large;
- Elliston Anxious Bay Ward;
- Le Hunte At large.

The supplementary timetable

, o / / /			
Close of roll:	Friday 28 April 2000		
Nominations open:	Thursday 1 June 2000		
Nominations close:	Thursday 22 June 2000		
Ballot packs sent out:	Tuesday 4 - Monday 10 July 2000		
Polling close:	Monday 24 July 2000		

Within six weeks of the close of polling for the periodic elections, two resignations occurred in Le Hunte and Streaky Bay, both councillor at large positions, necessitating further supplementary elections to fill those casual vacancies. Neither council had adopted a policy of not filling single member vacancies allowed under the legislation [LGEA s6].

Financial arrangements, costs and expenses

All costs and expenses incurred by the returning officer in carrying out official duties must be defrayed from funds of the council [LGEA s13]. Accordingly, councils are charged for electoral services on the basis of cost recovery.

To enable the Office to meet expenditure incurred on a progressive basis during the election cycle the Returning Officer requested progress payments from councils in April 2000. The balances of costs incurred were invoiced to councils in June 2000.

The total election costs for all councils for the conduct of the May 2000 elections was in the order of \$2.682 million and these costs are summarised in the following table under major expense categories.

Expense Category	Costs ('000)
Advertising	114
Printing (including statutory notices)	670
Mail out	590
Mail return	415
Count & scrutiny	238
Project management	210
Manuals, training, support, enquiries & poll results	441
Storage	4
Total Costs	2,682

City of Adelaide

Elections for the Adelaide City Council (ACC) are conducted under the provisions of the *City of Adelaide Act* 1998. The May 2000 elections were the second conducted under this legislation and were completed at the computerised count centre located at the Old Methodist Meeting Hall, Adelaide:

- the mayoral election (five candidates) was conducted manually:
- the councillor at large election (14 candidates for eight positions) was counted manually to first preferences then, for the first time, data input to obtain the final result.

A number of particular arrangements were in place for the ACC elections.

- 1. The Deputy Returning Officer is a staff member of the SEO. This facilitates timely planning and preparation of materials for this election.
- 2. Currently the legislation provides for periodic election roll close to take place on the first Thursday in February. It is recommended that this is aligned with the timetable for other councils.
- 3. Voting entitlements differ for the ACC in that an elector may only vote once in any capacity. Special voting instructions, declaration envelopes and candidate handbooks were prepared to recognise the different stipulations.
- 4. The candidate briefing session was conducted at the State Electoral Office.
- 5. Profiles were produced in a booklet format.

379 ballot-paper envelopes were rejected at preliminary scrutiny due to multiple voting (64% of the total rejected, a nearly 40% reduction in this occurrence from 1998). Both counts were completed within 12 working hours of the close of polling. It is intended that at subsequent elections, all ballot-papers for the councillor at large election will be data input to obtain further time efficiencies. Turnout increased from 37.01% to 39.92%.

Glossary of Electoral Terms

ACTS

The City of Adelaide Act 1998 Schedule 1, Local Government Act 1999, Local Government (Elections) Act 1999 & Regulations.

AREA COUNCILLOR

Formerly called alderman, a person elected to represent a council at large rather than for a particular ward

BALLOT PACK

Voting material mailed to each eligible elector comprising:

- ballot-paper(s);
- a broadsheet containing candidates' profiles;
- a ballot-paper envelope (incorporating the voter's declaration);
- an instruction sheet;
- an addressed reply paid envelope to contain the voter's completed ballot material.

BODY CORPORATE

An entity legally incorporated in a corporation eg company, incorporated association, co-operative, trade union, friendly society or other like incorporated body; excludes partnerships, private trusts or unincorporated bodies.

BRIBE

Includes any pecuniary sum or material advantage including food, drink and entertainment.

CANDIDATE

A person nominated for election who is eligible to be a mayor, ward councillor or area councillor (formally known as an alderman). Qualifications for and disqualifications from candidature are set out on the nomination form.

COUNCIL VOTERS ROLL

The roll is compiled from House of Assembly electors and additional council entitlements including persons, bodies corporate and groups of persons entitled to vote in respect of place of residence or rateable property for the area (supplied by the council). The roll is certified by the council chief executive officer.

CHIEF EXECUTIVE OFFICER (CEO)

The chief executive officer of a council has specific electoral functions to perform including certifying the voters roll and administering Part 14 of the Act relating to candidates' campaign donations returns.

CLOSE OF VOTERS ROLL

The closing time for enrolment and enrolment changes. For the May 2000 periodic elections the voters roll closed at the close of business on Thursday 10 February 2000 (3 February for the City of Adelaide).

CLOSE OF VOTING

The closing time for the receipt of returned voting material. For the May 2000 periodic elections - 12 noon, Tuesday 16 May 2000.

COUNCIL

An area constituted under the *Local Government Act*

COUNCILLOR

A person elected to represent a council ward or area.

COURT OF DISPUTED RETURNS

The Court has the jurisdiction to hear and determine any petition addressed to it disputing the validity of an election under the Act. The procedure and powers of the Court are the same as those of the District Court when exercising its civil jurisdiction.

DECLARATION OF THE RESULTS

A return forwarded to the council chief executive officer prepared by a deputy returning officer certifying the election results and the names of the elected candidates.

DEPUTY RETURNING OFFICER

A person appointed by the Electoral Commissioner to manage certain delegated election responsibilities.

ELECTION

The choosing of representatives to occupy official positions by voting. The successful candidature of a participant in a ballot.

ELECTOR

A person, body corporate or group of persons enrolled on the voters roll for a council. In the cases of a body corporate or group of persons, an elector is an authorised person who exercises the right to vote.

ELECTORAL COMMISSIONER

The person responsible for the administration of local government and parliamentary State electoral legislation in South Australia. The Electoral Commissioner has been appointed as the returning officer for each council.

ELECTORAL MATERIAL

An advertisement, notice, statement or representation calculated to affect the result of an election or poll.

ELECTORAL MATERIAL AUTHORISATION

Electoral material must contain the name and address of the person authorising publication and in the case of printed material, the name and address of the printer or person responsible for production must be included.

ELECTORAL OFFICER

In the general sense, means a person appointed as an electoral officer under *the Local Government (Elections)*Act 1999 and includes the returning officer, deputy returning officer and other persons appointed to assist in election conduct.

FORMAL BALLOT-PAPER

If one candidate is to be elected, a ballot-paper is formal if the number 1 appears opposite the name of one candidate. If more than one candidate is to be elected, a ballot-paper is formal if commencing with the number 1, the numbers opposite the names of candidates are at least consecutive up to the number of candidates required to be elected (ie if three candidates are to be elected, the numbers 1, 2 and 3 must appear). A tick ✓or cross × appearing beside a candidate's name on a ballot-paper is equivalent to the number 1.

GIFT

Disposition of property – not by will - which includes money and services (other than voluntary labour) to another person without consideration, or inadequate consideration, of money or monetary value.

GROUP

Consists of natural persons or bodies corporate or a combination of both.

ILLEGAL PRACTICE

An offence under Part 7 and Part 12 of the *Local Government (Elections) Act 1999*. The deputy returning officer must forward to candidates, within 14 days of the close of nominations, a written statement in the prescribed form detailing illegal practices.

INFORMAL BALLOT-PAPER

A ballot-paper which does not comply with the formality rules governing the election and cannot therefore be accepted into the count.

LEGISLATION (SEE ACTS)

NAME

Name of a candidate for election includes a name by which the candidate is generally known.

NOMINATION

The completion and lodgement of the prescribed form. The nomination must contain a declaration of eligibility by the candidate and information required by the Regulations including the candidate's profile. A photograph of the candidate is optional.

OFFICER OF A BODY CORPORATE

Director, manager, secretary, public officer of the body corporate or person taking part in the management of the affairs of the body corporate.

POLLING DAY

The day on which voting closes. For the May 2000 periodic elections - Tuesday 16 May 2000.

PRESCRIBED PERSON

A person who has held office as a member of a council at any time between 5 May 1997 and 1 January 2000.

PROVISIONAL DECLARATION OF THE RESULT

A public announcement by the deputy returning officer of the names of candidates provisionally elected after the conclusion of counting.

PUBLIC NOTICE

A notice placed in the *Government Gazette* and in a newspaper circulating in the council area. All prescribed election notices are public notices with the exception of the notice relating to the use of postal voting.

RECOUNTS

A candidate may request a recount within 48 hours of a provisional declaration by writing to the returning officer. The returning officer will then decide if a recount is required. In addition the returning officer may initiate a recount during the 48 hour period.

REGULATIONS

Regulations under the Local Government (Elections) Act 1999.

RETURNING OFFICER

The Electoral Commissioner is the returning officer for each council.

SCRUTINEER

A person appointed in writing, by a candidate, to represent the candidate at the scrutiny and count. A candidate may appoint a number of scrutineers but no more than two of them may be present at the scrutiny and count at the same time. A scrutineer may also be appointed for a poll and has the right to request a recount.

STATE ELECTORAL OFFICE

The State Electoral Office is responsible for the conduct of State parliamentary elections. The Electoral Commissioner is the chief executive of the State Electoral Office and the returning officer for all local government elections. State Electoral Office staff assist the Electoral Commissioner in the discharge of his duties.

VOTERS ROLL See Council voters roll

Contains full names, residential and rateable property addresses for natural persons, bodies corporate or groups entitled to vote.

VOTING MATERIAL See ballot pack

Also includes ballot-papers; applications for voting papers and records relating to their issue; declarations made by persons voting or claiming to vote; voters rolls.

WARD

A division of a council area.

WITHDRAWAL OF NOMINATION

A nominated candidate may, by notice in the prescribed form, withdraw the nomination at any time before the close of nominations. Similarly, a body corporate or group of persons who have nominated a candidate may, by notice in the prescribed form, withdraw the nomination at any time before the close of nominations

Sample Ballot Materials

Ballot-papers

n€	BALLOT-PAPER PROAD City of Prospect ELECTION OF MAYOR	BALLOT-PAPER PROAD2 City of Prospect ELECTION OF 3 AREA COUNCILLORS	BALLOT-PAPER BURW02 City of Burnside ELECTION OF 2 COUNCILLORS FOR BURNSIDE WARD
placing the candidate: wish, you r placing cor the square so as to in-	vote for at least 1 candidate on this ballot paper by number 1 in the square opposite the name of the so as to indicate your preference for them. If you nay then vote for any other candidate(s) by ssecutive numbers beginning with the number 2 in (s) opposite the name(s) of the other candidate(s) dicate your preference(s). g, fold the ballot paper and place it in the Ballot	DIRECTIONS: You must vote for at least 3 candidates on this ballot paper by placing the numbers 1, 2 and 3 in the squares opposite the names of the candidates so as to indicate your preference for them. If you wish, you may then vote for any other candidate(s) by placing consecutive numbers beginning with the number 4 in the square(s) opposite the name(s) of the other candidate(s) so as to indicate your preference(s). After voting, fold the ballet paper and place it in the Ballot Paper Envelope. CANDIDATES	DIRECTIONS: You must vote for at least 2 candidates on this ballot paper by placing the numbers 1 and 2 in the squares opposite the names of the candidates so as to indicate your preference for tham. If you wish, you may then vote for any other candidate(s) by placing consecutive numbers beginning with the number 3 in the square(s) opposite the name(s) of the other candidate(s) so as to indicate your preference(s). After voting, fold the ballot paper and place it in the Ballot Paper Envelope. CANDIDATES
B,	ARNETT, Kristina M.	NEWALL, Jim	KERSHAW, Hollie
		MITCHELL, Matthew	McGOVERN, Bill
	EDES, John	BLAIKIE, David	GILBERT, Rob
		STOCK, Frank	BILLS, Graham
			Landel III

Top left: Returning Officer's initials Top right: Council and wardcode

Security printed 'LOCAL GOVERNMENT 2000' in white

Black print for instructions, candidate names and voting boxes

Ballot-paper declaration envelope design

IMPORTANT - Imp secondation form most be signed by you DO NOT tear off this flap. The envelope will not be opened at by the Returning Officer and ALL of the envelopes have been I hereby thesiate that A the ballot paper/s which I have placed in this envelope contact you to and that I have not already stated in this electron in	ntil the declaration this below has been removed reananged to ensure vote confidentiality. Please complete date of birth and sign below tain	Sample Individua Envelope
post to the supacity under which I am veuing AND B. I am of to above the age of 18 years AND C. I am the person named below	Sign Here	SALEAN INSECT
0010233040 JOHN F CITIZEN 1 ANYWHERE STREET UTOPIA SA 5555 BOTH 01	RES	DUNOUSSEALENVER OVER THIS SECTION
1 After voting and a other state of the fall of pages	THIS ENVELOPE 2. place your folded as in this envelope in the Paid viryelaped and point in the SIDE flap at time.	
IMPORTANT - Tens declaration form thest he signed by your DO NOT tear-off this flag. The envelope will not be opened in by the Returning Officer and ALLs of the envelopes have been it namely declare that— the ballot paperly which I have placed in this envelope contributes you and that I have not already voted in this election or pull in the copyoint ender which I am voting AND I am of a above the age of 18 years AND	dil the declaration flap below has been removed	Sampl Grou Envelop
D010102320 ADEW01 BOTH 01 DWM CONSOLIDATED NOMINEES PTY LTD 1 ANYWHERE STREET UTOPIA SA 5555	(Print Given Names) and the period and arrived by the body corporate on group caused opposite to joile on its helmil, and I am an authors of the body corporate, a member of the group, or an officer of a body corporate which is a member of the group. Plusse complete date of hirth and sign below Date of Birth. Sign Here	DO NOTONATORS OF CONTRACT CONT
- TW (19)		

Note: not to actual size

Black print: instructions

Red print: VOTING IS COMPLETELY SECRET and

DO NOT SEAL ENVELOPE OVER THIS SECTION

Paper: White stock with fine lined grey security printing to conceal voting papers

Council Maps

Country



Reproduced with the permission of the Local Government Association of South Australia.

Metropolitan



Reproduced with the permission of the Local Government Association of South Australia.

Part 2

Summary data and results

Table 1 - State summaries, comparisons with 1997

	2000*		1997#	
	No.	%	No.	%
No. councils	67		63 ¹	
VOTERS ROLL				
No. electors on roll				
HA	1016586	83.6		
Council supplementary	200139	16.4		
Total	1216725			
NOMINATIONS				
No. candidates standing				
Contested elections	936	80.6	925	81.2
Uncontested elections	226	19.4	214	18.8
Total	1162		1139	
Ratio of candidates to positions	1.52		1.54	
Male candidates	874	75.2	849	74.5
Female candidates	288	24.8	290	25.5
Mayoral nominations		2		20.0
Candidates in contested elections	74	79.5		
Candidates in uncontested elections	19	20.5		
Total	93	20.0		
POSITIONS				
Positions with elections	535	69.8	526	71.1
Positions with no elections	231	30.2	214	28.9
Total Number of positions available	766	00.2	740	20.0
Mayoral positions	700		140	
Contested	28	60.0	23	56.0
Uncontested	19	40.0	18	44.0
Total	47	70.0	41	77.0
ELIGIBLE ELECTORS				
Uncontested elections - Country	45645	3.8		
Metro	31980	2.6		
Statewide	77625	6.4		
Contested elections - Country	252851	20.8		
Metro	886249	72.8		
Statewide	1139100	93.6	885977	
	1216725	93.0	003911	
Total Eligible Electors	1216725			
TURNOUT				
Country	129409	51.1		49.8
Metro	327440	37.0		28.8
Statewide	456849	40.1	304986	34.4
No. supplementary elections required	5			

Positions: 47 Mayoral Supplementaries: Alexandrina

Clare and Gilbert Valleys

13 Area Councillors179 Councillors (at large) Cleve 527 Ward Councillors Elliston 766 TOTAL Le Hunte

^{*} State Electoral Office statistics

Local Government Association statistics (note: some actual figures not available)

¹ A number of councils deferred elections due to amalgamations in progress

Table 2 - Location, area and Deputy Returning Officer for each council

Council	Country/ Metro	Km²	Deputy Returning Officer
Adelaide	M	16 705	Mr Kerry Griffiths Mr Peter Verkerk
Adelaide Hills Alexandrina	M C	795 1824	Mr Craig Whitcher
Barossa	C	912	Mr Andrew Cameron
Barunga West	Č	158	Mr Gregory O'Connor
Berri Barmera	Č	524	Mr Michael Hurley
Burnside	M	25	Mr William Willis
Campbelltown	M	23	Mr John Kirwan
Ceduna	C	5415	Mr Trevor Smart
Charles Sturt	M	54.74	Mr Peter Grenville
Clare & Gilbert Valleys Cleve	C C	1851.42 4487	Mr Malcolm Anderson Mr Francis Gillings
Coober Pedy	C	64	Ms Lynette Freeman
Coorong	Č	8836	Mr Trevor Gordon
Copper Coast	С	756	Mr Philip Brand
Elliston	С	6500	Mr David Hitchcock
Flinders Ranges	С	4198	Ms Bianca Brandwood
Franklin Harbour	С	3160	Mr Bruce Francis
Gawler	M	41	Ms Kerry Martin
Goyder	C	6681	Mr Peter Rankine
Grant Holdfact Bay	C M	1929	Mr Nigel Inglis
Holdfast Bay Kangaroo Island	M C	13.6 4350	Mr Myles Cundy Mr Richard Semler
Kapunda & Light	C	1274	Mr Donald Paterson
Karoonda East Murray	č	4404	Mr John Schultz
Kimba	Č	3998	Mr Mark Cant
Lacepede	C C	3209	Mr Stephen Rufus
Le Hunte	С	5140	Mr Alan McGuire
Lower Eyre Peninsula	С	4674	Mr Darren Bache
Loxton Waikerie	C	7957	Mr Brian Rogers
Mallala	С	926	Ms Rosemarie Munro
Marion Mid Murray	M C	56.2 6340	Mr Stephen Gordge Mr Kenneth Coventry
Mitcham	M	71	Mr Robert LePeair
Mt Barker	M	597	Ms Sonja Molenaar
Mt Gambier	Č	25	Mr Ian Wheller
Mt Remarkable	С	3422	Mr Peter Pring
Murray Bridge	С	1772	Mr Neville Gotch
Naracoorte & Lucindale	С	4504.58	Mr Daryl Smith
Northern Areas	C	3070	Ms Leonie Mahar
Norwood, Payneham and St Peters	M M	15.1	Ms Kathryn Larkin
Onkaparinga Orroroo Carrieton	C	518 3290	Mr Reye Wright Mr Peter Sellar
Peterborough	Č	2995	Ms Cheryl Willmott
Playford	M	346	Mr Barry Barons
Pt Adelaide Enfield	M	93	Mr Graham Carey
Pt Augusta	С	1133	Ms Teresa Connell
Pt Lincoln	C	39	Mr Ian Burfitt
Pt Pirie	C	904	Mr Andrew Davies
Prospect	M C	8	Mr Nigel Leckie
Renmark Paringa Robe	C	915.5 1106	Mr Robert Waples Mr Robert Kay
Salisbury	M	161	Ms Rexona Calvert
Southern Mallee	Č	5695	Mr Anthony McCabe
Streaky Bay	Č	6232	Mr John Rumbelow
Tatiara	С	6476	Ms Karen Conlon
Tea Tree Gully	M	96	Ms Lynette Whitmarsh
Tumby Bay	С	2616	Mr Edward Roberts
Unley	M	14	Mr Kym Rylander
Victor Harbor	C	344	Ms Jane Bohnsack
Wakefield	C	3435 3.5	Ms Rexona Calvert
Walkerville Wattle Range	M C	3.5 3920	Ms Nola Watson Mr Francis Brennan
West Torrens	M	36.5	Mr Lynton Barry
Whyalla	Č	1026	Mr Philip Cameron
Yankalilla	Č	775	Mr Malcolm Davis
Yorke Peninsula	Č	5834	Mr Michael Catford
			_
Roxby Downs	С	110	Separate Legislation

The following State Electoral Officers were appointed as co-Deputy Returning Officers:

Officer	Council
Mr Clive Anson	Burnside, Holdfast Bay, Kangaroo Island, Lower Eyre Peninsula, Mid Murray,
	Prospect
Mr Kerry Griffiths	Alexandrina, Barossa
Mr Ward McAvaney	Goyder, Kapunda & Light, Mitcham, Murray Bridge, Onkaparinga, Tea Tree
•	Gully
Ms Leeanne Redpath	Charles Sturt, Coober Pedy, Victor Harbor, West Torrens

Mr David Gully, Deputy Electoral Commissioner, was appointed Deputy Returning Officer for all councils to provide for the management of the central computer count centre.

Mr Brian Beggs, Deputy Australian Electoral Officer for South Australia (AEC), was appointed Deputy Returning Officer for 19 councils with delegated authority to appoint AEC electoral staff as Local Deputy Returning Officers.

Mrs Leeanne Redpath was appointed as Deputy Returning Officer for a total of 19 councils with delegated authority to manage the centralised issue/reissue and return mail processing centre.

Table 3 - Country elector representation

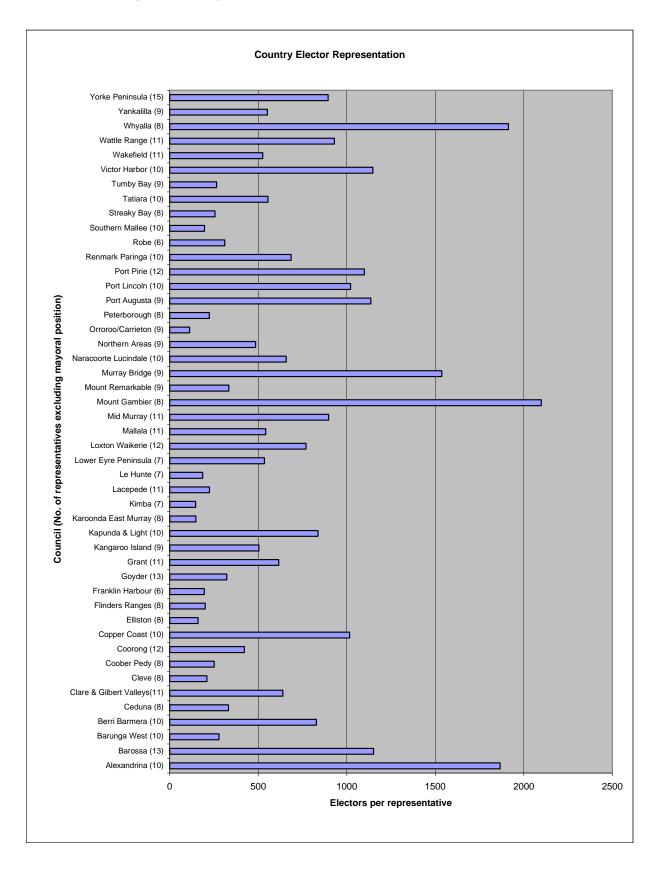


Table 4 - Metropolitan elector representation

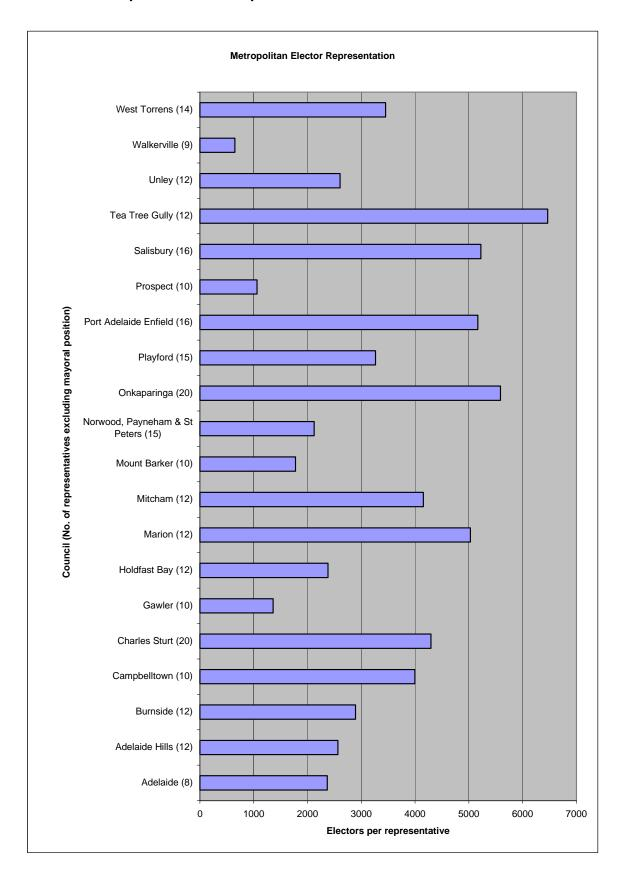


Table 5 - Electors on roll, returned ballot packs

		TOTAL EL	ECTORS.	RETURNED BALLOT	MATERIAL
Council	Country/Metro	(a) On Roll	(b) Issued Material	No.	%
Adelaide	М	18936	18936	7559	39.92
Adelaide Hills	M	30780	30407	12053	39.64
Alexandrina	С	18667	18285	8120	44.41
Barossa	С	14972	14972	6150	41.08
Barunga West	С	2927	2927	1663	56.82
Berri Barmera	С	8262	8262	4632	56.06
Burnside	M	34694	34694	14025	40.42
Campbelltown	M	39976	31976	10832	33.88
Ceduna	С	2662	2662	1345	50.53
Charles Sturt	M	85828	85758	31769	37.04
Clare & Gilbert Valleys	С	7019	4023	2163	53.77
Cleve	С	1681	No Election		
Coober Pedy	С	2008	2008	1073	53.44
Coorong	С	5058	5058	2732	54.01
Copper Coast	С	10162	9279	5187	55.90
Elliston	С	1280	No Elections		
Flinders Ranges	С	1610	1610	966	60.00
Franklin Harbour	С	1172	No Election		
Gawler	М	13606	13606	6235	45.83
Goyder	С	4198	2280	1372	60.18
Grant	С	6782	5070	2328	45.92
Holdfast Bay	М	28570	28570	12318	43.12
Kangaroo Island	С	4540	4540	2531	55.75
Kapunda & Light	C	8381	8352	3944	47.22
Karoonda East Murray	C	1186	No Elections		
Kimba	C	1024	No Election		
Lacepede	C	2508	1587	1102	69.44
Le Hunte	C	1301	No Election		00
Lower Eyre Peninsula	C	3743	3743	2068	55.25
Loxton Waikerie	C	9061	9061	4833	53.34
Mallala	C	5964	4746	2121	44.69
Marion	M	60354	60354	22242	36.85
Mid Murray	C	9882	6877	3319	48.26
Mitcham	M	49839	32922	11983	36.40
Mount Barker	M	17782	17782	6989	39.30
Mount Gambier	C	16796	16591	7509	45.26
Mount Remarkable	C	3004	556	379	68.17
Murray Bridge	C	13825	13825	6608	47.80
Naracoorte Lucindale	C	6581	6581	3710	56.37
Northern Areas	C	4365	3351	2164	64.58
Norwood, Payneham & St Peters	M	31843	31843	11300	35.49
Onkaparinga	M	111754	111551	37812	33.90
Orroroo/Carrieton	C	985	985	659	66.90
Peterborough	C			039	00.90
· ·	M	1796 48965	No Elections	400F4	27 20
Playford Port Adelaide	M	48965 82668	48965 82668	18254 30942	37.28 37.43
	C		82668 3958	1979	
Port Lincoln		10227			50.00
Port Lincoln	С	9956	9686	5643	58.26
Port Pirie	C	13197	13197	6809	51.60
Prospect	M	16021	15922	5332	33.49
Renmark Paringa	С	6868	6868	3486	50.76

	TOTAL ELECTORS		RETURNED BALLOT N	MATERIAL	
Council	Country/Metro	(a) On Roll	(b) Issued Material	No.	%
Robe	С	1871	1804	1152	63.86
Salisbury	M	83586	83356	30380	36.45
Southern Mallee	С	1971	631	413	65.45
Streaky Bay	С	1827	1827	1143	62.56
Tatiara	С	5602	1691	1122	66.35
Tea Tree Gully	M	77591	77344	25303	32.71
Tumby Bay	С	2384	2384	1609	67.49
Unley	M	31266	31266	12073	38.61
Victor Harbor	С	11479	11479	5613	48.90
Wakefield	С	5785	No Elections		
Walkerville	M	5841	No Elections		
Wattle Range	С	10217	10217	5553	54.35
West Torrens	M	48329	48329	20039	41.46
Whyalla	С	15308	15308	7525	49.16
Yankalilla	С	4966	3359	1690	50.31
Yorke Peninsula	С	13436	13211	6994	52.94
TOTAL		1216725	1139100	456849	40.11

⁽a) composite roll consisting of House of Assembly electors and Council Supplementary entitlements.(b) No. of electors to whom postal voting material was issued.

Council election listing:

		Election		DRO
Council Name	Election Name	Code	Contes	t Agency
ADELAIDE	Lord Mayoral	ADEA01	Yes	SEO
	Councillor (at large)	ADEW01	Yes	SEO
ADELAIDE HILLS COUNCIL	Mayoral	ADHA01	Yes	AEC
	Manoah Ward	ADHW01	Yes	AEC
	Mt Lofty Ward	ADHW02	Yes	AEC
	Marble Hill Ward	ADHW03	Yes	AEC
	Torrens Valley Ward	ADHW04	Yes	AEC
AL EVANDDINA	Onkaparinga Valley Ward	ADHW05	No	AEC SEO
ALEXANDRINA	Mayoral Nangkita - Ashbourne Ward	ALEA01 ALEW01	Yes Yes	SEO
	Strathalbyn Ward	ALEW02	No	SEO
	Angas - Bremer Ward	ALEW02	No	SEO
	Pt Elliot - Middleton Ward	ALEW03	No	SEO
	Currency Creek - Hindmarsh Island Ward	ALEW05	No	SEO
	Goolwa Ward	ALEW06	No	SEO
	Sturt Ward	ALEW07	Yes	SEO
BAROSSA	Mayoral	BARA01	No	SEO
	Councillor (at large)	BARW01	Yes	SEO
BARUNGA WEST	Bute Ward	BAWW01	Yes	COUNCIL
	Broughton Ward	BAWW02	Yes	COUNCIL
BERRI BARMERA	Mayoral	BERA01	Yes	COUNCIL
	Councillor (at large)	BERW01	Yes	COUNCIL
BURNSIDE	Mayoral	BURA01	Yes	SEO
	Beaumont Ward	BURW01	Yes	SEO
	Burnside Ward	BURW02	Yes	SEO
	Eastwood & Glenunga Ward	BURW03	Yes	SEO
	Kensington Gardens & Magill Ward	BURW04	Yes	SEO
	Kensington Park Ward	BURW05	Yes	SEO
	Rose Park & Toorak Gardens Ward	BURW06	Yes	SEO
CAMPBELLTOWN	Mayoral	CAMA01	No	AEC
	Area Councillor	CAMA02	No	AEC
	Hectorville Ward	CAMW01	Yes	AEC
	Gorge Ward	CAMW02	Yes	AEC
	Newton Ward	CAMW03	No	AEC
	River Ward	CAMW04	Yes	AEC
CEDUNA	Woodforde Ward	CAMW05	Yes No	AEC COUNCIL
CEDUNA	Mayoral Councillor (at large)	CEDA01 CEDW01	Yes	COUNCIL
CHARLES STURT	Mayoral	CHAA01	Yes	SEO
OHARLES STORT	Semaphore Park Ward	CHAW01	Yes	SEO
	West Lakes Ward	CHAW02	No	SEO
	Grange Ward	CHAW03	Yes	SEO
	Henley Ward	CHAW04	Yes	SEO
	Royal Park Ward	CHAW05	Yes	SEO
	Findon Ward	CHAW06	Yes	SEO
	Kidman Ward	CHAW07	Yes	SEO
	Woodville Ward	CHAW08	Yes	SEO
	Beverley Ward	CHAW09	Yes	SEO
	Hindmarsh Ward	CHAW10	Yes	SEO
CLARE & GILBERT VALLEYS	Mayoral	CLAA01	No	COUNCIL
	North Ward	CLAW01	Yes	COUNCIL
	South Ward	CLAW02	No	COUNCIL
CLEVE	Councillor (at large)	CLEW01	No	COUNCIL
COOBER PEDY	Mayoral	COOA01	Yes	SEO
	Councillor (at large)	COOW01	Yes	SEO
COORONG DISTRICT COUNCIL	Parks Ward	CORW01	Yes	COUNCIL
	Mallee Ward	CORW02	Yes	COUNCIL
000000 00407	Lakes Ward	CORW03	Yes	COUNCIL
COPPER COAST	Mayoral	COPA01	No	COUNCIL
	Kadina Ward	COPW01	Yes	COUNCIL
	Paskeville Ward	COPW02 COPW03	No Voc	
	Moonta Ward Wallaroo Ward		Yes	COUNCIL
ELLISTON	vvaliaroo vvard Anxious Bay Ward	COPW04 ELLW01	Yes No	COUNCIL
LLLIGIUN	Terre Ward	ELLW01 ELLW02	No	COUNCIL
ELINDEDO DANOEO	Mayoral	FLIA01	No	AEC
	IVIAVUIAI	ILIAUI		
FLINDERS RANGES		FI 1\\/\01	Vac	$\Delta = C$
	Councillor (at large)	FLIW01 FRAW01	Yes No	AEC
FRANKLIN HARBOUR GAWLER		FLIW01 FRAW01 GAWA01	Yes No Yes	AEC COUNCIL AEC

Council Name	Election Name	Election Code	Contes	DRO at Agency
GOYDER	Hallett Ward	GOYW01	Yes	SEO
	Burra Ward	GOYW02	Yes	SEO
	Robertstown Ward	GOYW03	No	SEO
GRANT	Eudunda Ward North West Ward	GOYW04 GRAW01	No Yes	SEO AEC
GRANT	Tarpeena Ward	GRAW01	No	AEC
	North East Ward	GRAW03	Yes	AEC
	South East Ward	GRAW04	Yes	AEC
	Port Macdonnell Ward	GRAW05	No	AEC
	West Ward	GRAW06	Yes	AEC
HOLDFAST BAY	Mayoral	HOLA01	Yes	SEO
	Glenelg Ward Somerton Ward	HOLW01 HOLW02	Yes Yes	SEO SEO
	Brighton Ward	HOLW02 HOLW03	Yes	SEO
	Seacliff Ward	HOLW04	Yes	SEO
KANGAROO ISLAND	Mayoral	KANA01	Yes	SEO
	Councillor (at large)	KANW01	Yes	SEO
KAPUNDA & LIGHT	Mayoral	KAPA01	Yes	SEO
	Dutton Ward	KAPW01	Yes	SEO
	Light Ward Western Barossa Ward	KAPW02 KAPW03	Yes Yes	SEO SEO
	Mudla Wirra Ward	KAPW03 KAPW04	No	SEO
KAROONDA EAST MURRAY	Mayoral	KARA01	No	COUNCIL
	Hooper Ward	KARW01	No	COUNCIL
	East Murray Ward	KARW02	No	COUNCIL
	Molineux Ward	KARW03	No	COUNCIL
IZINAD A	Karoonda Ward	KARW04	No	COUNCIL
KIMBA LACEPEDE	Councillor (at large) Kingston Ward	KIMW01 LACW01	No Yes	COUNCIL
LACEFEDE	Coorong Ward	LACW01 LACW02	No	COUNCIL
	Blackford Ward	LACW03	No	COUNCIL
	Marcollat Ward	LACW04	No	COUNCIL
	Woolmit Ward	LACW05	Yes	COUNCIL
LE HUNTE	Councillor (at large)	LEHW01	No	COUNCIL
LOWER EYRE PENINSULA	Councillor (at large)	LOWW01	Yes	SEO
LOXTON WAIKERIE	Mayoral Councillor (at large)	LOXA01	No Yes	COUNCIL
MALLALA	Dublin Ward	LOXW01 MALW01	No	AEC
WIT YELF YET	Mallala Ward	MALW02	Yes	AEC
	Two Wells Ward	MALW03	Yes	AEC
	Lewiston Ward	MALW04	Yes	AEC
MARION	Mayoral	MARA01	Yes	AEC
	East Ward	MARW01	Yes Yes	AEC
	West Ward Central Ward	MARW02 MARW03	Yes	AEC AEC
	South Ward	MARW04	Yes	AEC
MID MURRAY COUNCIL	Mayoral	MIDA01	No	SEO
	Randell Ward	MIDW01	No	SEO
	River South Ward	MIDW02	Yes	SEO
	Sturt Ward	MIDW03	Yes	SEO
	River North Ward	MIDW04	Yes	SEO
MITCHAM	Reedy Creek Ward Mayoral	MIDW05 MITA01	No No	SEO SEO
WITOTIAW	Boorman Ward	MITW01	Yes	SEO
	Gault Ward	MITW02	Yes	SEO
	Overton Ward	MITW03	No	SEO
	Babbage Ward	MITW04	Yes	SEO
	Craigburn Ward	MITW05	No	SEO
MOLINIT BADIZED	The Park Ward	MITW06	Yes	SEO
MOUNT BARKER	Mayoral North Ward	MTBA01 MTBW01	Yes Yes	AEC AEC
	Central Ward	MTBW01	Yes	AEC
	South Ward	MTBW02	Yes	AEC
MOUNT GAMBIER (CITY)	Mayoral	MTGA01	No	AEC
•	Area Councillor	MTGA02	Yes	AEC
	North East Ward	MTGW01	No	AEC
	North West Ward	MTGW02	Yes	AEC
	South East Ward South West Ward	MTGW03 MTGW04	Yes No	AEC AEC
		IVI I G V V U 4	INO	AEU
MOUNT REMARKABI E		MTRW/01	Nο	AFC
MOUNT REMARKABLE	Baroota Ward	MTRW01 MTRW02	No Yes	AEC AEC
MOUNT REMARKABLE				

Council Name	Election Name	Election Code	Conto	DRO t Agency
MURRAY BRIDGE	Mayoral Mobilong Ward	MURA01 MURW01	Yes Yes	SEO SEO
	Brinkley Ward	MURW02	Yes	SEO
	Monarto Ward	MURW03	Yes	SEO
NARACOORTE LUCINDALE	Mayoral	NARA01	Yes	COUNCIL
	Lucindale Ward Naracoorte Ward	NARW01 NARW02	No No	COUNCIL
NORTHERN AREAS COUNCIL	Jamestown Ward	NORW01	Yes	AEC
NOTH I LINE TO SOUNDIE	Spalding Ward	NORW02	No	AEC
	Rocky River Ward	NORW03	Yes	AEC
NORWOOD DAYAGUAN OF DETERM	Georgetown Ward	NORW04	No	AEC
NORWOOD, PAYNEHAM & ST. PETERS	Mayoral	NPSA01 NPSW01	No Yes	AEC
	East Adelaide/Hackney Ward Stepney/Maylands Ward	NPSW01	Yes	AEC AEC
	Torrens Ward	NPSW03	Yes	AEC
	Payneham Ward	NPSW04	Yes	AEC
	Trinity Ward	NPSW05	Yes	AEC
	Norwood/Kent Town Ward	NPSW06	Yes	AEC
ONKAPARINGA	Kensington Ward Mayoral	NPSW07 ONKA01	Yes Yes	AEC SEO
ONNAFANINGA	McLaren Ward	ONKW01	Yes	SEO
	South Coast Ward	ONKW02	Yes	SEO
	Hunt Ward	ONKW03	Yes	SEO
	Noarlunga Ward	ONKW04	Yes	SEO
	O'Sullivan Ward	ONKW05	Yes	SEO
	Pimpala Ward Reservoir Ward	ONKW06 ONKW07	No No	SEO SEO
	Thalassa Ward	ONKW07 ONKW08	Yes	SEO
	Knox Ward	ONKW09	Yes	SEO
ORROROO/CARRIETON	Councillor (at large)	ORRW01	Yes	COUNCIL
PETERBOROUGH (DC)	Mayoral	PETA01	No	COUNCIL
DI AVEODD	Councillor (at large)	PETW01	No	COUNCIL
PLAYFORD	Mayoral Ward 1	PLAA01 PLAW01	Yes Yes	AEC AEC
	Ward 2	PLAW01 PLAW02	Yes	AEC
	Ward 3	PLAW03	Yes	AEC
	Ward 4	PLAW04	Yes	AEC
	Ward 5	PLAW05	Yes	AEC
DODT ADEL AIDE ENEIELD	Ward 6	PLAW06	Yes	AEC
PORT ADELAIDE ENFIELD	Mayoral Outer Harbour Ward	PTAA01 PTAW01	Yes Yes	AEC AEC
	Semaphore Ward	PTAW02	Yes	AEC
	Port Adelaide Ward	PTAW03	Yes	AEC
	Parks Ward	PTAW04	No	AEC
	Enfield Ward	PTAW05	Yes	AEC
	Klemzig Ward Northfield Ward	PTAW06 PTAW07	Yes Yes	AEC AEC
PORT AUGUSTA	Mayoral	PAUA01	No	AEC
	Copley Ward	PAUW01	Yes	AEC
	Tassie Ward	PAUW02	Yes	AEC
	Willsden Ward	PAUW03	No	AEC
	Stirling Ward	PAUW04	Yes	AEC AEC
	Carlton Ward West Ward	PAUW05 PAUW06	No No	AEC
	Whiting Ward	PAUW07	No	AEC
	Conwaytown Ward	PAUW08	No	AEC
	Flinders View Ward	PAUW09	No	AEC
PORT PIRIE	Mayoral	PTPA01	No	AEC AEC
PROSPECT	Councillor (at large) Mayoral	PTPW01 PROA01	Yes Yes	SEO
TROOF EOT	Area Councillor	PROA02	Yes	SEO
	Nailsworth Ward	PROW01	Yes	SEO
	Kingston Ward	PROW02	Yes	SEO
	Fitzroy Ward	PROW03	Yes	SEO
	St. Johns Wood Ward	PROW04 PROW05	No No	SEO SEO
PT. LINCOLN (CITY)	Highbury Ward Mayoral	PTLA01	Yes	COUNCIL
(5)	Boston Ward	PTLW01	No	COUNCIL
	Flinders Ward	PTLW02	No	COUNCIL
	Kirton Ward	PTLW03	Yes	COUNCIL
	Tod Ward	PTLW04	Yes	COUNCIL
DENIMADK DADINGA	Bishop Ward	PTLW05	Yes	COUNCIL
RENMARK PARINGA	Mayoral Councillor (at large)	RENA01 RENW01	No Yes	COUNCIL
ROBE	Mayoral	ROBA01	Yes	COUNCIL
	Rural Ward	ROBW01	No	COUNCIL
	Town Ward	ROBW02	Yes	COUNCIL

Council Name	Election Name	Election Code	Contes	DRO at Agency
SALISBURY	Mayoral	SALA01	Yes	AEC
	Central Ward	SALW01	Yes	AEC
	East Ward	SALW02	Yes	AEC
	South Ward	SALW03	No Yes	AEC
	Hills Ward Para Ward	SALW04 SALW05	Yes	AEC AEC
	North Ward	SALW06	Yes	AEC
	Levels Ward	SALW07	Yes	AEC
	West Ward	SALW08	No	AEC
SOUTHERN MALLEE DISTRICT COUNCIL	Price Cotton Ward	SOUW01	No	COUNCIL
	Bews Ward	SOUW02	Yes	COUNCIL
	Gray Ward Kelly Ward	SOUW03 SOUW04	No No	COUNCIL
	Scales Ward	SOUW05	No	COUNCIL
STREAKY BAY	Flinders Ward	STRW01	Yes	COUNCIL
	Eyre Ward	STRW02	Yes	COUNCIL
TATIARA	East Ward	TATW01	No	COUNCIL
TEA TREE CHILLY	West Ward	TATW02	Yes	COUNCIL
TEA TREE GULLY	Mayoral Padara Ward	TEAA01	Yes Yes	SEO
	Pedare Ward Hillcott Ward	TEAW01 TEAW02	Yes	SEO SEO
	Steventon Ward	TEAW03	Yes	SEO
	Drumminor Ward	TEAW04	Yes	SEO
	Balmoral Ward	TEAW05	No	SEO
	Water Gully Ward	TEAW06	Yes	SEO
TUMBY BAY	Councillor (at large)	TUMW01	Yes	COUNCIL
UNLEY	Mayoral Unley Ward	UNLA01 UNLW01	Yes Yes	AEC AEC
	Parkside Ward	UNLW02	No	AEC
	Fullarton Ward	UNLW03	Yes	AEC
	Goodwood Ward	UNLW04	Yes	AEC
	Goodwood South Ward	UNLW05	Yes	AEC
	Unley Park Ward	UNLW06	Yes	AEC
VICTOR HARBOR	Mayoral	VICA01	No	SEO
WAKEFIELD REGIONAL COUNCIL	Councillor (at large) Mayoral	VICW01 WAKA01	Yes No	SEO AEC
WAREI IEED REGIONAL GOONGIE	Northern Ward	WAKW01	No	AEC
	Western Ward	WAKW02	No	AEC
	Central Ward	WAKW03	No	AEC
	Southern Ward	WAKW04	No	AEC
WALKERVILLE	Eastern Ward	WAKW05 WALA01	No No	AEC COUNCIL
WALKERVILLE	Mayoral Medindie/Gilbert Ward	WALW01	No	COUNCIL
	Walkerville Ward	WALW02	No	COUNCIL
	Vale Park Ward	WALW03	No	COUNCIL
WATTLE RANGE	Mayoral	WATA01	Yes	COUNCIL
	Kintore Ward	WATW01	Yes	COUNCIL
	Riddoch Ward	WATW02	Yes	COUNCIL
	Corcoran Ward Sorby Adams Ward	WATW03 WATW04	Yes No	COUNCIL
WEST TORRENS	Mayoral	WSTA01	Yes	SEO
	Keswick Ward	WSTW01	Yes	SEO
	Hilton Ward	WSTW02	Yes	SEO
	Plympton Ward	WSTW03	Yes	SEO
	Lockleys Ward	WSTW04	Yes	SEO
	Airport Ward Morphett Ward	WSTW05 WSTW06	Yes Yes	SEO SEO
	Thebarton Ward	WSTW07	Yes	SEO
WHYALLA	Mayoral	WHYA01	Yes	COUNCIL
	Area Councillor	WHYA02	Yes	COUNCIL
	East Ward	WHYW01	Yes	COUNCIL
	North Ward	WHYW02	No	COUNCIL
	South Ward	WHYW03	Yes	COUNCIL
YANKALILLA	West Ward Second Valley/Rapid Bay/Parawa Ward	WHYW04 YANW01	Yes No	COUNCIL
I / WINALILLA	Yankalilla/Inman Valley Ward	YANW02	Yes	COUNCIL
	Myponga Ward	YANW02	No	COUNCIL
	Carrickalinga Ward	YANW04	Yes	COUNCIL
	Normanville Ward	YANW05	Yes	COUNCIL
V05//5 55///10/// A	Cape Jervis Ward	YANW06	No	COUNCIL
YORKE PENINSULA	Mayoral	YORA01	Yes	COUNCIL
	Kalkabury Ward Gum Flat Ward	YORW01 YORW02	No No	COUNCIL
	Innes/Penton Vale Ward	YORW02	No	COUNCIL
		. 3		· · · · · ·

Candidate alphabetical listing

Election		Election				
Candidate Name	Elected	Code	Candidate Name	Elected	Code	
ACKLAND, Neal		PLAW01	BLACK, Judy	Elected	CAMW01	
ACKLAND, Trevor	Elected	CLAW01	BLACKWELL, Barry	Elected	WSTW01	
ADAMS, Rex	Elected	WALW01	BLAIKIE, David	Elected	PROA02	
ADCOCK, Chris	Elected	MITW02	BLAIKIE, Jonathan Grant		CHAW08	
AGIUS, Edgar	- 1	CHAW09	BLANKS, Lori	E	MITW01	
AGNEW, Ray	Elected	YORW03	BLIESCHKE, Peter	Elected	MTRW04	
AITCHISON, Peter ALDENHOVEN, Lee	Elected Elected	BAWW02 CAMW02	BLIESCHKE, Rita BLOBEL, Harry	Elected Elected	PTPW01 COOW01	
ALDERSON, Keith	Liected	CLAW01	BLUCHER, Errol (Bluch)	Liected	MURW02	
ALDRIDGE, Gillian	Elected	SALW05	BOBRIGE, Gaile	Elected	LOWW01	
ALLEN, Brian John	Elected	ONKW03	BOGGLES, Catherine (Gibbons)	Elected	ROBW01	
ALLEN, Deidree	Elected	PTAW03	BOHLIN, Gordon		PAUW02	
ALLEN, Jeannette	Elected	MTBW01	BOISVERT, Jennie		UNLW05	
ALLEN, John	Elected	MTGA02	BONAROS, Steve		COOW01	
ALLISON, Mary	Elected	VICW01	BOND, Barbara	Elected	VICW01	
AMBER, Max	Elected	CAMA02	BOND, Ian	Elected	MIDW02	
AMER, Roy	Elected	PTAW04	BONE, Ellei	Elected	PTPW01	
AMEZDROZ, Alan	Elected	ONKW05	BONNER, Ron		PTAW06	
ANDERSON, Harold	Elected	CHAA01	BONYTHON, Valerie		ADHA01 MARW04	
ANDREWS, Darren ANGAS, John	Elected	NPSW03 BARW01	BORST, René BOSELEY, Glenys	Elected	SOUW04	
ANGAS, Michel	Elected	CORW03	BOUCHÉE, Mikki	Elected	HOLW02	
ANGOVE, Robert (Bob)	Elected	ADEW01	BOULT, Peter	Elected	NPSW05	
ANTONIOU, Dimitrios (Jim)	Licotod	WSTW04	BOUNDY, Geoff	Licolou	PLAW01	
APAP, George		ONKW02	BOURNE, Richard N.	Elected	NARA01	
ARBON, Allan	Elected	MURA01	BOUWENS, Carol	Elected	MARW03	
ATHANASIADIS, Yanni	Elected	COOW01	BOWEN, Gerry		ONKW09	
ATKINSON, Reg	Elected	SALW07	BOWEN, Mike		UNLW01	
AUSTIN, Peter		NPSW07	BOWEY, Candice	Elected	CHAW10	
BACHMANN, Fiona	Elected	WALW03	BOWMAN, Brenda Elizabeth	Elected	YORW01	
BAGSHAW, K. Glen	Elected	CORW03	BOWMAN, Kathie	Elected	ORRW01	
BAILEY, Andrew	Elected	PETW01	BOXALL, Malcolm Robert	Elected	KANW01	
BAILEY, David J.	Elected	SALW05	BOYCE, Harry William	Elected	WSTW06	
BAILEY, Dennis BAILEY, Don	Elected	PAUW06 TATW02	BRACE, John BRADBROOK, Jenny	Elected Elected	STRW01 PTAW06	
BAILEY, Ian	Elected	ADHW03	BRADLEY, Robert Wayne	Elected	GOYW02	
BAILS, Michael	Liected	MTBW02	BRAES, Mark	Elected	WATW03	
BAINES, Steve	Elected	COOW01	BRAND, Albert L.	Elected	COPW04	
BAKER, Lisa		STRW02	BRANFORD, Barbara	Elected	LEHW01	
BAKER, Marilyn	Elected	PLAA01	BRAY, Rhonda	Elected	PROW04	
BALAN, Elizabeth	Elected	NPSW01	BREN, Maria		BURW05	
BALUCH, Joy	Elected	PAUA01	BRIA, Robert	Elected	NPSW03	
BARBARO, Paul A.		TEAW02	BRIDGE, Ken		UNLW04	
BARCA, Tony	Elected	PTAW06	BRIESE, Dot L.	Elected	CLEW01	
BARNETT, Kristina M.	Elected	PROA01	BRINE, Judith	Elected	ADEW01	
BARRETT, Kate BARROWMAN, Fiona		CHAW04 CHAW08	BROCK, Geoff BROOKS, Ivan	Elected Elected	PTPW01 MITA01	
BARTLETT, Lillian	Elected	GAWW01	BROUGHAM, Pam	Elected	TUMW01	
BARTON, Pat	Liected	LACW05	BROWN, Garry Ernest	Elected	YORW01	
BASCOMBE, Mick	Elected	PTLW04	BROWN, Heather A.	Elected	UNLW04	
BASHAM, Mark	Elected	PTAW07	BROWN, Rod	Elected	ONKW06	
BASSHAM, John B.		PTLA01	BROWN, Sandra	Elected	ONKW09	
BATES, Jayne	Elected	KANW01	BROWN, Vincent Neil	Elected	MARW02	
BAXENDALE, Bill		GAWW01	BRYANT, Leith		VICW01	
BAYLISS, Brett Darren		ONKW01	BUESNEL, Graham R.		CHAW01	
BEAMES, Geoff	Elected	LACW01	BURDETT, Kevin John	Elected	KARA01	
BEARD, Henry	Elected.	PTPW01	BURGE, Eddie	Elected	CEDW01	
BEAUMONT-CLARK, Lyn	Elected	WAKW04	BURGE, Geoff		TEAW02	
BEBBINGTON, Julie BECK, Karen	Elected Elected	PLAW06 CAMW05	BURGESS, Dave BURGESS, Ian	Elected	MIDW02 BAWW01	
BECKETT, Mary	Elected	ALEW04	BURGESS, Steve	Lieotea	SALW02	
BELLUZZO, Issy	Elected	TATW01	BURTON, Brian	Elected	FRAW01	
BENGER, Don	Elected	CLAW01	BUSSENSCHUTT, Brian	Elected	COPW02	
BENGER, H. George	Elected	CLAW02	BUTCHER, Peter	Elected	TATW01	
BENNETT, David	Elected	NARW02	BUTTON, Rodney	Elected	YORW02	
BENNIE, Donna	Elected	SALW08	BYERLEE, Malcolm	Elected	ORRW01	
BIBBO, Salvatore		NPSW02	BYERS, Vanessa	Elected	YANW05	
BIERBAUM, Wolf		MARA01	BYRNE, Irene	_	BURW04	
BILLS, Graham	Elected	BURW02	CAMAC, Stan	Elected	ADHW05	
BIRCH, Les	Elected	UNLW05	CAMERON, Barbara	Elected	WATW01	
BIRNIE, Robert Burns	Elected	UNLW06	CAMPBELL, Colin	Elected	MITW06	

		Election			Election
Candidate Name	Elected	Code	Candidate Name	Elected	Code
CARLI, Dominic		YANW05	CURTIS, Marni	Elected	CHAW07
CARRICK, Bill		KAPW01	CURTIS, Milton	Elected	RENW01
CARTER, David	Flootod	SALW01	CURTIS, Stephen	Flootod	SALW06
CARTER, Tim CARUSO, Joe	Elected Elected	PETW01 SALW02	DALE, Don DALLA SANTA, Sue	Elected Elected	WAKW04 PAUW08
CARUSO, Jue CARUSO, Linda	Elected	SALW02 SALW06	DALLA SANTA, Sue DALY, Timothy Patrick	Elected	ORRW01
CARUSO, Mario	Liected	BURW04	DANIEL, Graeme Rex	Elected	RENW01
CARWANA, David	Elected	PTPW01	DANIEL, Howard	Elected	BAWW01
CASE, David	Elected	PTAW02	DANIEL, R K (Mopsy)	Elected	FLIW01
CASE, Faye	Elected	ORRW01	DANIELE, Joe	Elected	MALW03
CASHEL, Deb		CHAW03	DANTALIS, Nicki	Elected	WSTW07
CASS, Jan	Elected	LOXA01	DAVEY, Mary	Elected	YORW03
CASSIDY, Tom	Elected	WSTW02	DAVEY, Trevor	Elected	YORW01
CATFORD, Malcolm	Elected	NORW01	DAVIES, Douglas		TUMW01
CAVA, Nick	Elected	PLAW02	DAVIES, Sandy	Elected	GAWW01
CENTOFANTI, Rhonda	Elected	BERW01	DAVIS, Faye		PTLW05
CENTOFANTI, Sarah	Elected	LOXW01	DAVIS, Kitty	Clastad	NPSW07
CENTOFANTI, Tony CHAPMAN, June	Floated	CAMW02	DAVIS, Peter Woodley	Elected Elected	PTLA01 COPW03
CHAPMAN, Norm	Elected Elected	NORW03 PETW01	DAVIS, Richard DAVISON, Yvonne	Elected	GAWW01
CHAPMAN, Tom	Elected	CLAW01	DAWKINS, Helena	Elected	GAWW01
CHAPPELL, Jo	Liected	ONKA01	DAWKINS, Ross	Elected	KAPW04
CHASE, John		BERA01	DE FAZIO, Reno	Elected	NPSW07
CHATTERTON, Roland		GAWW01	de la PERRELLE, Bett		LOWW01
CHEESEMAN, Wayne Dean		CORW02	DEAKIN, Jon	Elected	HOLW03
CHENG, Linda		ADEW01	DEAKIN, Sandra	Elected	HOLW01
CHENNELL, Heather	Elected	MITW05	DECORSO, Pio	Elected	CAMW03
CHESTER, Peter		MTBW02	DEDES, John		PROA01
CHILDS, Fay	Elected	WATW04	DEER, Margaret	Elected	FLIW01
CHIRMULEY, Dilip		PROW02	DEMETRIOU, George	Elected	WSTW06
CHISMON, Graham George		VICW01	DEMETRIOU, Paul		WSTA01
CIBICH, Geoff	Elected	PTLW02	DENHOLM, Graeme	Elected	TEAW05
CLAPP, Leon	Elected	PETW01	deROHAN, Susan	Elected	KANW01
CLARK, Brian	Elected.	MURW02	Di FEDE, Giovanni (John)	Elected	CAMW03
CLARK, Denis Vincent	Elected	NORW01	DIBBEN, Warren Frederick		GAWW01
CLARK, Geoffrey	Elected Elected	PAUW01 LOXW01	DICKER, Ray DICKSON, Lachlan		SALW05 VICW01
CLARK, George A. CLARK, Grant	Elected	MITW02	DISNEY, Rosalie		BURW01
CLARKE, John	Elected	WATW03	DIXON, Ashley	Elected	PROW02
CLARKE, Kestie	Licotod	PLAW03	DIXON, Peter William	Elected	HOLW01
CLAYTON, Barry		HOLW02	DOCKERTY, Michael	2100100	SALW01
CLIFT, Valma Sarah	Elected	YORW02	DODD, Sandra		CEDW01
CLOTHIER, Geoff		MURA01	DODDS, Tim	Elected	CHAW04
COBBLEDICK, Bill	Elected	NARW02	DOECKE, Colin		RENW01
COLE, Mike		BERW01	DOLLING, Dean	Elected	BAWW02
COLLINS, Brian	Elected	GRAW06	DONLEY, Bob	Elected	MARW03
COLLINS, Christopher	Elected	BURW04	DONNELLAN, Kath	Elected	FLIW01
COLLINS, Peter		SALW06	DOTTORE, Carlo	Elected	NPSW04
COMAS, Mark	Elected	CEDW01	DOWDELL, Allan Roy		MTGW03
CONNOR, Cheryl	Elected	MARW04	DREWETT, Jennifer Anne		CAMW05
CONNOR, Glenda	Elected	ALEW01	DRINKELL, Owen	Flootod	MTGW02
CONSTANTINE, Dale COOK, Greg	Elected	UNLW01 CLEW01	DRY, Stephen L DUFFIELD, Chris	Elected	PTLW05 BARW01
COOK, Greg COOK, Jeff	Elected Elected	YORW02	DUFFY, Peter James	Elected	CEDA01
COOKSLEY, (W.J.) Bill	Elected	ADHA01	DUNCAN, Julie	Elected	CHAW06
COOMBE, Howie	Licotod	ADHW02	DUNCAN-TIVER, Paula	Licotod	GOYW01
COOPER, Jack		MTBW02	DUNN, Dean A.	Elected	TUMW01
COOPER, Liz	Elected	VICW01	DUNN, Rosemary F.	Elected	CLAW02
COPELAND, Ross	Elected	LOXW01	DUNNETT, Colin	Elected	ONKW02
COSTANZO, Emilio		WSTW06	DURDEN, Jim	Elected	CAMA02
COTTON, Bernhard		CHAW06	DURWARD, Rob	Elected	MARW04
COTTON, John	Elected	SALW03	EARLE, Scott	Elected	FRAW01
COULTHARD, Gordon		PAUW01	EASTICK, Bruce Charles		GAWA01
COUZENS, Ashley		VICW01	EDLINGTON, Jim	Elected	YORW03
COX, Simon	Elected	WATW02	EDMUNDS, Damon	Elected	STRW01
CRAIG, Andrew	Elected	PLAW03	EDWARDS, Allan J.	Elected	CLEW01
CREE, David		NPSW01	EDWARDS, Patricia Ann	Elected	SALW05
CREEK, Robert	Floated	ALEW01	EDWARDS, Rod	Elected	HOLW04
CROCI, John Alexander	Elected Elected	PTAW04 BURW05	EGLINTON, Bernie EIFFE, Annette	Elected	MTBA01 ADEA01
CROMPTON, Barbara CROMPTON, John	Elected	VICA01	ELLEWAY, Eddie	Elected	FRAW01
CROSSING, David	Elected	WSTW02	ELLEWAY, Eddle ELLIS, Robert F.	Elected	MTRW02
CROWE, Greg		WSTW02	ENGLAND, Bob	Elected	MURW02
CUNNINGHAM, Col	Elected	ONKW08	ENGLAND, Chris	Elected	LACW02
CURNOW, Les		WSTW07	ENGLISH, Teri		VICW01
,			• , -		

Candidate Name	Elected	Election Code	Candidate Name	Elected	Election Code
ERWIN, Doreen Ann	Elected	ONKW09	GOODALL, Brian	Elected	SALW0
ESPOSITO, Neil	2.00.00	CHAW03	GOODENOUGH, Tom	2.00.00	PTPW0
EVANS, Doug	Elected	YANW06	GOOLEY, Coral	Elected	PLAW0
EVANS, Haydn	Elected	CHAW08	GOULTER, Gerry T.	Elected	MALW04
EVANS, Margaret McLean	Elected	BERA01	GOWER, Rosemary	Elected	BERW0
EVANS, Stan	Elected	ADHW02	GRAHAM, Peter	Elected	GAWW0
EWENS, Kay Lorraine	Elected	VICW01	GRANOZIO, Connie	Elected	NPSW03
EYNDHOVEN, John		PLAW01	GRANT, Dick		ROBA0
FABBIAN, Lui	Elected	MURW03	GRANT, Robert Hugh	Elected	CHAW0
FABRICI, Rudi	Elected	MALW04	GRAY, Cecil		PTAW02
FAIRBAIRN, James Cook	Elected	CORW01	GRAY, Graham	Elected	ROBW0
FANTASIA, Amerigo (Curley)		WSTW01	GREAGEN, Phil	Elected	PAUW0
FEDERICO, Joe		PLAW03	GREINER, Wendy	Elected	BURA0
FEGAN, Terry		MURW02	GRIBBLE, Graham E.	Elected	LACW0
FERDINANDS, Kingsley		HOLA01	GRIFFIN, Barry	Elected	ALEW0
FERGUSON, Ann Shirley	Elected	MTBW02	GRIMM, Elaine	Elected	MITWO
FERGUSON, Arthur (Artie)		ONKW04	GRITTON, Maurie	Elected	WATW0
FERGUSON, Don	Elected	WATA01	GUNN, lan	Elected	STRW0
FERRAO, Gerard	Elected	CHAW01	GUSCOTT, Ray		PTAW0
FIELD, Dianne Patricia	Elected	GAWW01	HABNER, David L	Elected	ELLW02
FIORAVANTI, Laurie	Elected	NPSA01	HADDY, Brian		MTBW02
FISHER, Robert John		PTAW06	HAESE, Kevin	Elected	TUMW0
FISHER, Stephen Edward	Elected	MITW02	HAESE, Rosalie	Elected	WSTW0
FITZPATRICK, Jim		CHAW04	HAIG, Tom		MURA0
FLABOURIS, Nick		WSTW07	HALDANE, David	Elected	PTPW0
FLAHERTY, Tim	Elected	ONKW03	HALL, Phillip	Elected	CHAW09
FLAVEL, Jody	Elected	LOXW01	HALL, Val	Elected	ADHW04
FLETCHER, Barry	Elected	BERW01	HALLWOOD, George	Elected	CAMA02
FLETCHER, Trevor	Elected	ONKW08	HAMLYN, Dianne	Elected	KIMW0
FLINT, Evan Roy	Elected	LACW05	HAMMOND, Wally	Elected	MIDW0
FORBES, Greg		RENW01	HANCOCK, Gordon	Elected	SOUWO
FORD, Bill	Elected	LOWW01	HANCOCK, Margaret		YANW04
FORREST, Mike		CORW02	HANLEY, Raelene		COOM0
FORTH, Mark	Elected	WALW02	HANNAFORD, Don	Elected	CLAW02
FOSTER-JONES, Rod		BURW04	HANNAGAN, Patrick James		BARW01
FRANCES, Ian		WSTW06	HANNAGAN, Sue	Elected	CLAW0 ²
FRASER, Stewart		MTBW03	HANSEN, Patrick	Elected	PTAW01
FREAK, Brian Noel	Elected	CHAW08	HARBISON, Michael J. H.	Elected	ADEW01
FREER, Shirley	Elected	MTRW04	HARDS, Colin Alexander		PTPW01
FRICK, Kelvin H.	Elected	MTRW03	HARRIS, Allen	Elected	PROW0
FROLING, Tim	Elected	ORRW01	HARRIS, Peter	Elected	BURWO
FROST, Geoff	Elected	YORW02	HART, Cathryn	Elected	MITW0
FROST, lan (Fred)		COPW01	HARTWIG, Merv H.	Elected	LOXW0
FROST, Margaret		COPW03	HARVIE, Don		CHAW06
FULLER, Ross	Elected	STRW02	HASKETT, Carolyn	Elected	KIMW01
FURNELL, Jim	Elected	BARW01	HATCHARD, Micah S.		TEAW02
FYFE, Natalie	Elected	KAPW04	HAUSCHILD, Don	Elected	CLEW0
GADALETA, Dino	Elected	PTPW01	HAY, Albert		GRAW03
GALANTI, Max		CHAW08	HAYDEN, Matthew	Elected	PLAW03
GALE, R.J.(Bill)		ADHA01	HAYES, Anne	Elected	ROBA0
GALLASCH, Gordon	Elected	TEAW04	HAYWARD, Richard	Elected	ADEW0
GAMBLE, Bruce	Elected	MTBW02	HEALEY, George	Elected	ADHW02
GAMEAU, Margaret	Elected	MALW03	HEATH, Christine	Elected	PTLW04
GARDNER, Malcolm	Flores	BERW01	HEDGES, Alan	Elected	WALW0
GARRETT, Clint	Elected	WHYA02	HEIN, Liz	Elected	KANW0
GARRISON, Chris	Elected	GRAW05	HELEY, Shane	-	PLAW04
GELLIE, Christopher	Elected	MITW04	HENDRYX, Andy	Elected	YORW0
GELLING, Tony		VICW01	HENSCHKE, Brenton Leslie		PLAW0
GERRARD, Paul		BURW05	HERBERT, Glenn		BAWW0
GERSCHWITZ, Fred	Elected	STRW02	HERDE, Rod	Elected	CLEW0
GHENT, Stuart Wilson	Elected	CHAW02	HERRAMAN, Joan	Elected	MARW0
GIBBINGS, Wayne		ADHA01	HEYES, Brian		VICW0
GILBERT, Ray	Elected	ONKA01	HEYNE, Ken	Elected	NARW02
GILBERT, Rob	Elected	BURW02	HIBBLE, Ross E.	Elected	TUMW01
GILBERTSON, Tanya Joanne	Elected	GRAW01	HICKS, Daryl		SALA01
GILES, Geoff	Elected	TUMW01	HICKS, J.B.		COPW04
GILES, Ian	Elected	GRAW01	HILL, Dean	Elected	WAKW03
GILL, Adrian (Gilly)	Elected	GOYW02	HILL, Gwyn Paul		VICW0
GILL, Betty	Elected	SALW01	HILL, Les	Elected	BERW0
GILL, John	Elected	WALW01	HILL, Mary		GAWW0
GILL, Pauline		PLAW02	HILLIER, Andrew	Elected	BURW0
GILLETT-FERGUSON, Judy	Elected	GAWW01	HITCH, Neville	Elected	MTRW0
GLAZBROOK, Mark		WSTW01	HOBBS, Mike	Elected	KANW0
GODFREY, Dean Herbert	Elected	MALW04	HOCKADAY, Mary		PTLW0
GOLDSTONE, Fred		CAMW02	HOCKLEY, Rodney M.	Elected	SALW08

Candidate Name	Elected	Election Code	Candidate Name	Elected	Electi Co
HODGE, Merton	Elected	WHYW01	KEEN, Terry-Anne	Elected	MALV
HOEBEE, Eldert	Liected	MITW04	KEENAN, Michael	Elected	UNL
IOFFRICHTER, Jon	Elected	CEDW01	KELLER, Denis	Elected	GOYV
OLLANDS, Garry	2.00104	PTLW04	KELLETT, Patsy	2.001.00	GAWV
IOLMAN, John		BURW06	KELLOCK, Graham M.	Elected	GOYV
OLT, Peter	Elected	HOLW04	KELLY, Glen	Elected	SOUV
OOD, David		NARA01	KELLY, Grant		BARV
OOPMANN, Elizabeth (Libby)	Elected	BARW01	KELLY, Janice	Elected	KAN
ORNHARDT, Kim	Elected	WHYA02	KEMP, John	Elected	ADHV
ORNSEY, Robert	Elected	KAPW01	KENNEDY, John	Elected	CAM
DROBIN, Andrew Stuart		CHAW07	KENNETT, Joan Lorraine	Elected	WAK\
DSEASON-SMITH, Maxwell		NPSW02	KENT, lan		STR\
DUNSLOW, Ralph		HOLW03	KERLEY, Dean R.		LOX
DWARD, Rob	Elected	KAPW02	KERLEY, Jeff		BAW\
DWELL, Richard James	Elected	WATW04	KERLEY, Leonie	Elected	BAW\
DWIE, Margaret	Elected	RENW01	KERLEY, Trevor	Elected	KAR\
DWIESON, Benjamin James		HOLW03	KERSHAW, Hollie		BUR\
OWLAND, John H.	Elected	CHAW03	KING, Judi	Elected	COR
JANG, Alfred	Elected	ADEA01	KING, Trevor Allan		PTA\
JDSON, Avon	Elected	WAKW03	KIRKHOPE, Lynne Yvonne	Elected	SAL
JDSON, Barrie	Elected	MTGW01	KLAEBE-LY, Cathryn (Gabriella)		CAM
JDSON, Mike	Elected	UNLW02	KLEANTHI, Effy	Elected	NPS
JDSON, Vicki	Elected	TEAW02	KLEMICH, Helena		TAT
JGHES, Eddie	Elected	WHYA02	KLEMM, R. S.		KAP
JLL, Bruce W.		MARA01	KLUGE, Mike	Elected	MID'
JMPHREY, Shirley		BARW01	KNIGHT, Kevin J.	Elected	TEA
JMPHRIES, Moira P. Clare		MITW06	KNIPE, Heather	Elected	MID
JNT, Leath		ONKW01	KOCH, Denis John		CAM
JNT, Peter R.	Elected	BERW01	KOCH, John	Elected	CLA
JNT, Wendy	Elected	YANW02	KOUMI, John		UNL
JRN, Brian	Elected	BARA01	KULSHRESTHA, Devendra		MAR
JTCHISON, Colleen	Elected	PAUW05	LAMOND, David John	Elected	WAK
JTTON, Leon		VICW01	LAMOND, Peter	Elected	GRA'
NCO, Joe		CHAW06	LANE, Pat	Elected	MTG
GHAM, Janet	Elected	ROBW02	LANGE, Jim		STR
VINE, Roger Stuart	Elected	MTBW03	LANGE, Mark John		CED
VING, Ann	Elected	SALW04	LANGER, Josef	Elected	TEA
CKA, Patricia	Elected	CLAA01	LAPIDGE, Anthony John	Elected	UNL
CKSON, Judith A.	Elected	CLEW01	LASLETT, Len	Elected	GRA
COBS, Rex		CORW01	LAWRENCE, Graham		WHY
COBSEN, Jim		BURA01	LAWRENCE, Julie		CHA
ENSCH, Neville Ross	Elected	CORW02	LAWRIE, Bob	Elected	TUM
MES, D. W. (Jim)	Elected	NARW01	LAWSON, Nanette	Elected	MIT
MES, Jonathan		COOA01	LAYZELL, Paul		ROB
MIESON, William	Elected	ONKW04	LEDO, Bruce		WHY
NSON, Peter	Elected	KAPW01	LEES, Brian	Elected	TEA
RELL, Derron J.		MITW01	LEGG, John	Elected	PTP
RRETT, Geoff	Elected	ALEW02	LEGOE. John	Elected	LAC
FFREE, David	Elected	MTGW03	LEHMANN, Margaret	Elected	BAR
ISMAN, Cheryl		PLAW01	LEHMANN, Tony	Elected	KIM
NKINS, Jack	Elected	TUMW01	LePOIDEVIN, Leslie V.	Elected	SAL
NNER, Paul	Elected	MTGW01	LEUE, Gordon	Elected	MTR'
NNINGS, Graham	Elected	CAMW05	LEUE, Peter Kym	Elected	TEA
NNINGS, Reece	50.00	WSTA01	LEVITT, Don	Elected	PLA
HANSEN, Bruce	Elected	PTAW01	LEWIS, Don		CHA
HNSON, Brian		MURA01	LEWIS, Felicity-Ann	Elected	MAR
HNSON, Chris	Elected	NARW01	LEYLAND, Kath	Elected	MUR
HNSON, Cobbie		KAPW02	LIANG, Larry		CHA
HNSON, Errol Leslie	Elected	TATW01	LIAPIS, Steve Soteres	Elected	CAM
HNSON, Trevor	2.00104	TEAW04	LIESCHKE, Andrew	2.00.00	WST
HNSTON, Lillian		YANW04	LILLECRAPP, Roger Malcolm	Elected	MID
HNSTONE, Rodney		PTAA01	LIMBERT, Greg	Elected	CED
NES, Allan		PTAW07	LINDNER, John		WST
NES, Joyce Mary		KAPW01	LINDNER, John	Elected	MID
NES, Stephen Edward	Elected	MALW01	LINDSAY, Tex	Elected	MTB'
RDAN, Rex		WHYA02	LINDSELL, Martin		PLA
RDAN, Ted	Elected	MTGW04	LINKEVICS, Ray		ADH'
OYCE, William James	Elected	ADHW05	LITTLE, Shirley	Elected	GRA
RGS, Desirée	Elected	TUMW01	LOADER, Matthew	Elected	TEA
DEN, Tony	Elected	FRAW01	LOCK, Verna	Elected	YOR'
AEDING, Kevin	LIGUIGU	WSTW05	LOESER, Keith	Lieuteu	VIC
AESLER, Troy	Elected	FLIW01	LONGMIRE, Christine		PTP
	Elected			Floated	
AIN, Rosemary	Elected	WATW01	LOVEDAY Jan	Elected	NOR\
ANAKARIS, Bill		BERW01	LOVEDAY, Jan		ADH\
AYSER, Margaretq	Elected	KIMW01	LOVETT, Judith	Elected	NPS\

		Election			Elect
Candidate Name	Elected	Code	Candidate Name	Elected	Co
OVIS, Steve		KANW01	McLEOD, Donald		MARV
OW, Julie	Elected	LOWW01	McLEOD, Jeannie	Elected	SOUV
UCKRAFT, Warren	Elected	ORRW01	McLUSKEY, Johanna	Elected	PTA
JFF, Isvari	Elected	COOW01	McMAHON, Jim	Elected	ELLV
JSCOMBE, Ned	Elected	LEHW01	McMAHON, John	Elected	BARV
JSH, Cheryl	Elected	HOLW02	McPHERSON, Donald F.	Elected	NORV
/KKE, David	Elected	BARW01	MEGAW, Tom	Elected	GRAV
ON, Reg	Elected	LACW03	MELICK, Jenni	Elected	BUR
ACASKILL, Pat	Elected	HOLW01	MERRITT, Bob		WHY
acDONALD, Jamie John	Elected	PTPW01	MESCHINO, Carlo		CHA
ACDONALD, Peter	- 141	MITW02	MICHELL, Rosslyn P.	Elected	CED/
ACKIE, Greg	Elected	ADEW01	MICHELMORE, Deane H.	Elected	VIC\
ACMILLAN, Duncan	Elected Elected	PLAW06	MILLER, Allison	Elected	CHA
ADIGAN, Ken	Elected	PTPA01	MILLINGTON, Pat	Elected	BER\ TEA\
AFRICI, Frank		PAUW04 ADEA01	MILTON, Tom	Elected	PRO
AGASDI, Cris	Elected		MITCHELL, Kate		
AGERS, Andrew Steven		PROW03	MITCHELL, Matthew	Elected	PRO
AGOR, John	Elected	PTPW01	MITTIGA, Domenico		WST
AGRO, Suzanne	Elected	MALW03	MOFFATT, Sheila	- 141	PTA
AHER, Kyam		ADEW01	MOLONEY, Brendan Joseph	Elected	YOR
AIO, Nicholas	FI4 1	PROW03	MOODY, Michael		KAP
AITLAND, James	Elected	WAKA01	MOORE, Evonne	FI	NPS
ALABELLO, Joe	F	NPSW04	MOORE, Heather	Elected	COR
ALLIOTIS, Eric	Elected	COOA01	MOORMAN, Keith T.	Elected	MAR
ALONE, Paul	Elected	WALW02	MORAN, Anne	Elected	ADE
ALTHOUSE, Margaret	Elected	TATW02	MORAN, Mark	 .	PTA
ANGOS, Arthur C.	Elected	WSTW03	MORGAN, Allan	Elected	PAU
ANN, Ian R.	Elected	MIDA01	MORGAN, Allan William	Elected	PET
ANNERS, Chris M.		BAWW01	MORITZ, Steve		MUR
ANNION, John Francis	Elected	ORRW01	MORRIS, Mick	Elected	PLA'
ANSER, Arthur J.	Elected	BERW01	MOSEY, Warren S.	Elected	GOY
ANSER, Lance		NPSW05	MULVIHILL, Tom		PTL
ANSON, Rex		ONKW05	MURDOCH, Bill	Elected	KAR
APLE, Carole		LOXW01	MURRAY, Andrew	Elected	ADH'
ARKS, Stephen		BERW01	MURRAY, Bill	Elected	WAT
ARSHALL, Bob	Elected	MITW06	MURRAY, Pauline Ruth		GAW'
ARSHALL, Steven Edward (Ted)		CORW02	MUSOLINO, Dino	Elected	PLA'
ARTIN, Carol	Elected	PTAW05	MUSSARED, Fran	Elected	PRO'
ARTIN, Geoffrey	Elected	ALEW04	MUSTARD, Ross		MID'
ARTIN, Jim	Elected	YANW05	NADILO, Brian	Elected	HOL
ARTIN, Pauline Amie		WSTW02	NASH, Sharon V.	Elected	ONK
ASTROSAVAS, Bevin	Elected	CEDW01	NASSIG, Marino	Elected	TEA'
ATHESON, Charles		KANW01	NATTRASS, Neville G.	Elected	REN'
ATHEWS, Bruce	Elected	KIMW01	NAUMANN, Joe A.		VIC)
ATHWIN, John	Elected	HOLW04	NEEDHAM, Peter E.		HOL
ATTEY, S. Peter	Elected	GOYW01	NEINDORF, Edward A.	Elected	KAR'
ATTHEWS, David	Elected	WSTW04	NELSON, Ron	Elected	ADH'
ATTHEWS, Joe	Elected	NARW02	NELSSON, Josie	Elected	BER'
ATTNER, Peter Kevin	Elected	CORW01	NETTLETON, Daryl		SAL
ATZICK, Jeanne	Elected	CAMW04	NEWALL, Jim		PRC
AYLIN, Mike	Elected	COOW01	NEWALL, Timothy	Elected	PRO
AYNARD, Leslie John	Elected	SOUW02	NGO, Tung	Elected	PTA
AYWALD, Dean	Elected	LOXW01	NICHOLLS, Peter	Elected	PTA'
GOWAN, James	Elected	UNLW03	NICHOLSON, Jack		YAN'
ANANEY, Terry	Elected	ALEW03	NICKOLLS, Allen	Elected	MID
AULIFFE, Trish	Elected	RENW01	NICKOLLS, Jeff	Elected	SOU
BRIDE, Gregory (Greg)		PTAW07	NICOL, Margaret	Elected	CAM
BRIDE, Keith	Elected	LACW01	NIOTIS, Judi	Elected	COP
cCARTHY, Kevin	Elected	PTAW07	NOONAN, Sondra	Elected	BER'
CARTY, Douglas		MTBW03	NORRIS, Bob	Elected	FRA
COLL, Maureen		FLIW01	NORRIS, Julie Ann	Elected	PLA
CORMACK, Aidan	Elected	STRW02	NORTON. Alan C.	Elected	HOL
DERMOTT, Heather		HOLW01	NOTTLE, Barry John	Elected	WAK
DONNELL, Don	Elected	MTGA01	NOTTLE, Dean	Elected	KAR
GOVERN, Bill		BURW02	NULTY, Bruce	Elected	LAC
cGOWAN, John		PTAW03	O'BRIEN, Joy L.	Elected	BUR'
CHUGH, Kym	Elected	ALEA01	O'KELLY, Michael	Licoted	BUR'
cHUGH, Max	Elected	FLIA01	O'MAHONEY, Damien		CHA'
cILWRAITH, Ross	Elected	CAMW01	O'REILLY, Max	Elected	PLA
	Liected	ONKW03	O'RIELLEY, Annette	Elected	
cINNES, John					WST
cKAY, Kym	Elected	WSTW04	OAKES, Alan	Elected	ONK
cKAY, Peter Robert	Elected	PTAW05	OATES, Jean	Elected	WHY
cKERLIE, Trevor D.	Elected	MTRW02	OBST, Julie	Elected	LAC
cLEAN, Trish	Elected	SOUW05	ODGERS, Lee-Anne	Elected	CHA
/IcLELLAN, Jan	Elected	TATW01	OEHME, Keith		NPS\

		Election			Election
Candidate Name	Elected	Code	Candidate Name	Elected	Code
OLSEN, Richard (Dick) Thomas	Elected	CHAW06	PUCEK, Darko		CAMW04
ORMOND, Bruce		CHAW05	PULLEN, Leon	Elected	BARW01
OSBORNE, Michael Wayne	-	WATW01	PURDOM, Lesley	Elected	TEAA01
OSIS, Zig	Elected	WATW03	PYCROFT, Chris	Elected	PAUW09
OSTERSTOCK, Mark OTTENS, Darryl	Elected Elected	TEAW02 WAKW01	PYNOR, Martin QUALMANN, Brenton David	Elected Elected	CLAW01 CORW02
OWEN, Trevor Neil	Elected	WSTW03	QUINN, Jim	Elected	GOYW02
OXER, Barry	Licotod	ONKA01	RAE, Anthony (Tony)	Licotod	WATW03
OZOLINS, Modris	Elected	FLIW01	RAGLESS, John	Elected	GAWW01
PALESY, Ralph	Elected	MTBW01	RAMAGE, Nic		CHAW09
PALK, Leni	Elected	BURW03	RAMKE, John	Elected	SOUW02
PALMER, Garth Robert	Elected	WSTW05	RAMMELL, Chris		MALW04
PANAGARIS, Peter	- 1	TEAA01	RAMMELL, Sheila		MALW04
PAPAGEORGIOU, Jack	Elected	RENW01 WHYA02	RAMPLING, Paul Thomas		HOLW04 LACW01
PAPPS, Graham PARKER, Jillian H.	Elected	PTLW01	RANDALL, Tom RANKINE, Brett W.		CHAW10
PARKER, John	Liected	ONKW02	RAPAIC, Boro	Elected	COOW01
PARKER, Rae	Elected	VICW01	RAPTIS, Stavroula	2.00.00	PROW03
PARKYN, Colin	Elected	ORRW01	RAU, Anna	Elected	CHAW01
PARNELL, John W.S.	Elected	ORRW01	RAYNER, Trevor Gordon	Elected	NARW01
PARRISH, K.J.	Elected	WAKW02	READ, Garry J.		BURW06
PARSLOW, Darryl	Elected	ONKW08	READE, Tony	Elected	WALW03
PARSONS, David L.	Elected	MALW02	REARDON, Shiralee	Elected	SALW04
PASALIDIS, Isaac	Elected Elected	NPSW01	REARDON, Wayne	Elected	KAPW03
PASCHKE, David Charles Henry PASTOK, Julie	Elected	ADHW05 GAWW01	REEDMAN, Peter REESE, Jim	Elected Elected	ALEW07 GOYW04
PAYNE, Yvonne	Elected	LEHW01	REICHSTEIN, Lynette	Elected	KAPW02
PEARCE, John	Licotod	ADEW01	REYNOLDS, Allan	Elected	PTLW05
PEARSON, Bruce	Elected	MURW02	RICH, John	Elected	WALA01
PEARSON, Hugh H.	Elected	MTGA02	RICHARDS, Ken		WSTW01
PEARSON, Ian J.W.	Elected	TUMW01	RICHARDS, Mark		WHYA02
PEAT, Richard	Elected	ONKW02	RICHARDSON, Daniel		PTAW06
PEDERICK, Anthony Maxwell	Elected	WALW02	RICHARDSON, Robert George	Elected	PTLW01
PEGLER, Don	Elected	GRAW06	RICHTER, Marion	Elected	YANW02
PELTON, John PENGILLY, Michael Redding	Elected Elected	PETW01 KANW01	RICHTER, Rob RIDGWAY, Richard Wakefield	Elected Elected	GAWW01 ELLW02
PENNIMENT, Diana	Elected	TATW01	RIGGS, Neville	Elected	VICW01
PERRYMAN, Steve	Elected	MTGA02	ROBERTS, Paul F.	2.00.00	ONKW02
PERSELLO, Jan	Elected	MTGW02	ROBERTSON, Janet F.		LOWW01
PETCH, John	Elected	LOXW01	ROBIN, Heather	Elected	PTLW02
PETERS, A. Boyd		UNLW03	ROBINSON, Merv	Elected	NORW01
PETERS, Gary	Elected	LACW01	ROGERS, Barry		PLAW03
PETERSON, Norman	Elected	MIDW03	ROGERS, Jim	Elected	KAPW03
PFEIFFER, Neville Kenneth PFEIFFER, Rodney Peter	Elected	SOUW01 LOXW01	ROGERS, John R. ROGERS, Nathan	Elected	LOWW01 MTBW02
PFITZNER, Donald Bruce	Elected	GOYW04	ROLLOND, Ken	Elected	HOLW02
PFITZNER, Jeff	Elected	KARW02	ROMANO, Maddalena	2.00.00	TEAW06
PHILLIPS, Bernie	Elected	CHAW04	ROOCKE, Trevor Clarence	Elected	MTRW04
PICARD, Michael Anthony		MALW02	ROONEY, Brian Dennis	Elected	BAWW01
PICCOLO, Tony	Elected	GAWA01	ROSENBERG, Lorraine F.	Elected	ONKW02
PICKERT, Geoff	Elected	WHYW03	ROSS, Ian	Elected	BARW01
PIERSON, Christine	Elected	NPSW07	ROSS, John	Elected	TATW01
PILKINGTON, Damien PILKINGTON, John	Elected Elected	SALW02 WSTW01	ROSSIS, Arnie ROTHE, Allen	Elected	ADEA01 MTBW03
PINE, Graham	Liected	ONKW08	ROWE, David	Elected	MITW01
PINNEGAR, Matt		SALW01	ROWLAND, Bill	Elected	ONKW04
PINTO, John	Elected	CHAW07	RUNDLE, Geoff		NPSW07
PITMAN, Colin		BURW04	RUSSELL, Eric	Elected	PTLW03
PITTARD, Mary-Ann		GRAW01	RUSSELL, Ruth	Elected	TEAW04
PLEW, Sandra		WHYW03	RYAN, Dennis	Elected	PLAW05
POLITO, Antonio	Elected	WSTW07	RYAN, Terry	Elected	KAPW02
POLLITT, Robert lan POLLOCK, Jim	Elected	BARW01 WHYW02	SABEL, John SALAMAN, Rufus	Elected	KANW01 UNLW01
POPE, Barbara	Elected	KARW01	SALAMON, Peter	Liected	PLAW05
POPE, Margaret	Elected	COPW04	SANDERS, Fred		MURW02
PORTER, Darren G.	2.001.00	VICW01	SANDERSON, John	Elected	MITW03
POTTER, Rod	Elected	ALEW03	SANDERSON, John	Elected	YANW01
POTTER, Tim	Elected	ADHW04	SANDLAND, John	Elected	PETW01
PREECE, Bruce		CAMW02	SANGSTER, Rob		UNLW06
PRESGRAVE, Anthony Deane		ALEW07	SANKEY, Brian		TEAW02
PRICE, Date	Elooto d	COOW01	SANTUCCI, Rick		WHYW04
PRICE, Dene PRIOR, Max	Elected	COPW01 NORW01	SAVA, Charles SAYERS, Ken		NPSW06 MIDW04
PRITCHARD, Michael		MITW01	SCALZI, Jack	Elected	NPSW04
PSEVDOS, Spiros Pip		UNLA01	SCALZI, Peter		CAMW01
• •			:		

Candidata Nama					CIECIION
Candidate Name	Elected	Election Code	Candidate Name	Elected	Election Code
SCHAFFARZ, Doris		WHYW01	SPRAGG, Bill	Elected	ADHW03
SCHEIDE, Gunter	Elected	WHYW02	SPRINGBETT, Heather		WHYW03
SCHERER, George	Elected.	CAMW01	SQUIRES, Tina		CORW02
SCHILLER, Paul A. SCHKABARYN, T.	Elected Elected	GOYW04 BAWW02	STAKER, Clarke STANBURY, Richard (Chard)	Elected	MARW03 TATW02
SCHLEIN, Malcolm	Elected	YANW04	STANHOPE, David	Elected	ROBW02
SCHMAAL, Natalie	Elected	KAPW03	STANLEY, Ann	Elected	PTPW01
SCHMIDT, David John	Elected	KIMW01	STASINOWSKY, Leon	Elected	LOXW01
SCHMIDT, H. Bruce	Elected	COPW03	STEGMEYER, Dirk		MURW01
SCHMIDT, Ivar	Elected	MTBW03	STEINBORNER, Keith	Elected	MURW02 YANW04
SCHMIDT, Max SCHNELL, Bob	Elected	RENW01 UNLW04	STEINWEDEL, Trevor STEVENS, Maureen Harman	Elected	COPW01
SCHOLZ, Eleanor	Elected	LEHW01	STEVENS, Mike	Licoted	PLAW03
SCHOLZ, Tim	Elected	LEHW01	STEWART, Barrie	Elected	BARW01
SCHREIBER, Greg	Elected	STRW01	STEWART, Richard		RENW01
SCHUBERT, Clem	Elected	MURW01	STIVAHTARIS, Micheal	-	BERW01
SCHUBERT, Scott	Elected	VICW01	STOCK, Frank	Elected Elected	PROA02
SCHULTZ, Helen SCHULZE, Robert	Elected Elected	NARW02 YORA01	STOCK, Mike STOJANOVSKI, Rose	Elected	PTAW05 MALW03
SCHUTTLOFFEL, Wayne	Elected	FLIW01	STOKES, Lyn	Elected	MTBW01
SCHWARTZ, Kelvin	Elected	CLAW02	STOKES-THOMPSON, Frederick		PLAW06
SCOBIE, Keith L.	Elected	CORW03	STOVELL, Susan	Elected	WHYW01
SCOTT, Dave		KAPW02	STRATTON, Ken		LACW01
SCOTT, Rod		COOW01	STRAUSS, Rachel		PLAW02
SCRIVEN, James John SEAGER, Michael	Elected	WHYA02 BARW01	STROTHER, Roger STRUDWICKE, Marcus	Elected	CORW03 MALW02
SENIOR, Clem	Elected	MARW03	SULLIVAN, Craig Vincent	Elected	PTPW01
SENIOR, Dr. David	Elected	ROBW02	SULLIVAN, Laurie	Elected	GOYW01
SERT, Adnan		MURW01	SUMMERS, Carol	Elected	ONKW01
SEXTON, Robert	Elected	SOUW01	SUMMERS, Stormy		ADEA01
SHACKLEFORD, Murray		ORRW01	SUMMERTON, B.J. (Tom)	Elected	MALW04
SHANAHAN, Des	Elected	KAPA01	SUTTON, Enid	Elected	VICW01
SHARP, Sandra SHAW, Iris	Elected Elected	ONKW01 PLAW05	SUTTON, Phil SWIDERCZUK, Dariusz J.	Elected	PTAW01 HOLW03
SHELTON, Roscoe	Licotod	ADEW01	SYKES, Paul	Elected	CHAW03
SHELTON, Stan	Elected	COOW01	TAGGART, Rodger		YANW02
SHEMMELD, Mick	Elected	BARW01	TAHENY, Denis	Elected	YORW03
SHEPHERD, George		BURW06	TALBOT, Roslyn	Elected	COPW01
SHERIDAN, Helen		KANW01	TANNER, Bob	Elected	CORW03
SHIPP, Ron SHORNE, Dorothy	Elected	UNLW04 NPSW02	TATE, Petrina TAYLOR, A.C. (Bert)	Elected	HOLW02 ADEW01
SHUTE, John	Elected	FLIW01	TAYLOR, Alan	Licoted	BURA01
SICKERDICK, Andrew	Elected	SALW03	TAYLOR, Brian	Elected	MIDW01
SIEMERS, John		ALEA01	TAYLOR, Chris		CHAA01
SIEMERS, Sioux	- · ·	TEAW03	TAYLOR, Darnley H.G.	Elected	RENW01
SIMES, Frances SIMES, Grant M.	Elected	LOXW01 ONKW01	TAYLOR, Leone TAYLOR, Rob		ADHA01 CHAW04
SIMMONS, Georgie	Elected	BAWW01	TELFER, Raelene June	Elected	HOLW02
SIMMONS, Keith	Elected	MURW03	TELFORD, Anni	Licotod	PTAW02
SIMMONS, Paul	Elected	CORW02	TER BOGT, Harry	Elected	RENW01
SIMOUNDS, Michael Wayne	Elected	BAWW02	TESKE, Paul	Elected	MTGW02
SIMPER, Stan	Elected	GOYW04	THOM, Brian	Elected	GAWW01
SIMS, Garry		NORW01	THOMAS, Malcolm Dean Garfield THOMAS, Paul David Kyffin	Elected	NORW01
SINCLAIR, John C. SIVIOUR, Sturt	Elected	WATA01 ELLW02	THOMAS, Paul David Kyllill THOMAS, Rod	Elected Elected	COPA01 RENA01
SIZE, Margaret	Elected	KARW04	THOMAS, Sharon	Licoted	LOWW01
SKEVINGTON, Mike	Elected	KAPW03	THOMPSON, Bryan	Elected	FRAW01
SKEWES, lan D.	Elected	GAWW01	THOMPSON, Morrie		ADEW01
SLATTERY, Vincent M.	Elected	CEDW01	THOMSON, Malcolm		YORA01
SMART, Russell Clyma		PTPW01	THORNE, Richard	Elected	UNLW06
SMERNOS, Peter SMITH, Graham Neil	Elected	NPSW02 KANW01	THYER, Peter TILLER, Maurice G.	Elected Elected	LOWW01 WAKW03
SMITH, John Anthony	Elected	ORRW01	TILSNER, Margaret Rose	Elected	PTLW03
SMITH, John Donald	Elected	WHYA01	TIPPER, Denise	Elected	UNLW02
SMITH, Kym		UNLW06	TONKIN, Tommy	Elected	COPW03
SMITH, Les	- 1 · ·	MIDW03	TOWNSEND, David	Elected	MIDW05
SMITH, Peter R.	Elected	MIDW01	TRAFFORD, John	Elected	WATW03
SMITH, Robert SMITH, Russel (Rusty)	Elected Elected	FLIW01 BAWW02	TRAINER, John TRAVERS, Liz	Elected Elected	WSTA01 NARW02
SMOLDERS, Theo	Lieuteu	MTGW02	TRAVERS, LIZ TREGOWETH, Jan	Elected	MTGW03
SNADDEN, Joyce	Elected	PTAW03	TRELOAR, Brian	Elected	LOWW01
SNEWIN, David	Elected	PLAW02	TSAMTSIKAS, Anita		COOA01
SOLOMON, Peter	Elected	PAUW04	TSAVARIDIS, John	Elected	CHAW10
SPARKS, Frederick Charles	Elected	NORW01	TSIGROS, Nick	Elected	MTBW01
SPEHR, Alan L		GRAW04	TSIRBAS, Angelo	Elected	UNLW04

,		Election
Candidate Name	Elected	Code
TUCKWELL, L. Frank	Elected	ALEW06
TUCKWELL, Ron		KAPA01
TUNCKS, Cathryn TURNER, Barbara Kay	Elected	PLAW02 WAKW01
TURNER, Milton	Elected	KANW01
TURTON, Frank	Elected	RENW01
TWELFTREE, Bruce Charles		MITW06
TYERMAN, Andrew		MURW03
TYLER, Susan UNDERWOOD, Trevor John	Elected	UNLW01 GOYW02
URQUHART, Malcolm	Elected	GRAW03
USHER, Graham		LACW01
VAN BRUSSEL, Leon	Elected	ONKW07
VAN VELSEN, Margaret Ruth	Elected	PROW02
VANAJEK, Ivan	Elected	COOW01
VANSTONE, Brenton I. VELISKOU, Vicky	Elected	PTPW01 MARW02
VELTHUIZEN, Jack	Elected	WHYW04
VENTURA, Bruno	Elected	ADEW01
VICKERY, Erika	Elected	NARW02
VINCENT, Carol	Elected.	MTBA01
VLAHOS, George VOGELSANG, Leon Neil	Elected Elected	WSTW02 MTRW02
VOGELSANG, Leon Neil VOGELSANG, Roger	Elected	LACW04
VOLBRECHT, Robert John		SALW07
WALKER, Alf		SOUW02
WALKER, Andrea		BURW04
WALLADGE, Keith	Elected	TATW02
WALLER, Gregory John WALLIS, Kevin	Elected	BURW04 GOYW02
WALLIS, Reviii WANDEL, Michael Rodney	Elected	ELLW01
WARD, Allan Albert	Elected	BURW01
WARD, David	Elected	PROW01
WARD, Eddy	Elected	CLEW01
WARD, Kerry	Flootod	CLAW01
WARD, Mark L. WARNER, John	Elected	LOXW01 WHYA02
WARREN, Richard	Elected	MITW04
WASLEY, Lan Hoang		PROW01
WASYLENKO, Tolley	Elected	CHAW05
WATERS, Jo-Anne	Elected	WHYW04
WATKINS, W. R. WATSON, Ben	Elected	LOWW01 CEDW01
WATSON, Bernard		UNLW06
WATTS, Graham K.	Elected	MARW01
WATTS, Ron		PLAW04
WAUCHOPE, Sandra	Elected	MTRW01
WAUER, Harry F.C. WEBB, Debbie M.		SALW01 PTAW02
WEBB, Jack		PLAW02
WEGNER, Ken	Elected	KARW03
WEINERT, Milton	Elected	MURW03
WEINMANN, Theo	Elected	MURW01
WELLBY, Brian	Elected	PROW05
WELLS, Peter M. WELSH, George		GRAW06 SALW02
WEST, Ron		MTBW01
WHARFF, John	Elected	STRW01
WHELLUM, Ray	Elected	ONKW06
WHENNAN, Irene	Elected	MARW02
WHIBLEY, Evonne	Elected	CORW02 ONKW02
WHICKER, Leslie E. (Tex) WHITE, Mervyn R.		MTGA02
WHITE, Rod	Elected	VICW01
WHITFORD, Peter	Elected	YANW03
WHITING, David	Elected	WALW03
WHITINGTON, Sue	Elected	NPSW06
WHITTLE Alon	Elected	MURW02
WHITTLE, Alan WHITTLE, Ruth	Elected	VICW01 PETA01
WICKHAM, Craig	Elected	KANW01
WICKHAM, Jean	Elected	BURW06
WILHELM, Maurice John		MURW03
WILKIN, Peter	Elected	ROBW02
WILKINS, Barry	Elected	LEHW01

		Election
Candidate Name	Elected	Code
WILKINS, Craig		ADHW03
WILKINSON, Christine		TEAW01
WILLIAMS, Davydd		NORW03
WILLIAMS, Eileen Gladys		ADHW04
WILLIAMS, Kerry	Elected	ELLW01
WILLIAMS, Mike		MURW03
WILLIAMS, Rob	Elected	PAUW02
WILLIAMS, Wally		BURW06
WILLIAMS, Wayne		ADHW01
WILLSON, Beth		KANA01
WILSON, Gordon		PTAW07
WILSON, Kate		PTAA01
WILSON, Keith		WHYA01
WILSON, Neville	Elected	PTPW01
WINCKEL, Sue	Elected	NPSW05
WINTER, Barry J.	2.00104	TEAW01
WINTER, Ralph	Elected	TATW01
WISSELL, Shirley	Elected	PLAW02
WITHERS, Bruce	Elected	BARW01
WOIDT, Dianne	Elected	CORW02
WOLTYNSKI, Edmund	2.00104	WSTW03
WOODCOCK, Steve	Elected	CAMA01
WOODFORD, Geoff	Elected	KIMW01
WOODGATE, Colleen	Elected	GOYW02
WOODLAND, John	Elected	GRAW05
WOODMAN, Chris	Elected	PETW01
WOOLFORD, Allan	Elected	NORW03
WOOLFORD, Pamela	2.00104	STRW02
WOOLLEY, Ray	Elected	MARW02
WOORE, Philip Charles	Elected	ELLW02
WOOSNAM, Mike	Elected	LOXW01
WORKMAN, Brian	Elected	CEDW01
WORMALD, Paul	Elected	NPSW06
WRIGHT, Garth Wayne	Elected	BARW01
YATES, James	Liootoa	WATW02
YEOMANS, Joyce	Elected	YORW03
YOUNG, Bob	2.00104	ADEW01
YOUNG, Michael	Elected	TEAW01
ZANKER, Joan	Elected	MTBW02
ZAPPIA, Tony	Elected	SALA01
ZELENKO, Mark	Licotod	COOW01
ZIEGLER, Christina	Elected	LOXW01
ZIMMERMANN, Alex	Elected	MARW01
ZSCHORN, Darryl	Elected	UNLW05
200	2,00,00	0.12.700

Informality

Position		Informality %
Mayoral		0.60
Councillor	Area	2.58
	At large	4.56
	Ward	3.69
Statewide		2.31

Informality was highest (4.56%) in the councillor at large elections:

Councillors at large	Vacancies	хс	andidates	Informality rate %
Adelaide	8	Х	14	3.2
Barossa	13	Х	18	6.9
Berri Barmera	10	Х	14	3.3
Ceduna	8	Х	11	1.2
Coober Pedy	8	Х	13	4.4
Flinders Ranges	8	Х	9	1.4
Gawler	10	Х	18	4.8
Kangaroo Island	9	Х	13	4.2
Lower Eyre Peninsula	7	Х	10	2.5
Loxton Waikerie	12	Х	15	5.2
Orroroo Carrieton	9	Х	11	2.0
Pt Pirie	12	Х	18	5.9
Renmark Paringa	10	Х	13	3.9
Tumby Bay	9	Х	10	1.7
Victor Harbor	10	Х	23	6.0

Proportional Representation quota guide

Indicative quotas guide to the proportion of the vote needed to be elected.

No. of Va	acancies	Proportion of Formal Vote required to be elected
	Councils listed only where vacancies were greater than 6*	
		(NB Indicative only)
1	All mayoral & some ward councillor elections	50% + 1 vote
2 to 5	Various councillor elections	33% to 16.6%
6	Barunga West (Broughton Ward), Clare & Gilbert Valleys (North Ward), Franklin Harbour	14.2%
7	Kimba, Le Hunte, Lower Eyre, Naracoorte Lucindale (Naracoorte Ward), Tatiara (East Ward),	12.5%
8	Adelaide, Ceduna, Cleve, Coober Pedy, Flinders Ranges, Peterborough	11.1%
9	Kangaroo Island, Orroroo/Carrieton, Tumby Bay	10.0%
10	Berri Barmera, Gawler, Renmark Paringa, Victor Harbor	9.0%
11		8.3%
12	Loxton Waikerie, Port Pirie	7.6%
13	Barossa	7.1%

^{*}Situation at May 2000 local government elections

#Note: at the May 2000 elections Councillor (at large) elections for Cleve (8), Franklin Harbour (6), Kimba (7), Le Hunte (7) and Peterborough (8) were not contested nor for Naracoorte Lucindale (Naracoorte West Ward) (7), Tatiara (East Ward) (7).

Candidate summary result statistics

Elected candidates

No. candidates elected	Country	Metro	Statewide
Quota at 1 st count	136	106	242
Quota after preferences	146	107	253
Below quota	16	24	40
Unopposed	179	47	226
Total	477	284	761

		Councillors					
No. candidates elected	Mayoral	Area	At large	Ward	Total		
Quota at 1 st count	20	4	41	177	242		
Quota after preferences	6	4	92	151	253		
Below quota	2	1	10	27	40		
Unopposed	19	4	34	169	226		
Total	47	13	177	524	761		

Excluded candidates

No. candidates excluded	Country	Metro	Statewide
Before 1 st count *	1		1
1 st count	6	26	32
After preferences	75	84	159
Total	82	110	192

		Councillors			
No. candidates excluded	Mayoral	Area	At large	Ward	Total
Before 1 st count *			1		1
1 st count	8		1	23	32
After preferences	3	5	56	95	159
Total	11	5	58	118	192

^{*} ballot-papers received for a deceased candidate were distributed to next available preference prior to 1st count.

Unsuccessful candidates remaining at the conclusion of the count

			Councillors		
No. candidates remaining in the count	Mayoral	Area	At large	Ward	Total
Country	13	2	7	62	84
Metro	22	1	2	100	125
Total	35	3	9	162	209

Results by position in council order

Mayoral

Contested elections: Total 28

Adelaide, Adelaide Hills, Alexandrina, Berri Barmera, Burnside, Charles Sturt, Coober Pedy, Gawler, Holdfast Bay, Kangaroo Island, Kapunda and Light, Marion, Mount Barker, Murray Bridge, Naracoorte Lucindale, Onkaparinga, Playford, Port Adelaide Enfield, Port Lincoln City, Prospect, Robe, Salisbury, Tea Tree Gully, Unley, Wattle Range, West Torrens, Whyalla, Yorke Peninsula

Uncontested elections: Total 19

Barossa, Campbelltown, Ceduna, Clare and Gilbert Valleys, Copper Coast, Flinders Ranges, Karoonda East Murray, Loxton Waikerie, Murray, Mitcham, Mount Gambier, Norwood, Payneham & St Peters, Peterborough, Port Augusta, Port Pirie, Renmark Paringa, Victor Harbor, Wakefield Regional, Walkerville

	Unco	onteste	b	Со	ntested			Total	
Mayoral	С	М	Total	С	M	Total	С	М	Total
Vacancies	15	4	19	12	16	28	27	20	47
Candidates	15	4	19	28	46	74	43	50	93

No. elected achieving quota at 1 st count:	20
No. elected achieving quota after distribution of preferences:	6
No. elected under quota after distribution of preferences:	2
No. elected unopposed:	19
Total elected:	47

20 councils have a chairperson position chosen from among the elected representatives. s51(1)(b) of the LGA 1999

Corporation of the City of Adelaide

Formal Ballot-Papers 6878	Informal Ballot-Papers 18	Quota 3440	First Preference Votes	Elected or Excluded	Votes at Conclusion of Election	Count No
EIFFE, Annette			1301		1301	
ROSSIS, Arnie			426		426	
SUMMERS, Stormy			463		463	
HUANG, Alfred			3955	Elected 1	Quota	1
MAGASDI, Cris			733		733	

Adelaide Hills Council

Formal Ballot-Papers 11729	Informal Ballot-Papers 59	Quota 5865	First Preference Votes	Elected or Excluded	Votes at Conclusion of Election	Count No
GIBBINGS, Wayne			1735	Excluded	1735	2
GALE, R.J.(Bill)			2933		4283	
BONYTHON, Valerie			1912	Excluded	2133	3
COOKSLEY, (W.J.) Bill			3069	Elected 1	4378	4
TAYLOR, Leone			2080	Excluded	2692	4

Alexandrina Council

Formal Ballot-Papers 7766	Informal Ballot-Papers 38	Quota 3884	First Preference Votes	Elected or Excluded	Votes at Conclusion of Election	Count No
SIEMERS, John			2957		2957	
McHUGH, Kym			4809	Elected 1	Quota	1

Berri Barmera Council

Formal	Informal		First		Votes at Conclusion	
Ballot-Papers 4449	Ballot-Papers 23	Quota 2225	Preference Votes	Elected or Excluded	of Election	Count No
EVANS, Margaret McLe CHASE, John	ean		2902 1547	Elected 1	Quota 1547	1

City of Burnside

only or Burnoldo					Votes of	
Formal Ballot-Papers 13269 JACOBSEN, Jim GREINER, Wendy TAYLOR, Alan	Informal Ballot-Papers 69	Quota 6635	First Preference Votes 4255 4312 4702	Elected or Excluded Excluded Elected 1	Votes at Conclusion of Election 4255 6053 5424	Count No 2 2
City of Charles Sturt						
Formal Ballot-Papers 29614 ANDERSON, Harold TAYLOR, Chris MESCHINO, Carlo LEWIS, Don	Informal Ballot-Papers 272	<i>Quota</i> 14808	First Preference Votes 13506 10570 3359 2179	Elected or Excluded Elected 1 Excluded Excluded	Votes at Conclusion of Election Quota 12167 3590 2179	Count No 3 3
District Council of Coo	ber Pedy					
Formal Ballot-Papers 1003 JAMES, Jonathan TSAMTSIKAS, Anita MALLIOTIS, Eric	Informal Ballot-Papers 4	Quota 502	First Preference Votes 325 223 455	Elected or Excluded Excluded Elected 1	Votes at Conclusion of Election 379 223 Quota	Count No
Corporation of the Tov	vn of Gawler					
Formal Ballot-Papers 5950 PICCOLO, Tony EASTICK, Bruce Charles	Informal Ballot-Papers 32	Quota 2976	First Preference Votes 3204 2746	Elected or Excluded Elected 1	Votes at Conclusion of Election Quota 2746	Count No
City of Holdfast Bay						
Formal Ballot-Papers 11629 NADILO, Brian FERDINANDS, Kingsley	Informal Ballot-Papers 95	<i>Quota</i> 5815	First Preference Votes 8587 3042	Elected or Excluded Elected 1	Votes at Conclusion of Election Quota 3042	Count No
Kangaroo Island Coun	cil					
Formal Ballot-Papers 2434 KELLY, Janice WILLSON, Beth	Informal Ballot-Papers 12	<i>Quota</i> 1218	First Preference Votes 1358 1076	Elected or Excluded Elected 1	Votes at Conclusion of Election Quota 1076	Count No
District Council of Kap	ounda and Ligh	t				
Formal Ballot-Papers 3696	Informal Ballot-Papers 8	Quota 1849	First Preference Votes	Elected or Excluded	Votes at Conclusion of Election	Count No
SHANAHAN, Des KLEMM, R. S. TUCKWELL, Ron			1812 905 979	Elected 1 Excluded	Quota 905 1245	2 2
Corporation of the City	y of Marion					
Formal Ballot-Papers 21244 HULL, Bruce W.	Informal Ballot-Papers 122	<i>Quota</i> 10623	First Preference Votes 8009	Elected or Excluded	Votes at Conclusion of Election 9364	Count No
LEWIS, Felicity-Ann BIERBAUM, Wolf			7435 5800	Elected 1 Excluded	Quota 5800	2 2

District Council of Mount Barker

Formal Ballot-Papers 6598	Informal Ballot-Papers 20	Quota 3300	First Preference Votes	Elected or Excluded	Conclusion of Election	C
VINCENT, Carol EGLINTON, Bernie			3091 3507	Elected 1	3091 Quota	
Rural City of Murray I	Bridge					
Formal Ballot-Papers 6117	Informal Ballot-Papers 27	Quota 3059	First Preference Votes	Elected or Excluded	Votes at Conclusion of Election	(
ARBON, Allan JOHNSON, Brian HAIG, Tom CLOTHIER, Geoff			2867 881 1428 941	Elected 1 Excluded	Quota 881 1555 1029	
Naracoorte Lucindale	Council					
Formal Ballot-Papers 3619	Informal Ballot-Papers 8	<i>Quota</i> 1810	First Preference Votes	Elected or Excluded	Votes at Conclusion of Election	(
HOOD, David BOURNE, Richard N.			1342 2277	Elected 1	1342 Quota	
City of Onkaparinga						
Formal Ballot-Papers 35975 CHAPPELL, Jo GILBERT, Ray OXER, Barry	Informal Ballot-Papers 232	Quota 17988	First Preference Votes 12178 21467 2330	Elected or Excluded	Votes at Conclusion of Election 12178 Quota 2330	(
City of Playford						
Formal Ballot-Papers 16621	Informal Ballot-Papers 142	<i>Quota</i> 8311	First Preference Votes	Elected or Excluded	Votes at Conclusion of Election	
BAKER, Marilyn LINDSELL, Martin			8833 7788	Elected 1	Quota 7788	
City of Port Adelaide	Enfield					
Formal Ballot-Papers 28646 McLUSKEY, Johanna JOHNSTONE, Rodney	Informal Ballot-Papers 221	Quota 14324	First Preference Votes 20931 4118	Elected or Excluded Elected 1	Votes at Conclusion of Election Quota 4118	(
WILSON, Kate			3597		3597	
City of Prospect					Votes at	
Formal Ballot-Papers 4982	Informal Ballot-Papers 40	Quota 2492	First Preference Votes	Elected or Excluded	Conclusion of Election	
BARNETT, Kristina M. DEDES, John			3736 1246	Elected 1	Quota 1246	
City of Port Lincoln						
Formal Ballot-Papers 5409	Informal Ballot-Papers 27	Quota 2705	First Preference Votes	Elected or Excluded	Votes at Conclusion of Election	

District Council of Robe

Formal Ballot-Papers 1106 HAYES, Anne GRANT, Dick	Informal Ballot-Papers 13	Quota 554	First Preference Votes 800 306	Elected or Excluded Elected 1	Votes at Conclusion of Election Quota 306	Count No 1
City of Salisbury						
Formal Ballot-Papers 28626	Informal Ballot-Papers 178	Quota 14314	First Preference Votes	Elected or Excluded	Votes at Conclusion of Election	Count No
ZAPPIA, Tony HICKS, Daryl			17497 11129	Elected 1	Quota 11129	1
City of Tea Tree Gully						
Formal Ballot-Papers 24031 PANAGARIS, Peter PURDOM, Lesley	Informal Ballot-Papers 133	<i>Quota</i> 12016	First Preference Votes 10612 13419	Elected or Excluded	Votes at Conclusion of Election 10612 Quota	Count No
Corporation of the Cit	v of Unlev					
Formal Ballot-Papers 11327 KEENAN, Michael KOUMI, John PSEVDOS, Spiros Pip	Informal Ballot-Papers 42	<i>Quota</i> 5664	First Preference Votes 5628 2986 2713	Elected or Excluded Elected 1	Votes at Conclusion of Election Quota 4287 2713	Count No 2
Wattle Range Council			2715	Lxcidded	27 13	2
Formal Ballot-Papers 5512 SINCLAIR, John C.	Informal Ballot-Papers 13	Quota 2757	First Preference Votes 763	Elected or Excluded	Votes at Conclusion of Election 763	Count No
FERGUSON, Don			4749	Elected 1	Quota	1
City of West Torrens					Votes at	
Formal Ballot-Papers 18791	Informal Ballot-Papers 107	Quota 9396	First Preference Votes	Elected or Excluded	Conclusion of Election	Count No
TRAINER, John JENNINGS, Reece DEMETRIOU, Paul			10455 4047 4289	Elected 1	Quota 4047 4289	1
Corporation of the Cit	y of Whyalla					
Formal Ballot-Papers 7467	Informal Ballot-Papers 27	Quota 3734	First Preference Votes	Elected or Excluded	Votes at Conclusion of Election	Count No
SMITH, John Donald WILSON, Keith			4977 2490	Elected 1	Quota 2490	1
District Council of You	rke Peninsula					
Formal Ballot-Papers 6686	Informal Ballot-Papers 19	Quota 3344	First Preference Votes	Elected or Excluded	Votes at Conclusion of Election	Count No
THOMSON, Malcolm SCHULZE, Robert			2671 4015	Elected 1	2671 Quota	1

Area Councillor

Contested elections: Total 3 Mt Gambier (3), Prospect (3), Whyalla (3).

Uncontested elections: Total 1

Campelltown (4)

	Unc	onteste	d	Со	ntested			Total	
Councillor - Area	С	М	Total	С	M	Total	С	M	Total
Elections	-	1	1	2	1	3	2	2	4
Vacancies	-	4	4	6	3	9	6	7	13
Candidates	_	4	4	13	4	17	13	8	21

No. elected achieving quota at 1 st count:	4
No. elected achieving quota after distribution of preferences:	4
No. elected under quota after distribution of preferences:	1
No. elected unopposed:	4
Total elected:	13

City of Mount Gambier

Formal Ballot-Papers 7020	Informal Ballot-Papers 173	Quota 1756	First Preference Votes	Elected or Excluded	Votes at Conclusion of Election	Count No
PEARSON, Hugh H.			2039	Elected 2	Quota	1
PERRYMAN, Steve			2302	Elected 1	Quota	1
ALLEN, John			1624	Elected 3	Quota	2
WHITE, Mervyn R.			1055		1226	

City of Prospect

Formal Ballot-Papers 4790	Informal Ballot-Papers 172	Quota 1198	First Preference Votes	Elected or Excluded	Votes at Conclusion of Election	Count No
NEWALL, Jim			897		1154	
MITCHELL, Matthew			1892	Elected 1	Quota	1
BLAIKIE, David			997	Elected 2	Quota	2
STOCK, Frank			1004	Elected 3	Quota	3

Corporation of the City of Whyalla

Formal Ballot-Papers 7298	Informal Ballot-Papers 162	Quota 1825	First Preference Votes	Elected or Excluded	Votes at Conclusion of Election	Count No
WARNER, John			563	Excluded	641	10
LEDO, Bruce			338	Excluded	365	5
HORNHARDT, Kim			788	Elected 3	1641	59
RICHARDS, Mark			591		1280	
HUGHES, Eddie			1948	Elected 1	Quota	1
SCRIVEN, James John			288	Excluded	294	3
GARRETT, Clint			1635	Elected 2	Quota	5
JORDAN, Rex			550	Excluded	724	18
PAPPS, Graham			597	Excluded	907	33

Councillor at large

Contested elections: TOTAL 15

Adelaide (8), Barossa (13), Berri Barmera (10), Ceduna (8), Coober Pedy (8), Flinders Ranges (8), Gawler (10), Kangaroo Island (9), Lower Eyre Peninsula (7), Loxton Waikerie (12), Orroroo/Carrieton (9), Port Pirie (12), Renmark Paringa (10), Tumby Bay (9), Victor Harbor (10)

Uncontested elections: TOTAL 5

Cleve (8), Franklin Harbour * (6), Kimba (7), Le Hunte * (7), Peteborough (8)

	Uncontested		Co	ontested		Total			
Councillor - At Large	С	M	Total	С	M	Total	С	M	Total
Elections	5	-	5	13	2	15	18	2	20
Vacancies	36	-	36	125	18	143	161	18	* 179
Candidates	34	-	34	178	32	210	212	32	244

No. elected achieving quota at 1 st count:	41
No. elected achieving quota after distribution of preferences:	92
No. elected under quota after distribution of preferences:	10
No. elected unopposed:	34
Total elected:	* 177

^{* 2} single vacancy supplementary elections required.

Corporation of the City of Adelaide

	Formal Ballot-Papers 6448	Informal Ballot-Papers 213	Quota 717	First Preference Votes	Elected or Excluded	Votes at Conclusion of Election	Count No
Н	ARBISON, Michael J. I	H.		1572	Elected 1	Quota	1
Н	AYWARD, Richard			596	Elected 3	Quota	2
С	HENG, Linda			236	Excluded	461	54
N	IORAN, Anne			832	Elected 2	Quota	1
Т	HOMPSON, Morrie			173	Excluded	250	17
Р	EARCE, John			46	Excluded	71	11
В	RINE, Judith			381	Elected 6	Quota	56
N	IACKIE, Greg			712	Elected 4	Quota	2
V	ENTURA, Bruno			332	Elected 7	Quota	59
S	HELTON, Roscoe			165	Excluded	401	32
Υ	OUNG, Bob			40	Excluded	52	6
Т	AYLOR, A.C. (Bert)			577	Elected 5	Quota	33
Α	NGOVE, Robert (Bob)			430	Elected 8	716	96
N	IAHER, Kyam			356		600	

The Barossa Council

Formal Ballot-Papers 5506	Informal Ballot-Papers 406	Quota 394	First Preference Votes	Elected or Excluded	Votes at Conclusion of Election	Count No
LYKKE, David			819	Elected 2	Quota	1
ANGAS, John			821	Elected 1	Quota	1
SHEMMELD, Mick			185	Elected 6	Quota	3
McMAHON, John			90	Elected 12	Quota	133
WRIGHT, Garth Wayne			341	Elected 9	Quota	4
HOOPMANN, Elizabeth	(Libby)		729	Elected 3	Quota	1
HUMPHREY, Shirley			83	Excluded	316	133
FURNELL, Jim			269	Elected 8	Quota	4
PULLEN, Leon			197	Elected 10	Quota	9
ROSS, lan			388	Elected 5	Quota	2
HANNAGAN, Patrick Ja	mes		76	Excluded	193	81
STEWART, Barrie			236	Elected 11	Quota	100
POLLITT, Robert Ian			75	Excluded	104	12
SEAGER, Michael			359	Elected 7	Quota	3
DUFFIELD, Chris			85	Excluded	175	43
WITHERS, Bruce			84	Elected 13	Quota	133
KELLY, Grant			77	Excluded	141	23
LEHMANN, Margaret			592	Elected 4	Quota	1

Berri Barmera Council

Formal Ballot-Papers 4323	Informal Ballot-Papers 149	Quota 394	First Preference Votes	Elected or Excluded	Votes at Conclusion of Election	Count No
NOONAN, Sondra			730	Elected 2	Quota	1
KANAKARIS, Bill			314	Elected 5	Quota	3
GOWER, Rosemary			232	Elected 6	Quota	3
MANSER, Arthur J.			282	Elected 7	Quota	8
HILL, Les			261	Elected 10	379	55
MARKS, Stephen			124	Excluded	170	31
NELSSON, Josie			272	Elected 8	Quota	31
CENTOFANTI, Rhonda			371	Elected 4	Quota	2
GARDNER, Malcolm			205		339	
STIVAHTARIS, Micheal			98	Excluded	112	16
HUNT, Peter R.			263	Elected 9	Quota	54
FLETCHER, Barry			320	Elected 3	Quota	2
COLE, Mike			38	Excluded	52	8
MILLINGTON, Pat			813	Elected 1	Quota	1

District Council of Ceduna

Formal	Informal		First		Votes at Conclusion	
Ballot-Papers 1284	Ballot-Papers 16	Quota 143	Preference Votes	Elected or Excluded	of Election	Count No
WORKMAN, Brian			113	Elected 6	Quota	13
LANGE, Mark John			70	Excluded	73	5
SLATTERY, Vincent M.			123	Elected 4	Quota	9
LIMBERT, Greg			80	Elected 8	136	19
COMAS, Mark			269	Elected 1	Quota	1
MICHELL, Rosslyn P.			81	Elected 5	Quota	10
BURGE, Eddie			97	Elected 7	142	19
WATSON, Ben			75	Excluded	101	9
DODD, Sandra			98	Excluded	125	19
MASTROSAVAS, Bevin			128	Elected 3	Quota	2
HOFFRICHTER, Jon			150	Elected 2	Quota	1

District Council of Coober Pedy

Formal Ballot-Papers 960	Informal Ballot-Papers 44	Quota 107	First Preference Votes	Elected or Excluded	Votes at Conclusion of Election	Count No
LUFF, Isvari			70	Elected 7	Quota	37
ZELENKO, Mark			49	Excluded	50	10
RAPAIC, Boro			123	Elected 2	Quota	1
HANLEY, Raelene			49	Excluded	90	37
BLOBEL, Harry			55	Elected 8	Quota	37
BAINES, Steve			126	Elected 1	Quota	1
PRICE, Dale			50	Excluded	61	14
SHELTON, Stan			104	Elected 4	Quota	2
SCOTT, Rod			12	Excluded	12	6
ATHANASIADIS, Yanni			121	Elected 3	Quota	1
VANAJEK, Ivan			85	Elected 5	Quota	14
MAYLIN, Mike			59	Elected 6	Quota	25
BONAROS, Steve			57	Excluded	68	25

The Flinders Ranges Council

Formal Ballot-Papers 869	Informal Ballot-Papers 12	Quota 97	First Preference Votes	Elected or Excluded	Votes at Conclusion of Election	Count No
SHUTE, John			201	Elected 1	Quota	1
KAESLER, Troy			179	Elected 2	Quota	1
DANIEL, R K (Mopsy)			28	Elected 7	Quota	5
OZOLINS, Modris			83	Elected 6	Quota	3
SMITH, Robert			79	Elected 4	Quota	2
SCHUTTLOFFEL, Wayne	е		128	Elected 3	Quota	1
DONNELLAN, Kath			45	Elected 8	Quota	6
McCOLL, Maureen			31		58	
DEER, Margaret			95	Elected 5	Quota	2

Corporation of the Town of Gawler

Formal Ballot-Papers 5601	Informal Ballot-Papers 283	Quota 510	First Preference Votes	Elected or Excluded	Votes at Conclusion of Election	Count No
DAWKINS, Helena			724	Elected 1	Quota	1
GILLETT-FERGUSON,	Judy		379	Elected 4	Quota	19
PASTOK, Julie	•		144	Excluded	179	13
KELLETT, Patsy			225		449	
THOM, Brian			401	Elected 5	Quota	30
BAXENDALE, Bill			79	Excluded	81	5
RICHTER, Rob			456	Elected 3	Quota	19
BARTLETT, Lillian			434	Elected 6	Quota	30
GRAHAM, Peter			303	Elected 10	500	77
MURRAY, Pauline Ruth			187	Excluded	208	20
DIBBEN, Warren Freder	rick		267	Excluded	341	48
FIELD, Dianne Patricia			416	Elected 8	Quota	48
RAGLESS, John			320	Elected 9	Quota	57
CHATTERTON, Roland			248	Excluded	280	30
DAVISON, Yvonne			66	Excluded	66	3
SKEWES, lan D.			465	Elected 2	Quota	10
DAVIES, Sandy			380	Elected 7	Quota	30
HILL, Mary			107	Excluded	137	7

Kangaroo Island Council

Formal Ballot-Papers 2358	Informal Ballot-Papers 104	Quota 236	First Preference Votes	Elected or Excluded	Votes at Conclusion of Election	Count No
deROHAN, Susan			213	Elected 5	Quota	3
SHERIDAN, Helen			105	Excluded	132	24
MATHESON, Charle	es		75	Excluded	98	13
HOBBS, Mike			185	Elected 6	Quota	13
TURNER, Milton			151	Elected 8	Quota	24
PENGILLY, Michael	Redding		380	Elected 1	Quota	1
BATES, Jayne	-		251	Elected 3	Quota	1
BOXALL, Malcolm R	obert		224	Elected 4	Quota	2
LOVIS, Steve			48	Excluded	51	7
SABEL, John			114		204	
SMITH, Graham Nei	l		185	Elected 7	Quota	24
HEIN, Liz			127	Elected 9	222	44
WICKHAM, Craig			300	Elected 2	Quota	1

District Council of Lower Eyre Peninsula

Formal	Informal		First		Votes at Conclusion	
Ballot-Papers 1966	Ballot-Papers 50	Quota 246	Preference Votes	Elected or Excluded	of Election	Count No
BOBRIGE, Gaile			106	Elected 7	Quota	23
TRELOAR, Brian			436	Elected 2	Quota	1
THYER, Peter			66	Elected 6	Quota	23
ROBERTSON, Janet F.			98	Excluded	155	12
WATKINS, W. R.			632	Elected 1	Quota	1
THOMAS, Sharon			68	Excluded	127	6
de la PERRELLE, Bett			68	Excluded	224	23
LOW, Julie			280	Elected 3	Quota	1
ROGERS, John R.			112	Elected 4	Quota	3
FORD, Bill			100	Elected 5	Quota	6

District Council of Loxton Waikerie

Formal Ballot-Papers 4706	Informal Ballot-Papers 257	Quota 363	First Preference Votes	Elected or Excluded	Votes at Conclusion of Election	Count No
FLAVEL, Jody			427	Elected 3	Quota	1
COPELAND, Ross			990	Elected 1	Quota	1
WOOSNAM, Mike			232	Elected 12	357	35
PETCH, John			288	Elected 8	Quota	9
STASINOWSKY, Leon			546	Elected 2	Quota	1
HARTWIG, Merv H.			240	Elected 6	Quota	2
KERLEY, Dean R.			149		302	
ZIEGLER, Christina			123	Elected 10	Quota	26
SIMES, Frances			223	Elected 7	Quota	6
CLARK, George A.			249	Elected 11	Quota	33
MAPLE, Carole			163	Excluded	205	18
MAYWALD, Dean			396	Elected 4	Quota	1
CENTOFANTI, Sarah			324	Elected 5	Quota	2
WARD, Mark L.			273	Elected 9	Quota	18
PFEIFFER, Rodney Peter	er		83	Excluded	100	9

District Council of Orroroo/Carrieton

Formal Ballot-Papers 642	Informal Ballot-Papers 13	Quota 65	First Preference Votes	Elected or Excluded	Votes at Conclusion of Election	Count No
PARKYN, Colin			61	Elected 5	Quota	2
PARNELL, John W.S.			120	Elected 2	Quota	1
BYERLEE, Malcolm			201	Elected 1	Quota	1
MANNION, John Francis			43	Elected 8	Quota	9
CASE, Faye			18	Elected 7	Quota	5
SMITH, John Anthony			25	Elected 6	Quota	5
DALY, Timothy Patrick			20	Excluded	31	9
SHACKLEFORD, Murray			20		39	
LUCKRAFT, Warren			36	Elected 4	Quota	2
BOWMAN, Kathie			69	Elected 3	Quota	1
FROLING, Tim			29	Elected 9	58	17

Port Pirie Regional Council

Formal Ballot-Papers 6266	Informal Ballot-Papers 393	Quota 483	First Preference Votes	Elected or Excluded	Votes at Conclusion of Election	Count No
WILSON, Neville			700	Elected 2	Quota	1
BONE, Ellei			180	Elected 11	Quota	118
VANSTONE, Brenton I.			501	Elected 5	Quota	1
CARWANA, David			196	Elected 12	Quota	119
BEARD, Henry			170	Excluded	269	74
SULLIVAN, Craig Vincent			160	Excluded	231	44
MacDONALD, Jamie John	I		206	Elected 10	Quota	74
LONGMIRE, Christine			110	Excluded	197	28
HARDS, Colin Alexander			57	Excluded	84	8
BROCK, Geoff			1595	Elected 1	Quota	1
BLIESCHKE, Rita			593	Elected 3	Quota	1
SMART, Russell Clyma			153	Excluded	404	118
LEGG, John			279	Elected 6	Quota	2
GADALETA, Dino			286	Elected 8	Quota	44
HALDANE, David			252	Elected 7	Quota	14
STANLEY, Ann			206	Elected 9	Quota	45
MAGOR, John			566	Elected 4	Quota	1
GOODENOUGH, Tom			56	Excluded	101	14

District Council of Renmark Paringa

Formal Ballot-Papers 3330	Informal Ballot-Papers 136	Quota 303	First Preference Votes	Elected or Excluded	Votes at Conclusion of Election	Count No
PAPAGEORGIOU, Jack			609	Elected 1	Quota	1
FORBES, Greg			94	Excluded	183	18
TER BOGT, Harry			347	Elected 2	Quota	1
DANIEL, Graeme Rex			329	Elected 4	Quota	1
TAYLOR, Darnley H.G.			300	Elected 6	Quota	2
SCHMIDT, Max			176	Elected 8	Quota	9
HOWIE, Margaret			145	Elected 9	Quota	19
DOECKE, Colin			107	Excluded	152	9
STEWART, Richard			146		265	
NATTRASS, Neville G.			312	Elected 5	Quota	1
McAULIFFE, Trish			297	Elected 7	Quota	2
CURTIS, Milton			136	Elected 10	296	35
TURTON, Frank			332	Elected 3	Quota	1

District Council of Tumby Bay

Formal Ballot-Papers 1566	Informal Ballot-Papers 27	Quota 157	First Preference Votes	Elected or Excluded	Votes at Conclusion of Election	Count No
PEARSON, Ian J.W.			690	Elected 1	Quota	1
DUNN, Dean A.			84	Elected 2	Quota	2
HIBBLE, Ross E.			93	Elected 6	Quota	2
DAVIES, Douglas			58		147	
HAESE, Kevin			116	Elected 3	Quota	2
BROUGHAM, Pam			129	Elected 4	Quota	2
GILES, Geoff			53	Elected 9	148	9
JURGS, Desirée			103	Elected 7	Quota	5
LAWRIE, Bob			152	Elected 5	Quota	2
JENKINS, Jack			88	Elected 8	Quota	6

City of Victor Harbor

Formal Ballot-Papers 5141	Informal Ballot-Papers 331	Quota 468	First Preference Votes	Elected or Excluded	Votes at Conclusion of Election	Count No
RIGGS, Neville			339	Elected 9	Quota	103
PARKER, Rae			355	Elected 8	Quota	101
SUTTON, Enid			333	Elected 10	Quota	103
ENGLISH, Teri			86	Excluded	90	8
BRYANT, Leith			205	Excluded	308	73
COUZENS, Ashley			148	Excluded	182	20
HILL, Gwyn Paul			125	Excluded	136	15
EWENS, Kay Lorraine			323	Elected 5	Quota	53
WHITE, Rod			368	Elected 4	Quota	40
HEYES, Brian			17	Excluded	17	2
SCHUBERT, Scott			322	Elected 3	Quota	40
MICHELMORE, Deane H	Ⅎ.		417	Elected 2	Quota	31
NAUMANN, Joe A.			80	Excluded	82	6
PORTER, Darren G.			46	Excluded	47	4
GELLING, Tony			176	Excluded	199	31
DICKSON, Lachlan			212	Excluded	423	103
LOESER, Keith			187	Excluded	210	40
HUTTON, Leon						
WHITTLE, Alan			228	Excluded	280	53
CHISMON, Graham Geo	orge		115	Excluded	123	11
COOPER, Liz			335	Elected 7	Quota	93
BOND, Barbara			301	Elected 6	Quota	73
ALLISON, Mary			423	Elected 1	Quota	31

Ward Councillor

Contested elections: TOTAL 146 (refer list below)

Uncontested elections: TOTAL 77

	Unco	ntestec	k	C	ontested			Total	
Councillor - Ward	С	M	Total	С	M	Total	С	M	Total
Elections	60	17	77	56	90	146	116	107	223
Vacancies	133	39	172	155	200	355	288	239	* 527
Candidates	130	39	169	245	390	635	375	429	804

No. elected achieving quota at 1 st count:	177
No. elected achieving quota after distribution of preferences:	151
No. elected under quota after distribution of preferences:	27
No. elected unopposed:	169
Total elected:	* 524

^{* 3} single vacancy supplementary elections required.

Adelaide Hills Council
Manoah Ward

Manoah Ward					Votes at	
Formal Ballot-Papers 1710	Informal Ballot-Papers 96	Quota 571	First Preference Votes	Elected or Excluded	Conclusion of Election	Count No
MURRAY, Andrew WILLIAMS, Wayne			590 241	Elected 2	Quota 241	1
NELSON, Ron			879	Elected 1	Quota	1
Mt Lofty Ward Formal Ballot-Papers 3158	Informal Ballot-Papers 129	Quota 790	First Preference Votes	Elected or Excluded	Votes at Conclusion of Election	Count No
KEMP, John EVANS, Stan HEALEY, George COOMBE, Howie			935 527 1493 203	Elected 2 Elected 3 Elected 1	Quota Quota Quota 546	1 2 1
Marble Hill Ward Formal	Informal		First		Votes at Conclusion	
Ballot-Papers 1910	Ballot-Papers 68	Quota 637	Preference Votes	Elected or Excluded	of Election	Count No
BAILEY, Ian			645 446	Elected 1	Quota 545	1
LOVEDAY, Jan SPRAGG, Bill WILKINS, Craig			561 258	Elected 2 Excluded	Quota 259	3 3
Torrens Valley Ward					Votes at	
Formal Ballot-Papers 1841	Informal Ballot-Papers 89	Quota 614	First Preference Votes	Elected or Excluded	Conclusion of Election	Count No
WILLIAMS, Eileen Glady HALL, Val POTTER, Tim LINKEVICS, Ray	s		336 627 524 354	Excluded Elected 1 Elected 2	340 Quota Quota 445	3 1 3
Alexandrina Council						
Nangkita - Ashbourne Formal Ballot-Papers 871	Ward Informal Ballot-Papers 4	Quota 436	First Preference Votes	Elected or Excluded	Votes at Conclusion of Election	Count No
CREEK, Robert CONNOR, Glenda			142 729	Elected 1	142 Quota	1
Sturt Ward					Votes at	
Formal Ballot-Papers 972	Informal Ballot-Papers 11	Quota 487	First Preference Votes	Elected or Excluded	Conclusion of Election	Count No
PRESGRAVE, Anthony I REEDMAN, Peter	Deane		480 492	Elected 1	480 Quota	1

District Council of Barunga West

District Council of Baru	ınga West					
Bute Ward					Votes at	
Formal Ballot-Papers 606	Informal Ballot-Papers 7	Quota 122	First Preference Votes	Elected or Excluded	Conclusion of Election	Count No
ROONEY, Brian Dennis BURGESS, Ian DANIEL, Howard MANNERS, Chris M. HERBERT, Glenn SIMMONS, Georgie			113 75 257 46 33 82	Elected 2 Elected 3 Elected 1 Excluded Elected 4	Quota Quota Quota 61 94 Quota	2 4 1 4
Broughton Ward Formal Ballot-Papers 1018	Informal Ballot-Papers 23	Quota 146	First Preference Votes	Elected or Excluded	Votes at Conclusion of Election	Count No
DOLLING, Dean KERLEY, Leonie SMITH, Russel (Rusty) KERLEY, Jeff AITCHISON, Peter SIMOUNDS, Michael Way SCHKABARYN, T.	vne		299 121 62 64 140 204 128	Elected 1 Elected 4 Elected 6 Elected 3 Elected 2 Elected 5	Quota Quota Quota 105 Quota Quota Quota	1 2 4 2 1 3
City of Burnside						
Beaumont Ward Formal Ballot-Papers	Informal Ballot-Papers	Quota	First Preference	Elected or	Votes at Conclusion of	Count
2165 HILLIER, Andrew WARD, Allan Albert DISNEY, Rosalie	90	722	Votes 931 817 417	Excluded Elected 1 Elected 2	Election Quota Quota 417	No 1 1
Burnside Ward Formal Ballot-Papers	Informal Ballot-Papers	Quota	First Preference	Elected or	Votes at Conclusion of	Count
2258	70	753	Votes	Excluded	Election	No
KERSHAW, Hollie McGOVERN, Bill GILBERT, Rob BILLS, Graham			509 370 665 714	Excluded Elected 2 Elected 1	709 370 Quota Quota	2 3 2
Eastwood & Glenunga					Votes at	
Formal Ballot-Papers 2184	Informal Ballot-Papers 99	Quota 729	First Preference Votes	Elected or Excluded	Conclusion of Election	Count No
O'KELLY, Michael PALK, Leni MELICK, Jenni			568 979 637	Elected 1 Elected 2	687 Quota Quota	1 2
Kensington Gardens &			Eine (Votes at	
Formal Ballot-Papers 2156	Informal Ballot-Papers 62	Quota 719	First Preference Votes	Elected or Excluded	Conclusion of Election	Count No
WALKER, Andrea BYRNE, Irene WALLER, Gregory John COLLINS, Christopher CARUSO, Mario PITMAN, Colin FOSTER-JONES, Rod Kensington Park Ward Formal	Informal		226 118 570 565 163 427 87	Excluded Excluded Elected 2 Elected 1 Excluded	315 133 702 Quota 196 554 87 Votes at Conclusion	9 3 17 12 5
Ballot-Papers 2127	Ballot-Papers 57	Quota 710	Preference Votes	Elected or Excluded	of Election	Count No
BREN, Maria CROMPTON, Barbara GERRARD, Paul HARRIS, Peter			157 718 557 695	Excluded Elected 1 Elected 2	160 Quota 637 Quota	3 1 3

Rose Park & Toorak 0	Gardens Ward				Votes at	
Formal	Informal	Quota	First	Flooted or	Conclusion of	Count
Ballot-Papers 2051	Ballot-Papers 49	684	Preference Votes	Elected or Excluded	or Election	Count No
O'BRIEN, Joy L.			283	Elected 2	564	16
SHEPHERD, George WICKHAM, Jean			308 698	Excluded Elected 1	390 Quota	8 1
WILLIAMS, Wally			164	Excluded	166	3
HOLMAN, John READ, Garry J.			273 325	Excluded	308 553	4
•			323		333	
City of Campbelltown Hectorville Ward					Votes at	
Formal	Informal		First		Conclusion	
Ballot-Papers	Ballot-Papers 84	Quota	Preference	Elected or	of Floation	Count
2597 BLACK, Judy	84	866	Votes 1413	Excluded Elected 1	Election Quota	No 1
McILWRAITH, Ross			344	Elected 2	831	3
SCHERER, George			348 492	Excluded	505 779	3
SCALZI, Peter Gorge Ward			492		Votes at	
Formal	Informal		First		Conclusion	
Ballot-Papers 2485	Ballot-Papers 67	Quota 829	Preference Votes	Elected or Excluded	of Election	Count No
PREECE, Bruce	0,	023	192	Excluded	192	2
ALDENHOVEN, Lee			500	Elected 2	758	9
CENTOFANTI, Tony GOLDSTONE, Fred			498 399	Excluded	712 435	3
KOCH, Denis John			412	Excluded	514	5
NICOL, Margaret River Ward			484	Elected 1	Quota Votes at	5
Formal	Informal		First		Conclusion	
Ballot-Papers 2489	Ballot-Papers 101	Quota 830	Preference Votes	Elected or Excluded	of Election	Count No
MATZICK, Jeanne	101	030	1113	Elected 1	Quota	NO
PUCEK, Darko			543		543	
LIAPIS, Steve Soteres			833	Elected 2	Quota	1
Woodforde Ward Formal	Informal		First		Votes at Conclusion	
Ballot-Papers	Ballot-Papers	Quota	Preference	Elected or	of	Count
2505 JENNINGS. Graham	64	836	Votes 1006	Excluded Elected 1	<i>Election</i> Quota	No 1
BECK, Karen			747	Elected 2	Quota	3
KLAEBE-LY, Cathryn (G DREWETT, Jennifer Anr			165 587	Excluded	180 696	3
	.0		33.			
City of Charles Sturt	<u>م</u>				Votes of	
Semaphore Park Ward Formal	u Informal		First		Votes at Conclusion	
Ballot-Papers	Ballot-Papers	Quota	Preference	Elected or	of Floation	Count
2569 FERRAO, Gerard	141	857	Votes 1341	Excluded Elected 1	Election Quota	No 1
BUESNEL, Graham R.			561		804	
RAU, Anna			667	Elected 2	Quota	2
Grange Ward Formal	Informal		First		Votes at Conclusion	
Ballot-Papers	Ballot-Papers 144	Quota	Preference	Elected or	of Floation	Count
3024 SYKES, Paul	144	1009	Votes 991	Excluded Elected 1	Election Quota	No 2
CASHEL, Deb			788		983	
ESPOSITO, Neil HOWLAND, John H.			402 843	Excluded Elected 2	402 Quota	2 3
Henley Ward			0-0	LICOIGU Z	Votes at	3
Formal	Informal	0 1	First	Els 1 1	Conclusion	•
Ballot-Papers 3502	Ballot-Papers 91	Quota 1168	Preference Votes	Elected or Excluded	of Election	Count No
BARRETT, Kate	-		488		755	
DODDS, Tim			1066	Elected 1	Quota	3
LAWRENCE, Julie FITZPATRICK, Jim			257 399	Excluded Excluded	257 518	2 6
TAYLOR, Rob			336	Excluded	379	3
PHILLIPS, Bernie			956	Elected 2	Quota	6

Botal Government Bicetions May	, 2000 Report					
Royal Park Ward					Votes at	
Formal	Informal		First		Conclusion	
Ballot-Papers	Ballot-Papers	Quota	Preference	Elected or	of	Count
2570	213	857	Votes	Excluded	Election	No
WASYLENKO, Tolley			1305	Elected 1	Quota	1
GRANT, Robert Hugh			963	Elected 2	Quota	1
ORMOND, Bruce			302		302	
Findon Ward					Votes at	
Formal	Informal		First		Conclusion	
Ballot-Papers	Ballot-Papers	Quota	Preference	Elected or	of	Count
3250	169	1084	Votes	Excluded	Election	No
HARVIE, Don			124	Excluded	124	2
COTTON, Bernhard			376	Excluded	422	4
OLSEN, Richard (Dick) T	homas		1082	Elected 1	Quota	2
IENCO, Joe			661		800	
DUNCAN, Julie			1007	Elected 2	Quota	4
Kidman Ward					Votes at	
Formal	Informal		First		Conclusion	
Ballot-Papers	Ballot-Papers	Quota	Preference	Elected or	of	Count
2785	129	929	Votes	Excluded	Election	No
PINTO, John			893	Elected 2	Quota	2
CURTIS, Marni			1244	Elected 1	Quota	1
HOROBIN, Andrew Stuar	t		648		832	
Woodville Ward					Votes at	
Formal	Informal		First		Conclusion	
Ballot-Papers	Ballot-Papers	Quota	Preference	Elected or	of	Count
2750	197 [°]	917	Votes	Excluded	Election	No
FREAK, Brian Noel			962	Elected 1	Quota	1
BARROWMAN, Fiona			454	Licotod i	710	'
BLAIKIE, Jonathan Grant			427	Excluded	487	5
EVANS, Haydn			633	Elected 2	Quota	5
GALANTI, Max			274	Excluded	278	3
Beverley Ward					Votes at	
Formal	Informal		First		Conclusion	
Ballot-Papers	Ballot-Papers	Quota	Preference	Elected or	of	Count
2572	174	858	Votes	Excluded	Election	No
AGIUS, Edgar			522		717	
RAMAGE, Nic			341	Excluded	355	3
HALL, Phillip			434	Elected 2	725	8
ODGERS, Lee-Anne			917	Elected 1	Quota	1
LIANG, Larry			358	Excluded	455	5
Hindmarsh Ward					Votes at	
Formal	Informal		First		Conclusion	
Ballot-Papers	Ballot-Papers	Quota	Preference	Elected or	of	Count
2796	167	933	Votes	Excluded	Election	No
BOWEY, Candice			855	Elected 2	Quota	3
RANKINE, Brett W.			433	Excluded	451	3
TSAVARIDIS, John			1025	Elected 1	Quota	1
O'MAHONEY, Damien			483		676	
01 00'11 434 11	• "					
Clare & Gilbert Valleys	Council					
North Ward					Votes at	
Formal	Informal		First		Conclusion	
Ballot-Papers	Ballot-Papers	Quota	Preference	Elected or	of	Count
2075	27	297	Votes	Excluded	Election	No
ACKLAND, Trevor			421	Elected 1	Quota	1
ACKLAND, HEVOI			329	Elected 3	Quota	1
PYNOR, Martin			323			
•			267	Elected 4	Quota	2
PYNOR, Martin HANNAGAN, Sue BENGER, Don			267 215	Elected 4 Elected 5	Quota	5
PYNOR, Martin HANNAGAN, Sue BENGER, Don KOCH, John			267 215 360	Elected 4	Quota Quota	
PYNOR, Martin HANNAGAN, Sue BENGER, Don KOCH, John WARD, Kerry			267 215 360 172	Elected 4 Elected 5 Elected 2	Quota Quota 245	5 1
PYNOR, Martin HANNAGAN, Sue BENGER, Don KOCH, John WARD, Kerry CHAPMAN, Tom			267 215 360 172 188	Elected 4 Elected 5 Elected 2 Elected 6	Quota Quota 245 Quota	5 1 7
PYNOR, Martin HANNAGAN, Sue BENGER, Don KOCH, John WARD, Kerry			267 215 360 172	Elected 4 Elected 5 Elected 2	Quota Quota 245	5 1
PYNOR, Martin HANNAGAN, Sue BENGER, Don KOCH, John WARD, Kerry CHAPMAN, Tom ALDERSON, Keith	ıcil		267 215 360 172 188	Elected 4 Elected 5 Elected 2 Elected 6	Quota Quota 245 Quota	5 1 7
PYNOR, Martin HANNAGAN, Sue BENGER, Don KOCH, John WARD, Kerry CHAPMAN, Tom ALDERSON, Keith	cil		267 215 360 172 188	Elected 4 Elected 5 Elected 2 Elected 6	Quota Quota 245 Quota 140	5 1 7
PYNOR, Martin HANNAGAN, Sue BENGER, Don KOCH, John WARD, Kerry CHAPMAN, Tom ALDERSON, Keith Coorong District Coun Parks Ward			267 215 360 172 188 123	Elected 4 Elected 5 Elected 2 Elected 6	Quota Quota 245 Quota 140 Votes at	5 1 7
PYNOR, Martin HANNAGAN, Sue BENGER, Don KOCH, John WARD, Kerry CHAPMAN, Tom ALDERSON, Keith Coorong District Coun Parks Ward Formal	Informal	Quota	267 215 360 172 188 123	Elected 4 Elected 5 Elected 2 Elected 6 Excluded	Quota Quota 245 Quota 140 Votes at Conclusion	5 1 7 7
PYNOR, Martin HANNAGAN, Sue BENGER, Don KOCH, John WARD, Kerry CHAPMAN, Tom ALDERSON, Keith Coorong District Coun Parks Ward Formal Ballot-Papers	Informal Ballot-Papers	Quota 199	267 215 360 172 188 123 <i>First</i> <i>Preference</i>	Elected 4 Elected 5 Elected 2 Elected 6 Excluded	Quota Quota 245 Quota 140 Votes at Conclusion of	5 1 7 7
PYNOR, Martin HANNAGAN, Sue BENGER, Don KOCH, John WARD, Kerry CHAPMAN, Tom ALDERSON, Keith Coorong District Coun Parks Ward Formal Ballot-Papers 795	Informal	Quota 199	267 215 360 172 188 123 First Preference Votes	Elected 4 Elected 5 Elected 2 Elected 6 Excluded	Quota Quota 245 Quota 140 Votes at Conclusion of Election	5 1 7 7 7
PYNOR, Martin HANNAGAN, Sue BENGER, Don KOCH, John WARD, Kerry CHAPMAN, Tom ALDERSON, Keith Coorong District Coun Parks Ward Formal Ballot-Papers 795 MATTNER, Peter Kevin	Informal Ballot-Papers		267 215 360 172 188 123 First Preference Votes 107	Elected 4 Elected 5 Elected 2 Elected 6 Excluded Elected or Excluded Elected 3	Quota Quota 245 Quota 140 Votes at Conclusion of Election Quota	5 1 7 7 7 Count No 3
PYNOR, Martin HANNAGAN, Sue BENGER, Don KOCH, John WARD, Kerry CHAPMAN, Tom ALDERSON, Keith Coorong District Coun Parks Ward Formal Ballot-Papers 795 MATTNER, Peter Kevin MOORE, Heather	Informal Ballot-Papers 4		267 215 360 172 188 123 <i>First</i> <i>Preference</i> <i>Votes</i> 107 158	Elected 4 Elected 5 Elected 2 Elected 6 Excluded Elected or Excluded Elected 3 Elected 2	Quota Quota Quota 245 Quota 140 Votes at Conclusion of Election Quota Quota	5 1 7 7 7 Count No 3 2
PYNOR, Martin HANNAGAN, Sue BENGER, Don KOCH, John WARD, Kerry CHAPMAN, Tom ALDERSON, Keith Coorong District Coun Parks Ward Formal Ballot-Papers 795 MATTNER, Peter Kevin	Informal Ballot-Papers 4		267 215 360 172 188 123 First Preference Votes 107	Elected 4 Elected 5 Elected 2 Elected 6 Excluded Elected or Excluded Elected 3	Quota Quota 245 Quota 140 Votes at Conclusion of Election Quota	5 1 7 7 7 Count No 3

Mallee Ward	,				Votes at	
Formal	Informal		First		Conclusion	
Ballot-Papers 1040	Ballot-Papers 19	Quota 174	Preference Votes	Elected or Excluded	of Election	Count No
MARSHALL, Steven Edv	vard (Ted)		61	Excluded	90	17
WOIDT, Dianne			133	Elected 4	Quota	2
JAENSCH, Neville Ross			217 240	Elected 2 Elected 1	Quota Quota	1 1
SIMMONS, Paul SQUIRES, Tina			63	Elected I	137	1
WHIBLEY, Evonne			80	Elected 5	164	31
CHEESEMAN, Wayne D	ean		28	Excluded	36	5
FORREST, Mike			27	Excluded	48	9
QUALMANN, Brenton Da	avid		191	Elected 3	Quota	1
Lakes Ward					Votes at	
Formal	Informal	0	First	Floored on	Conclusion of	C
Ballot-Papers 843	Ballot-Papers 11	Quota 169	Preference Votes	Elected or Excluded	er e	Count No
		103				
SCOBIE, Keith L. KING, Judi			175 141	Elected 2 Elected 4	Quota Quota	1 5
BAGSHAW, K. Glen			186	Elected 1	Quota	1
ANGAS, Michel			80	Excluded	84	5
TANNER, Bob			174	Elected 3	Quota	1
STROTHER, Roger			87		122	
District Council of Co	pper Coast					
Kadina Ward	•				Votes at	
Formal	Informal		First		Conclusion	
Ballot-Papers	Ballot-Papers	Quota	Preference	Elected or	of	Count
1568	7	393	Votes	Excluded	Election	No
TALBOT, Roslyn			415	Elected 2	Quota	1
STEVENS, Maureen Har	man		410	Elected 3	Quota	1
PRICE, Dene			485	Elected 1	Quota	1
FROST, Ian (Fred)			258		258	
Moonta Ward					Votes at	
Formal	Informal	0	First	Elected on	Conclusion	0
Ballot-Papers 1774	Ballot-Papers 22	Quota 444	Preference Votes	Elected or Excluded	of Election	Count No
	22	444		LXCIUGEU		NO
FROST, Margaret			215 449	Elected 2	418 Quota	1
TONKIN, Tommy DAVIS, Richard			214	Elected 3	Quota	2
SCHMIDT, H. Bruce			896	Elected 1	Quota	1
Wallaroo Ward					Votes at	
Formal	Informal		First		Conclusion	
Ballot-Papers	Ballot-Papers	Quota	Preference	Elected or	of	Count
1643	26	411	Votes	Excluded	Election	No
BRAND, Albert L.			352	Elected 3	Quota	3
NIOTIS, Judi			403	Elected 2	Quota	2
HICKS, J.B.			281	Elected 1	393	4
POPE, Margaret			607	Elected 1	Quota	1
Regional Council of G	oyder					
Hallett Ward	•				Votes at	
Formal	Informal		First		Conclusion	
Ballot-Papers	Ballot-Papers	Quota	Preference	Elected or	of	Count
340	8	114	Votes	Excluded	Election	No
DUNCAN-TIVER, Paula			89		100	
MATTEY, S. Peter			140	Elected 1	Quota	1
SULLIVAN, Laurie			111	Elected 2	Quota	2
Burra Ward					Votes at	
Formal	Informal	0	First	Elected	Conclusion	Court
Ballot-Papers 963	Ballot-Papers 23	Quota 161	Preference Votes	Elected or Excluded	of Election	Count No
	23	101				
QUINN, Jim KELLOCK, Graham M.			130 313	Elected 2 Elected 1	Quota Quota	2 1
BRADLEY, Robert Wayn	ie		144	Elected 3	Quota	2
WOODGATE, Colleen	-		87	Elected 5	Quota	6
GILL, Adrian (Gilly)			143	Elected 4	Quota	2
WALLIS, Kevin	la la la		65	Excluded	78	6
UNDERWOOD, Trevor J	onn		81		119	

District Council of Grant

District Council of Gra	ınt					
North West Ward					Votes at	
Formal	Informal		First		Conclusion	
Ballot-Papers	Ballot-Papers	Quota	Preference	Elected or	of	Count
497	16	166	Votes	Excluded	Election	No
PITTARD, Mary-Ann			69		69	
GILES, Ian			210	Elected 2	Quota	1
GILBERTSON, Tanya Jo	anne		218	Elected 1	Quota	1
North East Ward	a		2.0		Votes at	•
Formal	Informal		First		Conclusion	
Ballot-Papers	Ballot-Papers	Quota	Preference	Elected or	of	Count
419	14	140	Votes	Excluded	Election	No
	17	140				
URQUHART, Malcolm			188	Elected 1	Quota	1
MEGAW, Tom			175	Elected 2	Quota	1
HAY, Albert			56		56	
South East Ward					Votes at	
Formal	Informal		First		Conclusion	
Ballot-Papers	Ballot-Papers	Quota	Preference	Elected or	of	Count
647	13	216	Votes	Excluded	Election	No
LAMOND, Peter			290	Elected 1	Quota	1
LASLETT, Len			260	Elected 2	Quota	1
SPEHR, Alan L			97		97	
West Ward					Votes at	
Formal	Informal		First		Conclusion	
Ballot-Papers	Ballot-Papers	Quota	Preference	Elected or	of	Count
656	12	219	Votes	Excluded	Election	No
COLLINS, Brian			194	Elected 2	Quota	2
WELLS. Peter M.			99	Licotod 2	144	_
PEGLER, Don			363	Elected 1	Quota	1
r EGEEN, Bon			000	Licotod	Quota	
City of Holdfast Bay						
•					V2422.24	
Glenelg Ward	Informal		Firet		Votes at	
Formal	Informal	Ouete	First Preference	Elected or	Conclusion of	Count
Ballot-Papers 2903	Ballot-Papers 84	Quota 726	Votes	Excluded	or Election	No
	04	720				
MACASKILL, Pat			1019	Elected 1	Quota	1
McDERMOTT, Heather			455	=1	614	_
DEAKIN, Sandra			505	Elected 3	Quota	3
DIXON, Peter William			924	Elected 2	Quota	1
Somerton Ward					Votes at	
Formal	Informal		First		Conclusion	
Ballot-Papers	Ballot-Papers	Quota	Preference	Elected or	of	Count
2868	65	718	Votes	Excluded	Election	No
LUSH, Cheryl			794	Elected 1	Quota	1
TELFER, Raelene June			538	Elected 2	Quota	5
ROLLOND, Ken			545	Elected 3	Quota	5
BOUCHEE, Mikki			318	Excluded	358	5
TATE, Petrina			314	Excluded	319	3
CLAYTON, Barry			359		611	
Brighton Ward					Votes at	
Formal	Informal		First		Conclusion	
Ballot-Papers	Ballot-Papers	Quota	Preference	Elected or	of	Count
	Ballot-Papers 60	Quota 760	Preference Votes	Elected or Excluded	of Election	Count No
Ballot-Papers 3038	60					
Ballot-Papers	60		Votes		Election	
Ballot-Papers 3038 HOWIESON, Benjamin J	60		Votes 317	Excluded	Election 375	No
Ballot-Papers 3038 HOWIESON, Benjamin J NORTON, Alan C. DEAKIN, Jon HOUNSLOW, Ralph	60 ames		Votes 317 1591 488 208	Excluded Elected 1	Election 375 Quota	No 1 2
Ballot-Papers 3038 HOWIESON, Benjamin J NORTON, Alan C. DEAKIN, Jon	60 ames		Votes 317 1591 488	Excluded Elected 1	Election 375 Quota Quota	No 1
Ballot-Papers 3038 HOWIESON, Benjamin J NORTON, Alan C. DEAKIN, Jon HOUNSLOW, Ralph	60 ames		Votes 317 1591 488 208	Elected 1 Elected 3	Election 375 Quota Quota 306	No 1 2
Ballot-Papers 3038 HOWIESON, Benjamin J NORTON, Alan C. DEAKIN, Jon HOUNSLOW, Ralph SWIDERCZUK, Dariusz	60 ames		Votes 317 1591 488 208	Elected 1 Elected 3	Election 375 Quota Quota 306 Quota	No 1 2
Ballot-Papers 3038 HOWIESON, Benjamin J NORTON, Alan C. DEAKIN, Jon HOUNSLOW, Ralph SWIDERCZUK, Dariusz Seacliff Ward	60 ° ames J.		Votes 317 1591 488 208 434	Elected 1 Elected 3	Election 375 Quota Quota 306 Quota Votes at	No 1 2
Ballot-Papers 3038 HOWIESON, Benjamin J NORTON, Alan C. DEAKIN, Jon HOUNSLOW, Ralph SWIDERCZUK, Dariusz Seacliff Ward Formal	60° ames J. <i>Informal</i>	760	Votes 317 1591 488 208 434 First	Elected 1 Elected 3 Elected 2	Election 375 Quota Quota 306 Quota Votes at Conclusion	No 1 2 2
Ballot-Papers 3038 HOWIESON, Benjamin J NORTON, Alan C. DEAKIN, Jon HOUNSLOW, Ralph SWIDERCZUK, Dariusz S Seacliff Ward Formal Ballot-Papers 2706	ames J. Informal Ballot-Papers 58	760 Quota	Votes 317 1591 488 208 434 First Preference Votes	Elected 1 Elected 3 Elected 2 Elected or Excluded	Election 375 Quota Quota 306 Quota Votes at Conclusion of Election	No 1 2 2 Count No
Ballot-Papers 3038 HOWIESON, Benjamin J NORTON, Alan C. DEAKIN, Jon HOUNSLOW, Ralph SWIDERCZUK, Dariusz Seacliff Ward Formal Ballot-Papers 2706 RAMPLING, Paul Thoma	ames J. Informal Ballot-Papers 58	760 Quota	Votes 317 1591 488 208 434 First Preference Votes 291	Elected 1 Elected 3 Elected 2 Elected or Excluded Excluded	Election 375 Quota Quota 306 Quota Votes at Conclusion of Election 320	No
Ballot-Papers 3038 HOWIESON, Benjamin J NORTON, Alan C. DEAKIN, Jon HOUNSLOW, Ralph SWIDERCZUK, Dariusz S Seacliff Ward Formal Ballot-Papers 2706 RAMPLING, Paul Thomal HOLT, Peter	ames J. Informal Ballot-Papers 58	760 Quota	Votes 317 1591 488 208 434 First Preference Votes 291 569	Elected 1 Elected 3 Elected 2 Elected or Excluded	Election 375 Quota Quota 306 Quota Votes at Conclusion of Election	No 1 2 2 Count No
Ballot-Papers 3038 HOWIESON, Benjamin J NORTON, Alan C. DEAKIN, Jon HOUNSLOW, Ralph SWIDERCZUK, Dariusz Seacliff Ward Formal Ballot-Papers 2706 RAMPLING, Paul Thoma	ames J. Informal Ballot-Papers 58	760 Quota	Votes 317 1591 488 208 434 First Preference Votes 291	Elected 1 Elected 3 Elected 2 Elected or Excluded Excluded Excluded Elected 3	Election 375 Quota Quota 306 Quota Votes at Conclusion of Election 320 Quota	No
Ballot-Papers 3038 HOWIESON, Benjamin J NORTON, Alan C. DEAKIN, Jon HOUNSLOW, Ralph SWIDERCZUK, Dariusz C. Seacliff Ward Formal Ballot-Papers 2706 RAMPLING, Paul Thomal HOLT, Peter EDWARDS, Rod	ames J. Informal Ballot-Papers 58	760 Quota	Votes 317 1591 488 208 434 First Preference Votes 291 569 887	Elected 1 Elected 3 Elected 2 Elected or Excluded Excluded Excluded Elected 3	Election 375 Quota Quota 306 Quota Votes at Conclusion of Election 320 Quota Quota	No

District Council of Kapunda and Light

District Council of Kap	ounda and Ligr	ıt				
Dutton Ward					Votes at	
Formal Ballot-Papers 852	Informal Ballot-Papers 25	Quota 285	First Preference Votes	Elected or Excluded	Conclusion of Election	Count No
JANSON, Peter CARRICK, Bill			339 88	Elected 1	Quota 101	1
JONES, Joyce Mary HORNSEY, Robert			144 281	Elected 2	158 Quota	2
Light Ward					Votes at	
Formal Ballot-Papers 1092	Informal Ballot-Papers 15	Quota 274	First Preference Votes	Elected or Excluded	Conclusion of Election	Count No
REICHSTEIN, Lynette SCOTT, Dave			520 169	Elected 1	Quota 233	1
JOHNSON, Cobbie RYAN, Terry			55 199	Excluded Elected 2	70 Quota	3 3
HOWARD, Rob			149	Elected 3	Quota	3
Western Barossa Ward					Votes at	
Formal Ballot-Papers 1071	Informal Ballot-Papers 21	Quota 268	First Preference Votes	Elected or Excluded	Conclusion of Election	Count No
MOODY, Michael			108	Excluded	121	3
SKEVINGTON, Mike			214	Elected 2	Quota	3
SCHMAAL, Natalie			366	Elected 1	Quota	1
ROGERS, Jim REARDON, Wayne			195 188	Elected 3	231 Quota	3
REARDON, Wayne			100	Elected 3	Quota	3
District Council of Lac	epede					
Kingston Ward	-				Votes at	
Formal	Informal		First		Conclusion	
Ballot-Papers	Ballot-Papers	Quota	Preference	Elected or	of	Count
640	6	129	Votes	Excluded	Election	No
STRATTON, Ken			24	Excluded	30	4
GRIBBLE, Graham E.			76	Elected 3	Quota	7
PETERS, Gary			176	Elected 1	Quota	1
McBRIDE, Keith RANDALL, Tom			76 56	Elected 4 Excluded	123 71	13 7
USHER, Graham			84	LXCIGGCG	113	,
BEAMES, Geoff			148	Elected 2	Quota	1
Woolmit Ward					Votes at	
Formal	Informal		First		Conclusion	
Ballot-Papers 408	Ballot-Papers 2	Quota 103	Preference Votes	Elected or Excluded	of Election	Count No
FLINT, Evan Roy			180	Elected 1	Quota Quota	1
OBST, Julie NULTY, Bruce			112 76	Elected 2 Elected 3	Quota	1 2
BARTON, Pat			40	Licotod o	60	-
District Council of Mal	lala					
Mallala Ward					Votes at	
Formal	Informal	<u> </u>	First		Conclusion	<u>.</u> .
Ballot-Papers 494	Ballot-Papers 18	Quota 165	Preference Votes	Elected or Excluded	of Election	Count No
PARSONS, David L. STRUDWICKE, Marcus PICARD, Michael Anthon	у		95 328 71	Elected 2 Elected 1	Quota Quota 126	2 1
Two Wells Ward					Votes at	
Formal	Informal	01	First	Elect 1	Conclusion	0
Ballot-Papers 707	Ballot-Papers 23	Quota 177	Preference Votes	Elected or Excluded	of Election	Count No
GAMEAU, Margaret STOJANOVSKI, Rose			205 109	Elected 2	Quota 144	1
DANIELE, Joe			254	Elected 1	Quota	1
MAGRO, Suzanne			139	Elected 3	Quota	2

Locai Governmeni Elections - May	2000 - Kepori					
Lewiston Ward Formal Ballot-Papers	Informal Ballot-Papers	Quota	First Preference	Elected or	Votes at Conclusion of	Count
763 GODFREY, Dean Herbert GOULTER, Gerry T. SUMMETION, B.J. (Tom		153	Votes 69 120 186	Excluded Elected 4 Elected 3 Elected 2	Election Quota Quota Quota	No 4 3 1
RAMMELL, Sheila RAMMELL, Chris FABRICI, Rudi			80 45 263	Elected 1	90 52 Quota	1
Corporation of the City	of Marion					
East Ward Formal	Informal		First		Votes at Conclusion	
Ballot-Papers 5271	Ballot-Papers 232	Quota 1318	Preference Votes	Elected or Excluded	of Election	Count No
WATTS, Graham K. HERRAMAN, Joan ZIMMERMANN, Alex McLEOD, Donald West Ward			1430 1790 1284 767	Elected 2 Elected 1 Elected 3	Quota Quota Quota 935 Votes at	1 1 2
Formal Ballot-Papers 5277	Informal Ballot-Papers 154	<i>Quota</i> 1320	First Preference Votes	Elected or Excluded	Conclusion of Election	Count No
WOOLLEY, Ray VELISKOU, Vicky			1693 931	Elected 1	Quota 1296	1
BROWN, Vincent Neil WHENNAN, Irene			1581 1072	Elected 2 Elected 3	Quota Quota	1 3
Central Ward Formal	Informal		First		Votes at Conclusion	
Ballot-Papers 5289	Ballot-Papers 141	Quota 1323	Preference Votes	Elected or Excluded	of Election	Count No
SENIOR, Clem DONLEY, Bob KULSHRESTHA, Devend STAKER, Clarke	lra		1299 2153 289 337	Elected 3 Elected 1	Quota Quota 355 430	2 1
South Ward			1211	Elected 2	Quota Votes at	2
Formal Ballot-Papers 4670	Informal Ballot-Papers 190	<i>Quota</i> 1168	First Preference Votes	Elected or Excluded	Conclusion of Election	Count No
BORST, René MOORMAN, Keith T. DURWARD, Rob CONNOR, Cheryl			531 585 1296 2258	Elected 3 Elected 2 Elected 1	976 Quota Quota Quota	2 1 1
Mid Murray Council						
River South Ward Formal Ballot-Papers 1062	Informal Ballot-Papers 18	Quota 355	First Preference Votes	Elected or Excluded	Votes at Conclusion of Election	Count No
KLUGE, Mike BURGESS, Dave			469 243	Elected 1	Quota 313	1
BOND, lan Sturt Ward			350	Elected 2	Quota Votes at	2
Formal Ballot-Papers 699	Informal Ballot-Papers 12	Quota 234	First Preference Votes	Elected or Excluded	Conclusion of Election	Count No
PETERSON, Norman SMITH, Les LILLECRAPP, Roger Male	colm		209 124 366	Elected 2 Elected 1	Quota 185 Quota	2 1
River North Ward Formal	Informal		First		Votes at Conclusion	
Ballot-Papers 1369	Ballot-Papers 26	Quota 343	Preference Votes	Elected or Excluded	of Election	Count No
NICKOLLS, Allen KNIPE, Heather LINDNER, John SAYERS, Ken MUSTARD, Ross			379 343 415 130 102	Elected 2 Elected 3 Elected 1	Quota Quota Quota 130 102	1 1 1

City of Mitcham	,					
Boorman Ward					Votes at	
Formal Ballot-Papers 2752	Informal Ballot-Papers 38	Quota 918	First Preference Votes	Elected or Excluded	Conclusion of Election	Count No
HART, Cathryn PRITCHARD, Michael			1404 435	Elected 1	Quota 695	1
ROWE, David JARELL, Derron J. BLANKS, Lori			471 134 308	Elected 2 Excluded Excluded	895 181 463	8 3 5
Gault Ward					Votes at	_
Formal	Informal		First		Conclusion	
Ballot-Papers 2890	Ballot-Papers 41	Quota 964	Preference Votes	Elected or Excluded	of Election	Count No
FISHER, Stephen Edward ADCOCK, Chris MACDONALD, Peter	d		1101 862 503	Elected 1 Elected 2	Quota Quota 754	1 3
CLARK, Grant			424	Excluded	437	3
Babbage Ward Formal	Informal		First		Votes at Conclusion	
Ballot-Papers 2633	Ballot-Papers 67	Quota 878	Preference Votes	Elected or Excluded	of Election	Count No
GELLIE, Christopher WARREN, Richard HOEBEE, Eldert			1351 719 563	Elected 1 Elected 2	Quota Quota 711	1 2
The Park Ward Formal	Informal		First		Votes at Conclusion	
Ballot-Papers 3134	Ballot-Papers 36	Quota 1045	Preference Votes	Elected or Excluded	of Election	Count No
HUMPHRIES, Moira P. C MARSHALL, Bob TWELFTREE, Bruce Cha			530 1551 300	Elected 1	641 Quota 400	1
CAMPBELL, Colin			753	Elected 2	Quota	2
District Council of Mou	unt Barker					
North Ward					Votes at	
Formal	Informal	0	First	Elected an	Conclusion	0
Ballot-Papers 2594	Ballot-Papers 72	Quota 519	Preference Votes	Elected or Excluded	of Election	Count No
TSIGROS, Nick PALESY, Ralph			725 536	Elected 1 Elected 3	Quota Quota	1 1
STOKES, Lyn			447	Elected 4	Quota	2
WEST, Ron			268		310	
ALLEN, Jeannette			618	Elected 2	Quota	1
Central Ward Formal	Informal		First		Votes at Conclusion	
Ballot-Papers 2668	Ballot-Papers 70	Quota 534	Preference Votes	Elected or Excluded	of Election	Count No
LINDSAY, Tex			342	Elected 3	Quota	16
GAMBLE, Bruce ROGERS, Nathan			312 121	Elected 4 Excluded	Quota 123	23 3
CHESTER, Peter			210	Excluded	239	9
HADDY, Brian			259		423	
ZANKER, Joan FERGUSON, Ann Shirley	,		468 571	Elected 2 Elected 1	Quota Quota	5 1
BAILS, Michael			212	Excluded	313	16
COOPER, Jack			173	Excluded	190	5
South Ward	Informal		Eirot		Votes at Conclusion	
Formal Ballot-Papers 1239	Informal Ballot-Papers 46	Quota 414	First Preference Votes	Elected or Excluded	of Election	Count No
IRVINE, Roger Stuart McCARTY, Douglas FRASER, Stewart			312 82 272	Elected 2 Excluded	402 82 387	5 2
SCHMIDT, Ivar			186	Excluded	199	3
ROTHE, Allen			387	Elected 1	Quota	3

City of Mount Gambier	•					
North West Ward Formal Ballot-Papers	Informal Ballot-Papers	Quota	First Preference	Elected or	Votes at Conclusion of	Count
1804	39	602	Votes	Excluded	Election	No
SMOLDERS, Theo DRINKELL, Owen			264 221		293 273	
TESKE, Paul			865	Elected 1	Quota	1
PERSELLO, Jan South East Ward			454	Elected 2	Quota Votes at	2
Formal	Informal		First		Conclusion	
Ballot-Papers 1648	Ballot-Papers 28	Quota 550	Preference Votes	Elected or Excluded	of Election	Count No
JEFFREE, David			518	Elected 2	Quota	2
DOWDELL, Allan Roy TREGOWETH, Jan			477 653	Elected 1	532 Quota	1
District Council of Mou	ınt Remarkahle					
Appila Ward	int itema kabie				Votes at	
Formal Ballot-Papers	Informal	Overte	First	Flooring on	Conclusion	Count
360	Ballot-Papers 3	Quota 121	Preference Votes	Elected or Excluded	of Election	Count No
McKERLIE, Trevor D.			79	Elected 2	Quota	2
VOGELSANG, Leon Neil ELLIS, Robert F.			215 66	Elected 1	Quota 108	1
Rural City of Murray B	ridge					
Mobilong Ward	_				Votes at	
Formal Ballot-Papers	Informal Ballot-Papers	Quota	First Preference	Elected or	Conclusion of	Count
2093	50	524	Votes	Excluded	Election	No
LEYLAND, Kath SCHUBERT, Clem			270 556	Elected 3 Elected 2	508 Quota	12 1
STEGMEYER, Dirk			228		450	
WEINMANN, Theo SERT, Adnan			752 75	Elected 1 Excluded	Quota 92	1 4
MORITZ, Steve			212	Excluded	305	7
Brinkley Ward Formal	Informal		First		Votes at Conclusion	
Ballot-Papers 2010	Ballot-Papers 66	Quota 503	Preference Votes	Elected or Excluded	of Election	Count No
STEINBORNER, Keith	00	303	173	Excluded	271	17
FEGAN, Terry			190 157	Excluded	350 221	9
CLARK, Brian WHITTAKER, Trevor			207	Elected 3	443	28
SANDERS, Fred PEARSON, Bruce			106 706	Excluded Elected 1	141 Quota	3 1
BLUCHER, Errol (Bluch)			107	Excluded	168	5
ENGLAND, Bob Monarto Ward			364	Elected 2	Quota Votes at	9
Formal	Informal	•	First		Conclusion	•
Ballot-Papers 2004	Ballot-Papers 38	Quota 502	Preference Votes	Elected or Excluded	of Election	Count No
WEINERT, Milton			642 261	Elected 1 Excluded	Quota	1 5
WILHELM, Maurice John SIMMONS, Keith			308	Elected 3	336 494	9
FABBIAN, Lui WILLIAMS, Mike			318 264	Elected 2	Quota 463	6
TYERMAN, Andrew			211	Excluded	236	3
Northern Areas Counc	il					
Jamestown Ward Formal	Informal		First		Votes at Conclusion	
Ballot-Papers	Ballot-Papers	Quota	Preference	Elected or	of	Count
1196	10	240	Votes	Excluded	Election	No
SPARKS, Frederick Charl ROBINSON, Merv	e s		264 321	Elected 2 Elected 1	Quota Quota	1 1
CATFORD, Malcolm SIMS, Garry			223 45	Elected 3 Excluded	Quota 52	2 5
CLARK, Denis Vincent			109	Elected 4	221	16
PRIOR, Max THOMAS, Malcolm Dean	Garfield		95 139	Excluded	132 214	9

Rocky River Ward	.,				Votes at	
Formal	Informal		First		Conclusion	
Ballot-Papers 903	Ballot-Papers 6	Quota 226	Preference Votes	Elected or Excluded	of Election	Count No
WOOLFORD, Allan WILLIAMS, Davydd			239 176	Elected 3	Quota 176	1
CHAPMAN, June McPHERSON, Donald F			247 241	Elected 1 Elected 2	Quota Quota	1 1
City of Norwood, Payı	neham & St. Pe	ters				
East Adelaide/Hackne	•				Votes at	
Formal Ballot-Papers	Informal Ballot-Papers	Quota	First Preference	Elected or	Conclusion of	Count
1620	26	541	Votes	Excluded	Election	No
PASALIDIS, Isaac CREE, David			628 490	Elected 1	Quota 515	1
BALAN, Elizabeth			502	Elected 2	Quota	2
Stepney/Maylands Wa					Votes at	
Formal Ballot-Papers	Informal Ballot-Papers	Quota	First Preference	Elected or	Conclusion of	Count
1202	22	401	Votes	Excluded	Election	No
SHORNE, Dorothy			187	Elected 2	360	10
HOSEASON-SMITH, Ma SMERNOS, Peter	axwell		170 111	Excluded Excluded	190 111	3 2
KLEANTHI, Effy			306	Elected 1	Quota	3
BIBBO, Salvatore			191	Excluded	239	6
MOORE, Evonne			237		314	
Torrens Ward					Votes at	
Formal	Informal Ballot-Papers	Quota	First Preference	Elected or	Conclusion of	Count
Ballot-Papers 2053	54	514	Votes	Excluded	Election	No
ANDREWS, Darren			255		307	
LOVETT, Judith			765 628	Elected 1	Quota	1 1
BRIA, Robert GRANOZIO, Connie			405	Elected 2 Elected 3	Quota Quota	2
Payneham Ward			100	2,00,000	Votes at	_
Formal	Informal		First		Conclusion	
Ballot-Papers	Ballot-Papers	Quota	Preference	Elected or	of	Count
1386	66	463	Votes	Excluded	Election	No
MALABELLO, Joe			153		153	
DOTTORE, Carlo SCALZI, Jack			706 527	Elected 1 Elected 2	Quota Quota	1 1
Trinity Ward			321	Elected 2	Votes at	,
Formal	Informal		First		Conclusion	
Ballot-Papers	Ballot-Papers	Quota	Preference	Elected or	of	Count
1448	32	483	Votes	Excluded	Election	No
BOULT, Peter			657	Elected 1	Quota	1
WINCKEL, Sue MANSER, Lance			421 370	Elected 2	Quota 438	2
Norwood/Kent Town	Mard		370		Votes at	
Formal	Informal		First		Conclusion	
Ballot-Papers	Ballot-Papers	Quota	Preference	Elected or	of	Count
1504	26	502	Votes	Excluded	Election	No
WHITINGTON, Sue			497	Elected 2	Quota	2
WORMALD, Paul			611	Elected 1	Quota	1
SAVA, Charles OEHME, Keith			126 270		132 291	
Kensington Ward			210		Votes at	
Formal	Informal		First		Conclusion	
Ballot-Papers	Ballot-Papers	Quota	Preference	Elected or	of	Count
1361	23	454	Votes	Excluded	Election	No
PIERSON, Christine			342	Elected 2	444	8
DAVIS, Kitty			93	Excluded	98 Ouete	3
DE FAZIO, Reno RUNDLE, Geoff			503 225	Elected 1	Quota 381	1
AUSTIN, Peter			198	Excluded	254	5
					_• .	-

City of Onkaparinga						
McLaren Ward					Votes at	
Formal	Informal		First		Conclusion	
Ballot-Papers	Ballot-Papers	Quota	Preference	Elected or	of	Count
3226	124	1076	Votes	Excluded	Election	No
SIMES, Grant M.			781		1022	
BAYLISS, Brett Darren			390	Excluded	390	2
SHARP, Sandra			901	Elected 1	Quota	3
SUMMERS, Carol			600	Elected 2	1023	5
HUNT, Leath			554	Excluded	653	3
South Coast Ward					Votes at	
Formal	Informal		First		Conclusion	
Ballot-Papers	Ballot-Papers	Quota	Preference	Elected or	of	Count
6347	203	1587	Votes	Excluded	Election	No
APAP, George			946		1337	_
PARKER, John			311	Excluded	395	7
DUNNETT, Colin	_		968	Elected 3	1465	23
ROSENBERG, Lorraine	F.		2054	Elected 1	Quota	1
PEAT, Richard WHICKER, Leslie E. (Te	w)		1523 207	Elected 2 Excluded	Quota 260	2 4
ROBERTS, Paul F.	x)		338	Excluded	602	13
Hunt Ward			000	LXGIGGEG	Votes at	10
Formal	Informal		First		Conclusion	
Ballot-Papers	Ballot-Papers	Quota	Preference	Elected or	of	Count
2610	235	871	Votes	Excluded	Election	No
ALLEN. Brian John			1226	Elected 1	Quota	1
FLAHERTY, Tim			863	Elected 2	Quota	2
McINNES, John			521	2.00.00 2	655	_
Noarlunga Ward			02.		Votes at	
Formal	Informal		First		Conclusion	
Ballot-Papers	Ballot-Papers	Quota	Preference	Elected or	of	Count
2693	181	898	Votes	Excluded	Election	No
FERGUSON, Arthur (Arti	(e)		814		874	
ROWLAND, Bill	0)		832	Elected 2	Quota	2
JAMIESON, William			1047	Elected 1	Quota	1
O'Sullivan Ward					Votes at	
Formal	Informal		First		Conclusion	
Ballot-Papers	Ballot-Papers	Quota	Preference	Elected or	of	Count
3100	241	1034	Votes	Excluded	Election	No
OAKES, Alan			1711	Elected 1	Quota	1
MANSON, Rex			460		763	
AMEZDROZ, Alan			929	Elected 2	Quota	2
Thalassa Ward					Votes at	
Formal	Informal		First		Conclusion	
Ballot-Papers	Ballot-Papers	Quota	Preference	Elected or	of	Count
5974	231	1494	Votes	Excluded	Election	No
FLETCHER, Trevor			2375	Elected 1	Quota	1
PINE, Graham			621		948	
CUNNINGHAM, Col			1543	Elected 2	Quota	1
PARSLOW, Darryl			1435	Elected 3	Quota	2
Knox Ward					Votes at	
Formal	Informal		First		Conclusion	
Ballot-Papers	Ballot-Papers	Quota	Preference	Elected or	of	Count
3422	239	1141	Votes	Excluded	Election	No
BOWEN, Gerry			841		841	
BROWN, Sandra			1370	Elected 1	Quota	1
ERWIN, Doreen Ann			1211	Elected 2	Quota	1
City of Playford						
City of Playford					Wara	
Ward 1	Informal		Eiret		Votes at	
· ·	Informal Ballot-Papers	Quota	First Preference	Elected or	Votes at Conclusion of	Count

1 unt 3099 138 775 Votes Excluded **Election** No NORRIS, Julie Ann HENSCHKE, Brenton Leslie 554 Elected 2 Quota 13 391 549 2 4 JEISMAN, Cheryl 148 Excluded 148 EYNDHOVEN, John 203 Excluded 221 BOUNDY, Geoff ACKLAND, Neal 357 Excluded Excluded 444 13 7 252 314 MORRIS, Mick 421 Elected 3 Quota 13 MUSOLINO, Dino 773 Elected 1 Quota 2

Ward 2	y =				Votes at	
Formal	Informal		First		Conclusion	
Ballot-Papers 3397	Ballot-Papers 138	Quota 850	Preference Votes	Elected or Excluded	of Election	Count No
SNEWIN, David			595	Elected 3	Quota	13
TUNCKS, Cathryn			280	Excluded	280	2
WISSELL, Shirley GILL, Pauline			750 476	Elected 1 Excluded	Quota 804	2 13
STRAUSS, Rachel			340	Excluded	372	4
CAVA, Nick			510	Elected 2	Quota	13
WEBB, Jack			446	Excluded	518	7
Ward 3 Formal	Informal		First		Votes at Conclusion	
Ballot-Papers	Ballot-Papers	Quota	Preference	Elected or	of	Count
2307	84	770	Votes	Excluded	Election	No
FEDERICO, Joe			215	Excluded	235	3
CLARKE, Kestie			182	Excluded	182	2
STEVENS, Mike ROGERS, Barry			395 228	Excluded	592 295	5
HAYDEN, Matthew			729	Elected 1	Quota	2
CRAIG, Andrew			558	Elected 2	753	8
Ward 4			_		Votes at	
Formal Ballot-Papers	Informal Ballot-Papers	Quota	First Preference	Elected or	Conclusion of	Count
2946	129	737	Votes	Excluded	Election	No
LEVITT, Don	1-0		834	Elected 1	Quota	1
GOOLEY, Coral			706	Elected 2	Quota	3
HELEY, Shane			354	Excluded	368	3
WATTS, Ron O'REILLY, Max			397 655	Elected 3	492 Quota	3
Ward 5			000	Licoted 0	Votes at	O
Formal	Informal		First		Conclusion	
Ballot-Papers	Ballot-Papers	Quota	Preference	Elected or	of	Count
2037	124	680	Votes	Excluded	Election	No
RYAN, Dennis SHAW, Iris			939 721	Elected 1 Elected 2	Quota Quota	1 1
SALAMON, Peter			377	Liected 2	377	į
Ward 6					Votes at	
Formal	Informal		First		Conclusion	
Ballot-Papers 2221	Ballot-Papers 146	Quota 741	Preference Votes	Elected or Excluded	of Election	Count No
	140	741	1347	Elected 1	Quota	1
BEBBINGTON, Julie MACMILLAN, Duncan			636	Elected 2	Quota	2
STOKES-THOMPSON,	Frederick		238		425	_
City of Port Adelaide	Enfield					
Outer Harbour Ward	Lilliela				Votes of	
Formal	Informal		First		Votes at Conclusion	
Ballot-Papers	Ballot-Papers	Quota	Preference	Elected or	of	Count
3800	218	1267	Votes	Excluded	Election	No
SUTTON, Phil			1116	Florita d O	1116	4
HANSEN, Patrick JOHANSEN, Bruce			1308 1376	Elected 2 Elected 1	Quota Quota	1 1
Semaphore Ward			1070	Liootod i	Votes at	
Formal	Informal		First		Conclusion	
Ballot-Papers	Ballot-Papers	Quota	Preference	Elected or	of	Count
3490	113	1164	Votes	Excluded	Election	No
NICHOLLS, Peter TELFORD, Anni			1011 665	Elected 1	Quota 1009	9
CASE, David			819	Elected 2	1083	17
MOFFATT, Sheila			450	Excluded	579	9
GRAY, Cecil MORAN, Mark			169 180	Excluded Excluded	169 191	2 3
WEBB, Debbie M.			196	Excluded	234	5
Port Adelaide Ward					Votes at	
Formal	Informal	_	First		Conclusion	
Ballot-Papers 3401	Ballot-Papers 184	Quota 1134	Preference Votes	Elected or Excluded	of Election	Count No
	104	1134		Excluded		
McGOWAN, John ALLEN, Deidree			691 863	Excluded Elected 1	691 Quota	2 2
GUSCOTT, Ray			815		963	
SNADDEN, Joyce			1032	Elected 2	Quota	2

Local Government Elections - May	2000 - Kepori					
Enfield Ward					Votes at	
Formal	Informal		First		Conclusion	
Ballot-Papers	Ballot-Papers	Quota	Preference	Elected or	of	Count
5023	269	1256	Votes	Excluded	Election	No
KING, Trevor Allan			737	FI410	834	0
McKAY, Peter Robert			1160	Elected 3	Quota	2
MARTIN, Carol			1440	Elected 2	Quota	1
STOCK, Mike			1686	Elected 1	Quota	1
Klemzig Ward					Votes at	
Formal	Informal		First		Conclusion	
Ballot-Papers	Ballot-Papers	Quota	Preference	Elected or	of	Count
3559	154	1187	Votes	Excluded	Election	No
BONNER, Ron			961		1090	
BRADBROOK, Jenny			1203	Elected 1	Quota	1
RICHARDSON, Daniel			146	Excluded	148	3
BARCA, Tony			991	Elected 2	1174	8
FISHER, Robert John			258	Excluded	289	5
Northfield Ward			200	2/10/10/00	Votes at	·
	Informal		Fire			
Formal	Informal	Ouete	First	Elected or	Conclusion	Count
Ballot-Papers	Ballot-Papers	Quota	Preference	Elected or	of	Count
3724	194	1242	Votes	Excluded	Election	No
McBRIDE, Gregory (Greg)		387		453	
McCARTHY, Kevin	,		991	Elected 2	Quota	2
BASHAM, Mark			1722	Elected 1	Quota	1
JONES, Állan			425		542	
WILSON, Gordon			199		239	
Corporation of the City	of Port Augus	sta				
Copley Ward	•				Votes at	
Formal	Informal		First		Conclusion	
	Ballot-Papers	Oueta	Preference	Elected or	of	Count
Ballot-Papers 628	Dallot-Papers 1	Quota 315	Votes	Excluded	Election	No
020		313	voies	Excluded	Election	NO
COULTHARD, Gordon			83		83	
CLARK, Geoffrey			545	Elected 1	Quota	1
Tassie Ward					Votes at	
Formal	Informal		First		Conclusion	
Ballot-Papers	Ballot-Papers	Quota	Preference	Elected or	of	Count
449	7	225	Votes	Excluded	Election	No
	•			ZXOIGGGG		
BOHLIN, Gordon			213		213	
WILLIAMS, Rob			236	Elected 1	Quota	1
Stirling Ward					Votes at	
Formal	Informal		First		Conclusion	
Ballot-Papers	Ballot-Papers	Quota	Preference	Elected or	of	Count
661	3	331	Votes	Excluded	Election	No
SOLOMON, Peter			416	Elected 1	Quota	1
MAFRICI, Frank			245	Licotod i	245	
W a raoi, i raina			210		210	
City of Prospect						
Nailsworth Ward					Votes at	
Formal	Informal	_	First		Conclusion	
Ballot-Papers	Ballot-Papers	Quota	Preference	Elected or	of	Count
1137	27	380	Votes	Excluded	Election	No
WARD, David			352	Elected 2	Quota	2
HARRIS, Allen			613	Elected 1	Quota	1
WASLEY, Lan Hoang			172		246	
Kingston Ward					Votes at	
Formal	Informal		First		Conclusion	
		Ouete	Preference	Elected or	of	Count
Ballot-Papers	Ballot-Papers	Quota 345	Votes	Excluded	Election	Count No
1033	38	343		Excluded	Election	NO
DIXON, Ashley			532	Elected 1	Quota	1
VAN VELSEN, Margaret F	Ruth		321	Elected 2	Quota	2
CHIRMULEY, Dilip			180		258	
Fitzroy Ward					Votes at	
Formal	Informal		First		Conclusion	
Ballot-Papers	Ballot-Papers	Quota	Preference	Elected or	of	Count
1014	24	339	Votes	Excluded	Election	No
		505				
MAGERS, Andrew Stever	1		442	Elected 1	Quota	1
RAPTIS, Stavroula			203	= 1 =	314	
MITCHELL, Kate			220	Elected 2	316	4
MAIO, Nicholas			149	Excluded	178	3

Local Government Elections - May	2000 - Kepori					
City of Port Lincoln Kirton Ward	Informal		Eirot		Votes at	
Formal Ballot-Papers 1222	Informal Ballot-Papers 80	Quota 408	First Preference Votes	Elected or Excluded	Conclusion of Election	Count No
TILSNER, Margaret Rose RUSSELL, Eric MULVIHILL, Tom			732 337 153	Elected 1 Elected 2	Quota Quota 272	1 2
Tod Ward Formal Ballot-Papers	Informal Ballot-Papers	Quota	First Preference	Elected or	Votes at Conclusion of	Count
1077 HEATH, Christine BASCOMBE, Mick	51	360	Votes 309 502	Excluded Elected 2 Elected 1	Election Quota Quota	No 2 1
HOLLANDS, Garry Bishop Ward			266	Lieoted 1	345 Votes at	,
Formal Ballot-Papers 1142	Informal Ballot-Papers 34	Quota 381	First Preference Votes	Elected or Excluded	Conclusion of Election	Count No
HOCKADAY, Mary REYNOLDS, Allan DRY, Stephen L DAVIS, Faye			179 469 278 216	Excluded Elected 1 Elected 2	203 Quota Quota 301	3 1 3
District Council of Rob	e					
Town Ward Formal Ballot-Papers 783	Informal Ballot-Papers 8	Quota 157	First Preference Votes	Elected or Excluded	Votes at Conclusion of Election	Count No
INGHAM, Janet STANHOPE, David WILKIN, Peter SENIOR, Dr. David LAYZELL, Paul			141 122 245 201 74	Elected 3 Elected 4 Elected 1 Elected 2	Quota Quota Quota Quota 125	2 3 1 1
City of Salisbury Central Ward			- .		Votes at	
Formal Ballot-Papers 3454	Informal Ballot-Papers 218	<i>Quota</i> 1152	First Preference Votes	Elected or Excluded	Conclusion of Election	Count No
LePOIDEVIN, Leslie V. CARTER, David PINNEGAR, Matt			764 622 456	Elected 2 Excluded	1001 990 602	10 6
GILL, Betty DOCKERTY, Michael WAUER, Harry F.C.			1074 135 403	Elected 1 Excluded Excluded	Quota 135 423	3 2 3
East Ward Formal Ballot-Papers	Informal Ballot-Papers	Quota	First Preference	Elected or	Votes at Conclusion of	Count
3389 WELSH, George	233	1130	Votes 532	Excluded Excluded	Election 620	No 3
PILKINGTON, Damien BURGESS, Steve CARUSO, Joe			797 654 1406	Elected 2 Elected 1	1125 959 Quota	4 1
Hills Ward Formal	Informal		First		Votes at Conclusion	
Ballot-Papers 3380 REARDON. Shiralee	Ballot-Papers 195	Quota 1127	Preference Votes 1337	Elected or Excluded Elected 1	of Election Quota	Count No 1
IRVING, Ann NETTLETON, Daryl			1330 713	Elected 1 Elected 2	Quota Quota 713	1
Para Ward Formal Ballot-Papers	Informal Ballot-Papers	Quota	First Preference	Elected or	Votes at Conclusion of	Count
3540	313	1181	Votes 705	Excluded Elected 2	Election Quota	No 3
EDWARDS, Patricia Ann			703	Elected 2	Quota	3

Local Government Elections - Ma	y 2000 - Report					
North Ward					Votes at	
Formal	Informal		First		Conclusion	
Ballot-Papers	Ballot-Papers	Quota	Preference	Elected or	of	Count
2690	229	897	Votes	Excluded	Election	No
COLLINS, Peter			437 467	Excluded	489 770	3
CURTIS, Stephen CARUSO, Linda			603	Elected 2	Quota	3
KIRKHOPE, Lynne Yvon	ne		1183	Elected 1	Quota	1
Levels Ward					Votes at	
Formal	Informal		First		Conclusion	
Ballot-Papers 3672	Ballot-Papers 231	Quota 1225	Preference Votes	Elected or Excluded	of Election	Count No
	231	1223				
ATKINSON, Reg GOODALL, Brian			1284 2096	Elected 2 Elected 1	Quota Quota	1 1
VOLBRECHT, Robert Jo	hn		292	Licolog i	292	•
O a settle a mar Martina a Disatesi	:					
Southern Mallee Distr	ict Council					
Bews Ward			 .		Votes at	
Formal Ballot-Papers	Informal Ballot-Papers	Quota	First Preference	Elected or	Conclusion of	Count
391	8	98	Votes	Excluded	Election	No
WALKER, Alf			34		39	
RAMKE, John			202	Elected 1	Quota	1
MAYNARD, Leslie John			49	Elected 3	Quota	2
KELLY, Glen			106	Elected 2	Quota	1
District Council of Str	eaky Bay					
Flinders Ward	, ,				Votes at	
Formal	Informal		First		Conclusion	
Ballot-Papers	Ballot-Papers	Quota	Preference	Elected or	of	Count
539	4	108	Votes	Excluded	Election	No
WHARFF, John			207	Elected 1	Quota	1
BRACE, John SCHREIBER, Greg			54 108	Elected 3 Elected 2	Quota Quota	2 1
LANGE, Jim			44	Liected 2	63	
KENT, lan			42	Excluded	51	3
EDMUNDS, Damon			84	Elected 4	Quota	3
Eyre Ward					Votes at	
Formal	Informal	Overte	First	Floored on	Conclusion	Caumi
Ballot-Papers 553	Ballot-Papers 6	Quota 111	Preference Votes	Elected or Excluded	of Election	Count No
McCORMACK, Aidan	·		102	Elected 2	Quota	2
BAKER, Lisa			59	2100104 2	94	-
FULLER, Ross			97	Elected 3	Quota	2
GERSCHWITZ, Fred			69	Elected 4	Quota	6
WOOLFORD, Pamela GUNN, Ian			37 189	Excluded Elected 1	48 Quota	5 1
•			103	Liected 1	Quota	
Distict Council of Tati	ara					
West Ward					Votes at	
Formal	Informal		First	- 1	Conclusion	
Ballot-Papers 1071	Ballot-Papers 9	Quota 268	Preference Votes	Elected or Excluded	of Election	Count No
	J	200	68	Lxciaded	195	140
KLEMICH, Helena MALTHOUSE, Margaret			115	Elected 3	Quota	5
BAILEY, Don			67	Excluded	150	4
STANBURY, Richard (Cl	nard)		657	Elected 1	Quota	1
WALLADGE, Keith			164	Elected 2	Quota	2
City of Tea Tree Gully						
Pedare Ward					Votes at	
Formal	Informal		First		Conclusion	
Ballot-Papers	Ballot-Papers	Quota	Preference	Elected or	of	Count
3190	115	1064	Votes	Excluded	Election	No
LANGER, Josef			754	Elected 2	976	8
YOUNG, Michael			1138	Elected 1	Quota	1
WILKINSON, Christine MILTON, Tom			314 338	Excluded Excluded	332 405	3 5
WINTER, Barry J.			646	EXCIUDED	405 949	5
, = ,			- · -			

Hillcott Ward			_		Votes at	
Formal Ballot-Papers	Informal Ballot-Papers	Quota	First Preference	Elected or	Conclusion of	Count
3622 HATCHARD, Micah S.	104	1208	Votes 100	Excluded	Election 106	No
BURGE, Geoff OSTERSTOCK, Mark			517 1544	Elected 1	564 Quota	1
BARBARO, Paul A. HUDSON, Vicki			333 985	Elected 2	370 Quota	2
SANKEY, Brian Steventon Ward			143		161 Votes at	
Formal Ballot-Papers	Informal Ballot-Papers	Quota	First Preference	Elected or	Conclusion of	Count
3982	143	1328	Votes	Excluded	Election	No
LOADER, Matthew SIEMERS, Sioux			1446 732	Elected 2	Quota 732	1
LEES, Brian Drumminor Ward			1804	Elected 1	Quota Votes at	1
Formal Ballot-Papers	Informal	Quota	First Preference	Elected or	Conclusion of	Count
3900	Ballot-Papers 161	1301	Votes	Excluded	Election	No
RUSSELL, Ruth GALLASCH, Gordon JOHNSON, Trevor			1295 1493 1112	Elected 2 Elected 1	Quota Quota 1248	2 1
Water Gully Ward			<u></u> .		Votes at	
Formal Ballot-Papers 4148	Informal Ballot-Papers 208	<i>Quota</i> 1383	First Preference Votes	Elected or Excluded	Conclusion of Election	Count No
ROMANO, Maddalena	200	1303	1035		1335	
NASSIG, Marino LEUE, Peter Kym			978 2135	Elected 2 Elected 1	Quota Quota	2 1
Corporation of the City Unley Ward	y of Unley				Votes at	
Formal	Informal		First		Conclusion	
Ballot-Papers 1751	Ballot-Papers 68	Quota 584	Preference Votes	Elected or Excluded	of Election	Count No
TYLER, Susan CONSTANTINE, Dale BOWEN, Mike			786 145 272	Elected 1	Quota 329 181	1
SALAMAN, Rufus Fullarton Ward			548	Elected 2	Quota Votes at	2
Formal	Informal		First		Conclusion	
<i>Ballot-Papers</i> 1666	Ballot-Papers 103	Quota 556	Preference Votes	Elected or Excluded	of Election	Count No
PETERS, A. Boyd Mc GOWAN, James			339 437	Elected 2	415 Quota	2
LAPIDGE, Anthony John Goodwood Ward			890	Elected 1	Quota	1
Formal	Informal		First		Votes at Conclusion	
<i>Ballot-Papers</i> 1798	Ballot-Papers 58	Quota 600	Preference Votes	Elected or Excluded	of Election	Count No
BROWN, Heather A.			587 429	Elected 1	Quota	2
TSIRBAS, Angelo SHIPP, Ron			95	Elected 2 Excluded	591 95	6 2
SCHNELL, Bob BRIDGE, Ken			418 269	Excluded	545 288	4
Goodwood South War	d				Votes at	
Formal Ballot-Papers	Informal Ballot-Papers	Quota	First Preference	Elected or	Conclusion of	Count
1955	78	652	Votes	Excluded	Election	No
BOISVERT, Jennie BIRCH, Les			532 738 685	Elected 1 Elected 2	532 Quota Quota	1 1
ZSCHORN, Darryl Unley Park Ward				Elected 2	Votes at	Į.
Formal Ballot-Papers	Informal Ballot-Papers	Quota	First Preference	Elected or	Conclusion of	Count
1997	45	666	Votes	Excluded	Election	No
THORNE, Richard WATSON, Bernard			1055 60	Elected 1 Excluded	Quota 103	1 3
BIRNIE, Robert Burns SMITH, Kym			375 244	Elected 2 Excluded	Quota 319	5 5
SANGSTER, Rob			263		469	-

Local Government Elections - Ma	iy 2000 - Report					
Wattle Range Council Kintore Ward					Votes at	
Formal Ballot-Papers 1085	Informal Ballot-Papers 47	Quota 362	First Preference Votes	Elected or Excluded	Conclusion of Election	Count No
KAIN, Rosemary CAMERON, Barbara OSBORNE, Michael Wa	yne		601 275 209	Elected 1 Elected 2	Quota Quota 278	1 2
Riddoch Ward					Votes at	
Formal Ballot-Papers 1154	Informal Ballot-Papers 29	Quota 385	First Preference Votes	Elected or Excluded	Conclusion of Election	Count No
YATES, James MURRAY, Bill COX, Simon			209 390 555	Elected 2 Elected 1	209 Quota Quota	1 1
Corcoran Ward			-		Votes at	
Formal Ballot-Papers 2441	Informal Ballot-Papers 37	Quota 407	First Preference Votes	Elected or Excluded	Conclusion of Election	Count No
TRAFFORD, John RAE, Anthony (Tony) CLARKE, John			666 201 458	Elected 1 Elected 3	Quota 339 Quota	1
OSIS, Zig GRITTON, Maurie BRAES, Mark			246 263 607	Elected 5 Elected 4 Elected 2	Quota Quota Quota	4 3 1
City of West Torrens						
Keswick Ward	Informal		First		Votes at	
Formal Ballot-Papers 2229	Informal Ballot-Papers 79	Quota 744	Preference Votes	Elected or Excluded	Conclusion of Election	Count No
GLAZBROOK, Mark BLACKWELL, Barry PILKINGTON, John FANTASIA, Amerigo (Cu RICHARDS, Ken	urley)		261 681 479 311 497	Excluded Elected 1 Elected 2 Excluded	261 Quota 646 368 630	2 2 6 4
Hilton Ward					Votes at	
Formal Ballot-Papers 2495	Informal Ballot-Papers 153	Quota 832	First Preference Votes	Elected or Excluded	Conclusion of Election	Count No
VLAHOS, George			759	Elected 2	Quota	3
MARTIN, Pauline Amie CROSSING, David CASSIDY, Tom			575 333 828	Excluded Elected 1	753 333 Quota	2
Plympton Ward			-		Votes at	
Formal Ballot-Papers 2644	Informal Ballot-Papers 152	Quota 882	First Preference Votes	Elected or Excluded	Conclusion of Election	Count No
MANGOS, Arthur C. OWEN, Trevor Neil WOLTYNSKI, Edmund			1004 833 807	Elected 1 Elected 2	Quota Quota 863	1 2
Lockleys Ward Formal	Informal		First		Votes at Conclusion	
Ballot-Papers 2669	Ballot-Papers 101	Quota 890	Preference Votes	Elected or Excluded	of Election	Count No
O'RIELLEY, Annette MATTHEWS, David McKAY, Kym			882 856 495	Elected 1 Elected 2	Quota Quota 625	2
ANTONIOU, Dimitrios (J Airport Ward	,		436	Excluded	436 Votes at	2
Formal Ballot-Papers 2637	Informal Ballot-Papers 90	Quota 880	First Preference Votes	Elected or Excluded	Conclusion of Election	Count No
PALMER, Garth Robert HAESE, Rosalie KAEDING, Kevin CROWE, Greg			1071 810 513 243	Elected 1 Elected 2	Quota Quota 535 276	1 2

Morphett Ward Formal Ballot-Papers	Informal Ballot-Papers	Quota	First Preference	Elected or	Votes at Conclusion of	Count
2533	104	845	Votes	Excluded	Election	No
DEMETRIOU, George BOYCE, Harry William FRANCES, Ian COSTANZO, Emilio			824 690 314 705	Elected 1 Elected 2 Excluded	Quota Quota 314 821	2 3 2
Thebarton Ward Formal Ballot-Papers 2975	Informal Ballot-Papers 70	Quota 992	First Preference Votes	Elected or Excluded	Votes at Conclusion of Election	Count No
LIESCHKE, Andrew DANTALIS, Nicki LINDNER, John MITTIGA, Domenico CURNOW, Les FLABOURIS, Nick POLITO, Antonio			288 710 595 99 164 358 761	Excluded Elected 1 Excluded Excluded Excluded Elected 2	337 Quota 753 99 173 371 Quota	5 8 2 3 9
Corporation of the Cit	y of Whyalla				Votes at	
Formal Ballot-Papers 1983	Informal Ballot-Papers 36	Quota 662	First Preference Votes	Elected or Excluded	Conclusion of Election	Count No
HODGE, Merton STOVELL, Susan SCHAFFARZ, Doris			963 697 323	Elected 1 Elected 2	Quota Quota 323	1 1
South Ward Formal Ballot-Papers 2085	Informal Ballot-Papers 41	Quota 696	First Preference Votes	Elected or Excluded	Votes at Conclusion of Election	Count No
PICKERT, Geoff OATES, Jean PLEW, Sandra SPRINGBETT, Heather			723 738 324 300	Elected 2 Elected 1	Quota Quota 324 300	1
West Ward Formal	Informal		First		Votes at Conclusion	
Ballot-Papers 1698	Ballot-Papers 38	Quota 567	Preference Votes	Elected or Excluded	of Election	Count No
VELTHUIZEN, Jack WATERS, Jo-Anne LAWRENCE, Graham SANTUCCI, Rick MERRITT, Bob			479 372 173 384 290	Elected 1 Elected 2 Excluded Excluded	Quota 548 173 520 322	3 5 2 3
District Council of Yar	nkalilla					
Yankalilla/Inman Valle					Votes at	
Formal Ballot-Papers 519	Informal Ballot-Papers 9	Quota 174	First Preference Votes	Elected or Excluded	Conclusion of Election	Count No
RICHTER, Marion TAGGART, Rodger			221 105 193	Elected 1 Elected 2	Quota 105 Quota	1 1
HUNT, Wendy Carrickalinga Ward			193	Elected 2	Votes at	ı
Formal Ballot-Papers 581	Informal Ballot-Papers 8	Quota 194	First Preference Votes	Elected or Excluded	Conclusion of Election	Count No
SCHLEIN, Malcolm STEINWEDEL, Trevor JOHNSTON, Lillian			134 191 166	Elected 2 Elected 1	Quota Quota 188	3 2
HANCOCK, Margaret Normanville Ward			90	Excluded	90 Votes at	2
Formal Ballot-Papers	Informal Ballot-Papers 8	Quota 169	First Preference Votes	Elected or Excluded	Conclusion of Election	Count No
505 BYERS, Vanessa	O	109	157	Elected 2	Quota	NO 2
NICHOLSON, Jack MARTIN, Jim CARLI, Dominic			62 241 45	Elected 1	86 Quota 54	1